

HD2903T... HD29V3T... HD2937T... HD29V37T...



HD 2903T..., HD 29V3T..., HD 2937T..., HD 29V37T... HD 29371T..., HD 29V371T... TEMPERATURE, RELATIVE HUMIDITY AND AIR SPEED TRANSMITTERS

The family of transmitters series HD29 ... are employed in the control of air speed in the air conditioning and ventilation (HVAC / BEMS) in the pharmaceutical, museum, clean rooms, ventilation ducts, industrial sectors and households, crowded places, cafeterias, auditoriums, gymnasiums or on farms with large numbers of animals. The sensors in combination with an accurate electronics guarantee precise and reliable measurements in the time.

The sensor for the air speed is thin film, the probe sheath is AlSl304, the filter relative humidity of 20μ wire mesh, materials that allow the use in hostile areas. There are two possible installations: in the TO version, the horizontal probe is joined to the electronics enclosure while in the TC version the probe is con-



In the TO version, the duct probe is fixed to the electronics enclosure and it is available in three different lengths. To fix the probe to the duct, you can use, for example, the HD9008.31.12 flange, a 3/8" universal biconical connection or a PG16.12 metal cable gland (Ø10...14mm).

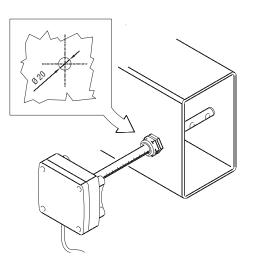
In the TC version, the probe together with the sensors is equipped with a cable which can be 2, 5 or 10 meters long. The probes are available in three different lengths.

Common technical specification	Notes		
Air speed Measuring range	0.051m/s 0.12m/s 0.2010m/s 0.2020m/s	The measuring range can be selected by dip-switch.	
Air speed Accuracy range 01m/s range 02m/s range 010m/s range 020m/s	$\begin{array}{l} \pm (0.1 \text{m/s}{+}3\% \text{ of measurement}) \\ \pm (0.15 \text{m/s}{+}3\% \text{ of measurement}) \\ \pm (0.5 \text{m/s}{+}3\% \text{ of measurement}) \\ \pm (0.7 \text{m/s}{+}3\% \text{ of measurement}) \end{array}$	at 50%RH and 1013hPa	
Temperature Measuring range	-10+60°C	HD2937, HD29V37, HD29371 and HD29V371 models	
Temperature Accuracy	±0.3°C		
Relative Humidity Measuring range	0100%RH	HD29371 and HD29V371 models	
Relative Humidity Accuracy	$\begin{array}{c} \pm 1,5\% \text{RH} \ (10\ldots90\% \text{RH}) \\ \pm 2,0\% \text{RH} \ (\text{in the remaining} \\ \text{range) for T=} 15\ldots35^\circ\text{C} \\ \hline \\ \pm (1,5+1.5\% \ \text{of the} \\ \text{displayed value}) \ \% \text{RH} \ \text{in the remaining temperature range} \end{array}$		
Relative Humidity Output Range	0100%RH		
Output (according to the models)	420mA 010Vdc	${f R}_L^{} < 500 \Omega$ ${f R}_L^{} > 10 k \Omega$	
Power supply	1640Vdc or 1224Vac±10%		
Response time (selected by jumper)	0.2s 2.0s	Fast Slow	
Operating temperature electronics probe	0+60°C -10+80°C		
Compensation temperature	0+80°C		
Storage temperature	-10+70°C		
Electronics protection class	IP67		
Sensor working conditions	Clean air, RH<80%		
Case dimensions	80x84x44	Without probe	

Model description

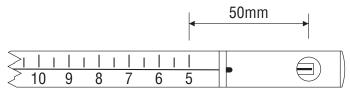
Model	Output		Measured parameters		
	420mA	010Vdc	Air speed	Temperature	Relative Humidity
HD2903T	✓		✓		
HD29V3T		√	✓		
HD2937T	✓		√	✓	
HD29V37T		√	√	√	
HD29371T	√		√	√	√
HD29V371T		√	✓	✓	✓



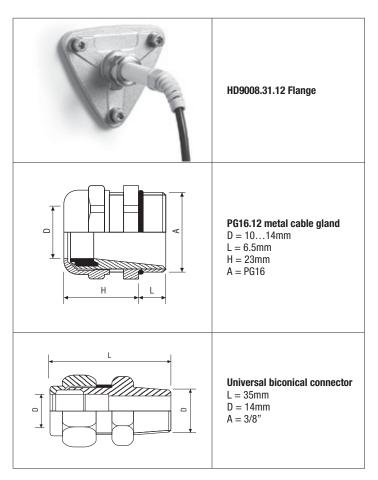


Installation notes

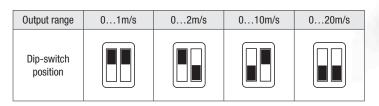
• The window of the sensor (or of the sensors) must be oriented in the direction of flow. To facilitate the proper positioning of the probe, eg. inside of a pipe, a graduated scale, engraved along the stem, indicates the depth of introduction of the window speed sensor in the channel. To properly orient the sensor to the flow, once introduced into the channel, the air speed window and line on the base of the scale are on the same axis.



 To fix the probe inside a ventilation duct, a pipe, etc. you can use, for example, HD9008.31.12 flange, a PG16.12 metal cable gland (Ø10...14mm) or a 3/8" universal biconical connection.

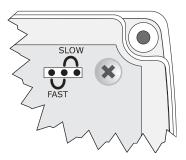


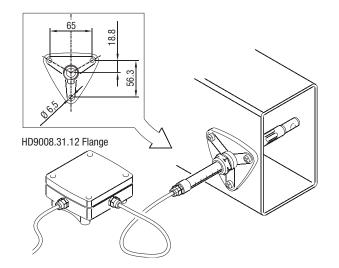
- The transmitters are factory calibrated and no further adjustments are required.
- To select the air speed **output range** by using the dual dip-switch on the board, please see the chart below:



• Dip-switch should always be at the end of its final limit in both directions.


• The jumper on the board selects an integrated response time in 0.2s in the FAST position and in 2s in the SLOW position. Please set the integration time at SLOW in case of turbulence, otherwise please select the FAST position.







AS-25



HD2903T... and HD29V3T... ORDERING CODES

- HD2903T...: Active transmitter for measuring air speed in ducts, 4...20mA output. AISI 304 steel probe, diameter 12mm, compact unit HD2903T0... version with probe joined to the electronics enclosure, HD2903TC... version with probe connected to the electronics through a cable. Air speed range 0.05...1m/s -0.1...2m/s - 0.20...10m/s - 0.20...20m/s selected by jumper. Power supply 16...40Vdc or 12...24Vac. Air probe operating temperature -10...+80°C.
- HD29V3T...: Active transmitter for measuring air speed in ducts, 0...10Vdc output. AlSI 304 steel probe, diameter 12mm, compact unit HD29V3T0... version with probe joined to the electronics enclosure, HD29V3TC... version with probe connected to the electronics through a cable. Air speed range 0.05...1m/s - 0.1...2m/s - 0.20...10m/s - 0.20...20m/s selected by jumper. Power supply 16...40Vdc or 12...24Vac. Air probe operating temperature -10...+80°C.

H D 2 9 3 T	
	Cable length (TC models only)
	2 = 2m
	5 = 5m
	10 = 10m
	Probe length
	T01 = 150mm
	T02 = 250mm
	T03 = 350mm
	TC1 = 145mm
	TC2 = 245mm
	TC3 = 345mm
	3 = Air speed
	0 = 420mA analogue output
	V = 010Vdc analogue output

HD2937T... and HD29V37T... ORDERING CODES

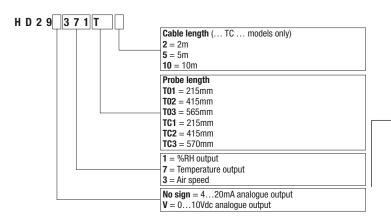
н

- HD2937T...: Active transmitter for measuring air speed and temperature in ducts, 4...20mA outputs. AISI 304 steel probe, diameter 12mm, compact unit HD2937T0...version with probe joined to the electronics enclosure, HD2937TC...version with probe connected to the electronics through a cable. Air speed range 0.05...1m/s 0.1...2m/s 0.20...10m/s 0.20...20m/s selected by jumper, fixed temperature range -10...+60°C. Power supply 16...40Vdc or 12...24Vac. Air probe operating temperature -10...+80°C.
- HD29V37T...: Active transmitter for measuring air speed and temperature in ducts, 0...10Vdc outputs. AISI 304 steel probe, diameter 12mm, compact unit HD29V37T0...version with probe joined to the electronics enclosure, HD29V37TC... version with probe connected to the electronics through a cable. Air speed range 0.05...1m/s 0.1...2m/s 0.20...10m/s 0.20...20m/s selected by jumper, fixed temperature range -10...+60°C. Power supply 16...40Vdc or 12...24Vac. Air probe operating temperature -10...+80°C.

D 2 9 3 7 T	
	Cable length (TC models only)
	2 = 2m
	5 = 5m
	10 = 10m
	Probe length
	T01 = 180mm
	T02 = 275mm
	T03 = 375mm
	TC1 = 175mm
	TC2 = 275mm
	TC3 = 375mm
	7 = Temperature output
	$3 = \operatorname{Air} \operatorname{speed}$
	No sign = 420mA analogue output
	$\mathbf{V} = 010$ Vdc analogue output

HD29371T... and HD29V371T... ORDERING CODES

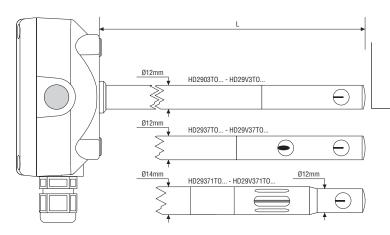
- HD29371T...: Active transmitter for measuring air speed, temperature and relative humidity in ducts, 4...20mA outputs. AISI 304 steel probe, diameter 14mm, compact unit HD29371TO version... with probe joined to the electronics enclosure, HD29371TC... version with probe connected to the electronics through a cable. Air speed range 0.05...1m/s 0.1...2m/s 0.20...10m/s 0.20...20m/s selected by jumper, fixed temperature range -10...+60°C, relative humidity range 0...100%RH. Power supply 16...40Vdc or 12...24Vac. Air probe operating temperature -10...+80°C.
- **HD29V371T...:** Active transmitter for measuring air speed, temperature and relative humidity in ducts, 0...10Vdc outputs. AISI 304 steel probe, diameter 14mm, compact unit HD29V371T0...version with probe joined to the electronics enclosure, HD29V371TC... version with probe connected to the electronics through a cable. Air speed range 0.05...1m/s 0.1...2m/s 0.20...10m/s 0.20...20m/s selected by jumper, fixed temperature range -10...+60°C, relative humidity range 0...100%RH. Power supply 16...40Vdc or 12...24Vac. Air probe operating temperature -10...+80°C.



Air speed







TC series

