

HD2717T... SERIES



HD2717T...SERIES TRANSMITTER, INDICATOR, ON/OFF REGULATOR, TEMPERATURE AND HUMIDITY DATA LOGGER WITH INTERCHANGEABLE PROBE

The instruments of the HD2717T... series are transmitters, indicators, and ON/ OFF regulators with data logging functions; they measure temperature and humidity.

The main feature of these instruments is their **interchangeable probe**. The probe can be replaced by the user without process interruption. Thus, the probe can be calibrated or repaired at a later time.

The instrument is available in different versions: with horizontal probe (S.TO), vertical probe (S.TV) or with remote probe (S.TC), having the probe connected to the electronics by means of a cable of various lengths. The S.TO and S.TV probes are made of stainless steel AlSl304, the S.TC probes can be of stainless steel AlSl304 or Technopolymer PBT (plastic material).

For the measurement of temperature and humidity/dew point in pipes (in particular for compressed air systems) to the HD2717T you can connect the probes S.TC2.480.2 and S.481.2.



Horizontal Probe S.T02



The probes are factory calibrated and ready to use, they are provided with a SICRAM2 module which stores the calibration data of the probes, allowing their interchangeability.

The instruments measure:

- Temperature in Celsius or Fahrenheit scales
- Relative humidity and calculate:
- · Absolute humidity
- · Mixing Ratio
- Dew point
- Wet bulb temperature

All models have both current and voltage outputs.

Some models are fitted with two control relays and one alarm relay, configurable by the user.

All models are fitted with a multistandard RS232/RS485 serial port and an auxiliary RS232C standard serial output. The RS485 serial output allows the management of more than one device in a network.

The models HD2717T... can be with or without LCD. The display shows on the first line the relative humidity or a derived parameter and on the second line the temperature in degrees Celsius or Fahrenheit.

The data logger function allows to store the measures with a selectable storage interval

The instrument setup remains permanently stored, while the real time clock is protected by an apposite Lithium battery against temporary mains voltage interruptions.

The power supply can be chosen, at the time of placing the order, between 24Vac/dc or universal 90...240Vac.

Instrument versions and available probes

Display	
HD2717Tx.0x	Absent
HD2717Tx.Dx	Custom LCD

Relay				
HD2717Tx.x0 Absent				
HD2717Tx.xR	2 control relays with change-over contact. 1 alarm relay with normally open contact.			

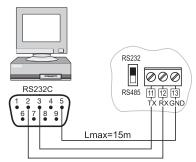
Type of probe					
HD2717T.xx	Instrument with vertical probe S.TV or				
HD2/1/1.XX	probe with cable S.TC.				
HD2717TO.xx	Instrument with horizontal probe S.TO.				

Probes complete with SICRAM2	Probes complete with SICRAM2 module for instruments HD2717T.xx		
S.TV Vertical probe L=130mm. AISI304.			
The material of the S.TCprobes can be chosen between stainless steel AISI3			
Techno	polymer PBT.		
S.TC1.2	Probe L=135mm with cable 2m. AISI304.		
S.TC1.2P	Probe L=135mm with cable 2m (PBT probe)		
S.TC1.5	Probe L=135mm with cable 5m. AlSI304.		
S.TC1.5P	Probe L=135mm with cable 5m (PBT probe)		
S.TC1.10 Probe L=135mm with cable 10m. AIS			
S.TC1.10P	Probe L=135mm with cable 10m (PBT probe)		
S.TC2.2	Probe L=335mm with cable 2m. AISI304.		
S.TC2.2P	Probe L=335mm with cable 2m (PBT probe)		
S.TC2.5	Probe L=335mm with cable 5m. AlSI304.		
S.TC2.5P	Probe L=335mm with cable 5m (PBT probe)		
S.TC2.10 Probe L=335mm with cable 10m AISI3			
S.TC2.10P	Probe L=335mm with cable 10m (PBT probe)		

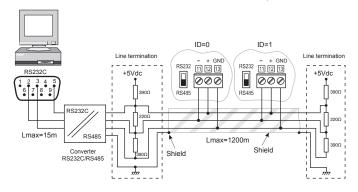
Probes with cable for the measurement of humidity and dew point in compressed air systems or pipes:

S.TC2.480.2	Length of the cable 2m.			
	Measuring range: -40+60 °C, -40+60 °C DP			
	14" italian standard quick coupling. Working pressure 0 - 16 bar.			
	Measuring chamber made of AISI304.			
S.481.2	Lenght of the cable 2m			
	Measuring range: -40+60 °C, -40+60 °C DP			
	Connection G ½"			
	Working pressure from -1 > 16 bar			

Probes complete with SICRAM2 module for instruments HD2717TO.xx. AISI			
S.TO1	horizontal probe L= 135mm		
S.TO2	horizontal probe L= 335mm		



PC: connection instrument with serial communication protocol RS232C.



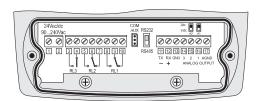
PC connection: instrument with the RS485 communication protocol for distances up to 1200 m using the RS232C/RS485 converter.

On both ends of the network, line termination have to be used. To polarize the line during periods of non transmission, resistors connected between the signal line and power line are used. If you need to connect over 32 instruments, insert a signal repeater between a group and the next one. At the beginning and at the end of each segment you should apply the line terminator. The data line should be kept separate from any power line in order to avoid interferences on the transmitted signal. The cable shield should be connected at both ends of the line. The cable should have the following characteristics:

- Impedance 120 Ohm
- Capacity <50pF/m
- Resistance <100 Ohm/km
- Section > 0.22mm², (AVG24)

The maximum cable length depends on the data transmission velocity and on the characteristics of the cable. Typically, the maximum length is 1200m. The data line should be kept separate from any power line in order to avoid interferences on the transmitted signal.

Terminal board



Technical specifications (@ 24Vac and 20 °C)					
Inputs					
	Sensor	Pt100 class 1/3 DIN			
Temperature	Working range of the sensor	-50 +200 °C (-58+392°F)			
	Relative humidity %RH	0 100%RH			
Llucaiditu	Working range of the sensor in temperature	-50 +150 °C (Special configurations up to 180 °C available on request)			
Humidity	Dew point TD	-50 +100 °C			
	Absolute humidity	0 600g/m ³			
	Mixing ratio	0 2000g/kg of dry air			
	Wet bulb temperature	-50 +100 °C			
	Temperature Pt100	±0.25°C			
Accuracy of the measured physical quantities	Relative humidity %RH	±1.5%RH (090%RH) ±2.0%RH (elsewhere) for T=1535°C ±(1.5+1.5% of the measured value)%RH in the remaining temperature range			

Accuracy of the calculated physical quantities	See tables in the following chapter	Accuracy of the Dew point @ T = 20 °C ± 2°C DP (-4020 °C DP) ± 1,5°C DP (-200 °C DP) ± 1°C DP (0+20 °C DP)
Response time		3min with grid protection (at 20 °C and 0.5m/s)

Same specifications reported above apply for S.TC2.480.2 and S.481.2 probes (for measuring humidity of the air in pipes), with the following exceptions:

S.TC2.480.2 / S.481.2					
Temperature	Measuring range	-40+60 °C			
	Measuring range	-40+60 °C DP			
Dew Point	Accuracy @ T = 20 °C	± 2 °C DP (-400 °C DP) ± 1 °C DP (0+20 °C DP)			
Environmental	Working Temperature	-40+80 °C			
Conditions	Working Pressure	016 bar (S.TC2.480.2) -116 bar (S.481.2)			

Outputs				
	Туре	RS232C and RS485 Multidrop		
Communications	Baud Rate	9600 baud 57600 baud non-permanent		
	Measured	Temperature, relative humidity		
Physical quantities	Calculated	Dew point, absolute humidity, mixing ratio, wet bulb temperature		
	Number	2		
	Output types	420 mA; 020 mA 010 Vdc; 210 Vdc		
	Load resistance	Current output: 500Ω max Voltage output: 100kΩ min		
	Resolution	16bit		
Analog outputs	Accuracy analog outputs	±0.05% f.s. @20 °C		
	In case of measuring error (exceeding of the operating limits, faulty or not connected probe,)	Idc = 22mA Vdc = 11V		
Dolay	Working relay	2 x 3A/250Vac Load resistance, 1 change-over contact		
Relay	Alarm relay	1 x 3A/250Vac Load resistance, 1 with normally open contact		

Instrument				
D	Versions	24Vdc / 24Vac 5060Hz, ±10%		
Power		90 240Vac, 5060Hz		
supply	Average consumption	3W		
	Storage capacity	9000 samples in max. 256 session:		
	Storage type	Circular memory		
		Temperature, relative humidity,		
		dew point, absolute humidity,		
Data logger	Stored parameters	mixing ratio, wet bulb		
		temperature, analog outputs 1		
		and 2, relay status 1, 2, 3.		
	Storage interval	1, 2, 5, 10, 20, 60 s		
	Storage interval	2 and 4 min		
Real time	Type	Real time with		
clock	1,950	Lithium buffer battery		
	Accuracy	±1min/month		
		DeltaLog12		
Software		for Windows operative systems,		
~		from Windows® 98		
Display LCD		Custom segment LCD		
Ambient	Operating temperature	-20+60 °C		
working	Relative humidity	090%RH - No condensate		
conditions of the	Static working pressure of the	12 bar max.		
electronics	sensors	12 Dar max.		
EIECTIOLIICZ	Storage temperature	-30+80 °C		
	Lenght x Width x Height	144x154x61		
Haveine	Weight	600g		
Housing	Material	ABS		
	Degree of protection	Electronics IP65		

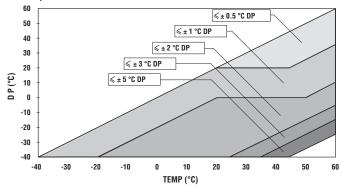
Accuracy of the calculated physical quantities

The accuracy of the calculated physical quantities depends on the accuracy of the relative humidity and temperature calibration.

Accuracy of the dew point measurement (DP) as a function of RH

Relative Humidity (%)							
		10	30	50	70	90	100
Φ	-20	0.92	0.49	0.30	0.22		
Ē	0	1.05	0.56	0.35	0.25	0.20	0.18
oera (°C)	20	1.18	0.75	0.45	0.34	0.27	0.23
Temperature (°C)	50	1.27	0.88	0.56	0.42	0.33	0.30
🖺	100	1.30	1.17	0.76	0.58	0.47	0.42

Accuracy of the Dew Point Td (°C) in S.TC2.480.2 and in S.481.2



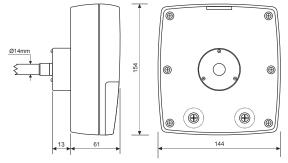
Accuracy of the absolute humidity (g/m³)

Relative Humidity (%)												
		10	30	50	70	90	100					
Temperature (°C)	-20	0.015	0.020	0.025	0.030							
	0	0.08	0.10	0.11	0.13	0.14	0.15					
	20	0.28	0.33	0.40	0.44	0.50	0.55					
	50	1.36	1.56	1.74	1.92	2.13	2.19					
	100	9.37	10.2	11.3	12.3	13.2	13.5					

Accuracy of the mixing ratio (g/kg)

Relative Humidity (%)											
		10	30	50	70	90	100				
Temperature (°C)	-20	0.014	0.017	0.020	0.024						
	0	0.06	0.08	0.09	0.10	0.12	0.13				
	20	0.24	0.29	0.34	0.39	0.44	0.45				
	50	1.28	1.54	1.85	2.20	2.53	2.66				
	100	12.5	23.2	46.2	136.0						

Dimensions

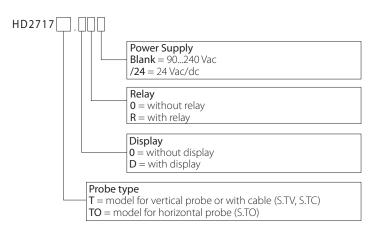


Version HD2717TO... for horizontal probes

ORDERING CODES

HD2717T...: Transmitter, indicator and ON/OFF regulator for temperature and humidity, with data logging functions. Fitted with 2 analogue current outputs (0÷20 mA and 4÷20 mA) or voltage outputs (0÷10 Vdc and 2÷10 Vdc). RS232/RS485 serial outputs for PC connection. It uses interchangeable SICRAM2 probes with microprocessor for the storage of the probe's calibration data. 24Vac/dc or universal 90...240Vac power supply. It includes DeltaLog12 software downloadable from Delta OHM website and instruction manual. RS27 cable is included only for transmitters without display.

Power supply, type of probe and accessories have to be specified when placing the order.



Interchangeable temperature and humidity probes with SICRAM 2 module, vertical version S.TV or with cable S.TC

S.TV: Vertical probe. Lenght of stem 130mm. Aisi 304.

Probes with cable:

S.TC1.2: Stem length 135 mm, cable length 2 m. AISI 304

S.TC1.2P: Stem length 135 mm, cable length 2 m. PBT technopolymer

S.TC1.5: Stem length 135 mm, cable length 5 m. AISI 304

S.TC1.5P: Stem length 135 mm, cable length 5 m. PBT technopolymer

S.TC1.10: Stem length 135 mm, cable length 10 m. AISI 304

S.TC1.10P: Stem length 135 mm, cable length 10 m. PBT technopolymer

S.TC2.2: Stem length 335 mm, cable length 2 m. AISI 304

S.TC2.2P: Stem length 335 mm, cable length 2 m. PBT technopolymer

S.TC2.5: Stem length 335 mm, cable length 5 m. AISI 304

S.TC2.5P: Stem length 335 mm, cable length 5 m. PBT technopolymer

S.TC2.10: Stem length 335 mm, cable length 10 m. AISI 304

S.TC2.10P: Stem length 335 mm, cable length 10 m. PBT technopolymer.

 $\mbox{S.TC2.480.2:}$ Probe for pipes. Cable length 2m. ¼" quick coupling Italian standard. AISI 304 measuring chamber.

S.481.2: Probe for pipes. G ½" threading. Cable 2 m. 15 μ sintered AISI 316 stainless steel filter.

S.TO horizontal interchangeable temperature and humidity probes with SICRAM 2 module

S.TO1: Horizontal probe for instrument HD2717TO.xx. Stem length 135 mm S.TO2: Horizontal probe for instrument HD2717TO.00. Stem length 335 mm

Accessories:

CP27: USB to COM AUX serial converter.

HD75: 75%RH saturated solution for checking the relative humidity sensor, complete with screw adaptor for probes Ø 14mm and Ø 26mm

HD33: 33%RH saturated solution for checking the relative humidity sensor, complete with screw adaptor for probes Ø 14mm and Ø 26mm.

HD11: 11%RH saturated solution for checking the relative humidity sensor, complete with screw adaptor for probes Ø 14mm and Ø 26mm.

HD9008.21.1: Flange with support, hole Ø 26mm for installation of S.TC probes in vertical position, distance from the wall 250mm. The adapter HD9008.26/14 from Ø 26mm to Ø 14mm is requested for S.TC series probes.

HD9008.21.2: Flange with support, hole Ø 26mm for installation of S.TC probes in vertical position, distance from the wall 125mm. The adapter HD9008.26/14 from Ø 26mm to Ø 14mm is requested for S.TC series probes.

HD9008.26/14: Adapter from Ø 26mm to Ø 14mm for supports HD9008.21.1 and HD9008.21.2 for S.TC series probes.

HD9008.31: Wall flange with cable gland to fix the probes \varnothing 14mm.

PG16: Cable gland made of AISI 304 PG16 for probes Ø 14mm.

Protection for humidity probes Ø 14, thread M12x1

P6: 10µm sintered stainless steel protection. Operating temperature: -40...180 °C.

P7: 20 μ m PTFE protection. Operating temperature: -40...150 °C.

P8: PBT and 10 μ m stainless steel grid protection. Operating temperature: -40...120 °C.