GEFRAN Nak FILLED MELT PRESSURE TRANSMITTERS KE_SIL2 TRANSMITTERS KE_SIL2 SERIES 4...20mA output

The KE Stions whe (1000°F) The K Se and cons (Sodium The thick vides to elec-trica The SIL2 use in th the proce it is an e

MAIN FEATURES

- Pressure ranges from: 0-17 to 0-1000 bar / 0-250 to 0-15000 psi
- Accuracy: < ±0.25% FS (H); < ±0.5% FS (M)
- Hydraulic transmission system for pressure signal guarantees stability at working temperature (NaK). Liquid conforming to RoHS Directive.
- SIL2 approvals for Functional Safety
- 1/2-20UNF, M18x1.5 standard threads; other types available on request
- · Autozero function on board / external option
- · Stem drift Autocompensation function (SP version)
- Inconel 718 diaphragm with GTP+ coating for temperatures up to 538°C (1000°F)
- 15-5 PH diaphragm with GTP+ coating for temperatures up to 400°C (750°F)
- Hastelloy C276 diaphragm for temperatures up to 300°C (570°F)
- 17-7 PH corrugated diaphragm with GTP+ coating for ranges below 100bar-1500psi up to 400°C (750°F)
- Stem material: 17-4 PH

GTP+ (advanced protection)

Coating with high resistance against corrosion, abrasion and high temperature

AUTOZERO FUNCTION

All signal variations in the absence of pressure can be eliminated by using the Autozero function.

This function is activated by closing a magnetic contact located on the transmitter housing.

The procedure is permitted only with pressure at zero.

AUTO-COMPENSATED INFLUENCE OF MELT TEMPERATURE

Thanks to internal self-compensation, the KSP series transmitter cancels the effect of pressure signal variation caused by variation of Melt temperature.

This reduces at the minimum the read error caused by heating of the filling fluid (typical of all sensors built with "filled" technology).

The drift values declared in the version with Autocompensation are valid for media temperatures up to 500°C.

The KE Series are for use in high temperature applications where the process temperatures may reach 538°C (1000°F) such as high temperature engineered polymers. The K Series utilizes standard melt pressure principles and construction, but uses a near incompressible NAK (Sodium Potassium) for pressure transmission. The thick film extensimetric technology of KE series provides to transform the physical quantity "pressure" into an elec-trical signal, in this case 4 to 20 mA. The SIL2 certified version makes the product suitable for use in the Functional Safety applications, particularly in

use in the Functional Safety applications, particularly in the process plants for the production of polymers, where it is an essential requirement.

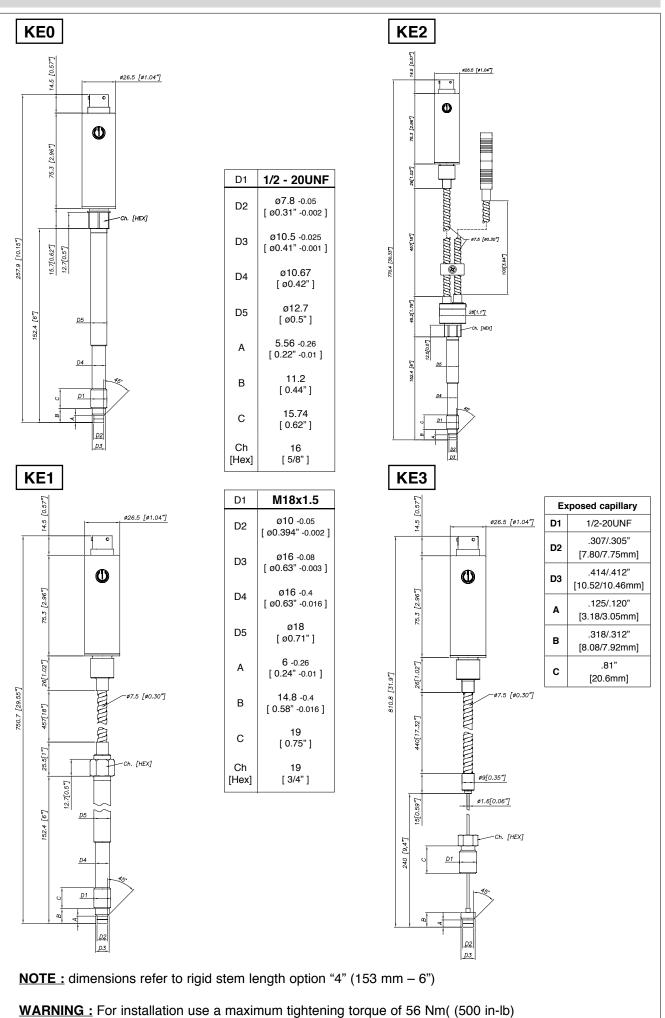
TECHNICAL SPECIFICATIONS

| Accuracy (1) | H <±0.25%FS (1001000 bar) M <±0.5%FS (171000 bar) | | |
|--|---|--|--|
| Resolution | | | |
| Measurement range | 017 a 01000bar 0250 a 015000psi | | |
| Maximum overpressure (without degrading performances) | 2 x FS 1.5 x FS over 700bar/10000psi | | |
| Measurement principle | Extensimetric thick film | | |
| Power supply | 1030Vdc | | |
| Maximum current absorption | 32mA | | |
| Insulation resistance (at 50Vdc) | >1000 MOhm | | |
| Output signal Full Scale FS | 20mA | | |
| Zero balance (tolerance ± 0.25% FS) | 4mA | | |
| Zero signals adjustment (tolerance ± 0.25% FS) | "Autozero" function | | |
| Span adjustment within ± 5% FS | See Melt Manual | | |
| Maximum allowed load | See chart | | |
| Electronic response time (1090% FS) | ~ 1ms | | |
| Output noise (RMS 10-400Hz) | < 0.025% FS | | |
| Calibration signal | 80% FS | | |
| Output short circuit and reverse pola- rity protection | YES | | |
| Compensated temperature range | 0+85°C | | |
| Operating temperature range | -30+105°C | | |
| Storage temperature range | -40+125°C | | |
| Thermal drift in compesated range: Zero / Calibration / Sensibility | < 0.02% FS/°C | | |
| Diaphragm maximum temperature | 538°C 1000°F | | |
| Zero drift (zero) | < 3,5bar/100°C / < 28 psi/100°F | | |
| Zero drift temperature for Autocompensated version (SP) within the temperature range 20°C-500°C inclusive the drift temperature of the housing | < 0.005 bar/°C 100 ≤ p < 500 bar 0.0022 %FS/°C p ≥ 500 bar | | |
| Thermocouple (model KE2) | STD : tipo "J" (isolated junction) | | |
| Protection degree (with 6-pole female connector CON300) | IP66 | | |
| SIL2 certification | IEC/EN 62061 IEC 61508 | | |

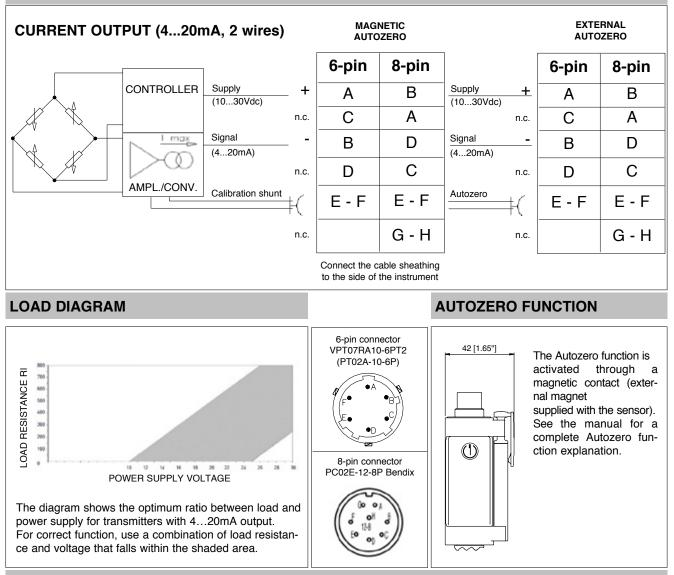
FS = Full Scale Output

(1) BFSL method (Best Fit Straight Line): includes combined effects of Non-Linearity, Hysteresis and Repeatability (according to IEC 62828-2).

MECHANICAL DIMENSIONS



ELECTRICAL CONNECTIONS



ACCESSORIES

| CON300 | | | | colore |
|------------|--|---|--|--|
| CON307 | | | | Wire |
| | | | | White |
| C08WLS | A | neu | A | winte |
| C15WLS | В | Black | В | Red |
| C25WLS | C | White | С | Green |
| C30WLS | | Winto | | Groon |
| E08WLS | D | Green | D | Black |
| E15WLS | E | Blue | E | Blue |
| E25WLS | _ | - | | <u> </u> |
| E30WLS | F | Orange | F | Orange |
| on request | | | G | n.c. |
| | | | | |
| SF18 | | | н | n.c. |
| SC12 | | | | |
| SC18 | | | | |
| KF12 | | | | |
| KF18 | | | | |
| CT12 | | | | |
| CT18 | | | | |
| PKIT309 | | | | |
| PKIT312 | | | | |
| TTER 601 | | | | |
| | C08WLS C15WLS C25WLS C30WLS E08WLS E15WLS E25WLS E30WLS on request SF18 SC12 SC18 KF12 KF18 CT12 CT18 PKIT309 PKIT312 | CON300 6 w CON307 Conn. A C08WLS B C15WLS C C30WLS C C30WLS D E15WLS E E25WLS E E30WLS F on request SF18 SC12 SC18 KF12 KF18 CT12 CT18 PKIT309 PKIT312 | CON307 CON307 CON307 Conn. Wire A Red Black C25WLS C25WLS C30WLS E08WLS E08WLS E25WLS E30WLS F Orange on request SF18 SC12 SC18 KF12 KF18 CT12 CT18 PKIT309 PKIT312 | CON300 CON3076 wires Cavo E Conn.C08WLS C15WLSARedC15WLSBBlackC25WLSCWhiteC30WLSDGreenE08WLSEBlueE15WLSEBlueE30WLSFOrangeon requestGSF18KF12KF18CT12CT12CT18PKIT309PKIT312 |

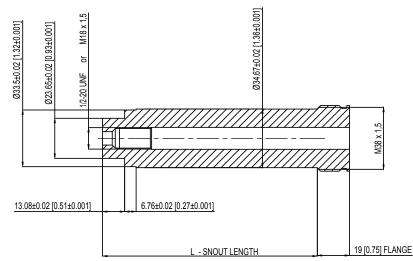
PROCESS FLANGE ADAPTER

The process flange adapter is a sensor accessory that allows for the installation of 1/2-20 UNF or M18x1.5 melt pressure sensor in a button seal style process mounting port. The adapter is made with an adapter body with different snout lengths plus an adpter flange available in different sizes (see tables and drawing below). Each combination of snout and flange is available according to the ordering information with a specific ordering code.

SPECIFICATIONS

- Pressure range: according to the selected sensor (up to 1000 bar/15000 psi max)
- Temperature range: according to the selected sensor
- Material of construction: 17-4PH Stainless steel

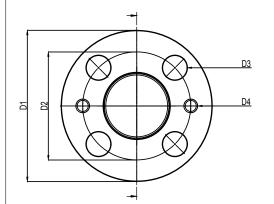
ADAPTER BODY

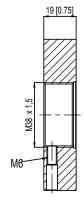


| 1/2-20 UNF | L -SNOUT LENGTH | |
|------------|-----------------|--|
| STE1020 | 127 [5] | |
| STE1021 | 51,6 [2,031] | |

| M18 X 1,5 | L - SNOUT LENGTH | |
|-----------|------------------|--|
| STE1022 | 127 [5] | |
| STE1023 | 51,6 [2,031] | |

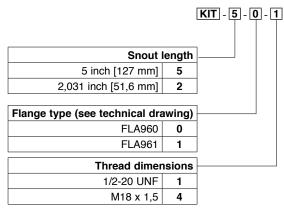
ADAPTER FLANGE





| | FLA960 | FLA961 |
|----|-------------|-------------|
| D1 | 82,6 [3,25] | 88,9 [3,50] |
| D2 | 54 [2,14] | 63,5 [2,50] |
| D3 | 13,2 [0,52] | 14,3 [0,56] |
| D4 | 5/16-18 UNC | 5/16-18 UNC |

ORDER CODE



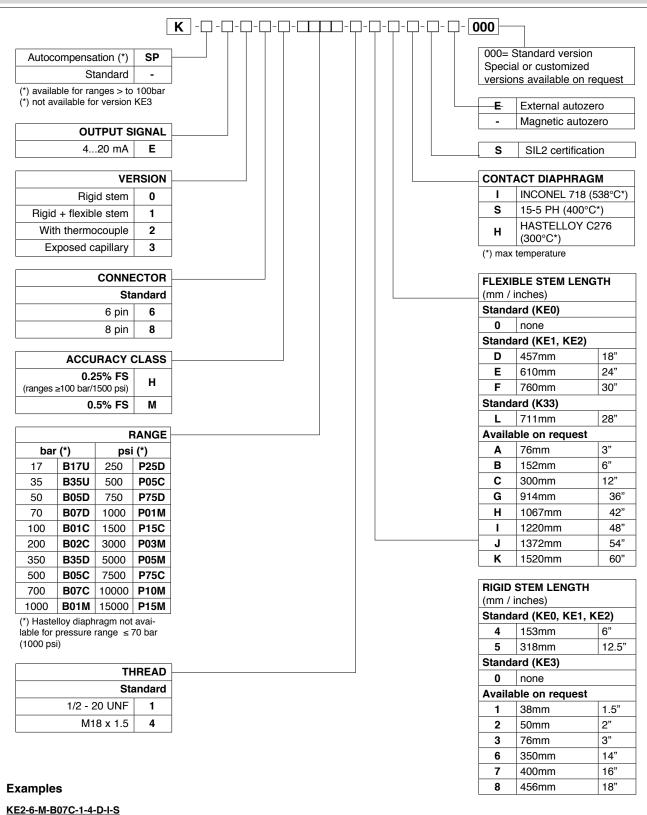
| ADAPTER GASKESTS | | | | |
|------------------|--|-------------------|-----------|--|
| Material | Dimensions | Max Pressure | Ord. Code | |
| Aluminium | 30.2 mm [1.19"] OD 24.1 mm [.950"] ID | 200 bar/3000 psi | RON360 | |
| AISI 303 SS | 30.2 mm [1.19"] OD 24.1 mm [.950"] ID | 700 bar/10000 psi | RON361 | |

Example:

KIT501

Process adapter with 5" snout length, 82.6 mm size flange, suitable for 1/2-20 UNF melt sensor

ORDER CODE



Melt pressure transducer with type "J" thermocouple,4...20mA output, 6-pin connector, 1/2-20UNF thread, 00 bar pressure range, 0.5% accuracy class, 153 mm (6") rigid stem, 457mm (18") flexible stem, Inconel 718 diaphragm, SIL2 certification.

Sensors are manufactured in compliance with:

- EMC compatibility directive : 2014/30/EU

- RoHS directive: 2011/65/EU

- MACHINERY directive: 2006/42/EC

Electrical installation requirements and Conformity certificate are available on our web site: www.gefran.com

GEFRAN spa reserves the right to make any kind of design or functional modification at any moment without prior notice



GEFRAN spa via Sebina, 74 25050 PROVAGLIO D'ISEO (BS) - ITALIA tel. 0309888.1 - fax. 0309839063 Internet: http://www.gefran.com