## **GEFRAN**

## SMART HART MERCURY FILLED MELT PRESSURE TRANSMITTERS FOR APPLICATIONS IN POTENTIALLY EXPLOSIVE ATMOSPHERES HMX SERIES - CURRENT OUTPUT PL d & SIL2 VERSION

4...20mA Output



### **MAIN FEATURES**

- Pressure ranges from: 0-17 a 0-2000 bar/0-250 a 0-30000 psi
- · Extensimetric measurement principle
- Accuracy: < ±0.25% FS (H); < ±0.5% FS (M)
- · SIL2 and PL d approvals for Functional Safety
- · ATEX certification for potentially explosive atmospheres
- · Completely interchangeable with all existing products
- · Protection level: IP66 (6-pin connector)
- 1/2-20UNF, M18x1.5 standard threads; other types available on request
- · Standard diaphragm is 15-5 PH stainless steel with GTP+ coating
- 17-7 PH corrugated stainless steel diaphragm with GTP+ coating for ranges below 100 bar-1500 psi
- · Other diaphragm types available on request

**HMX0** The rigid rod configuration provides fast and easy installation.

HMX1 The flexible rod configuration is suitable for applications demanding greater thermal isolation and where installation would otherwise be difficult.

**HMX2** This configuration lets you measure process pressure and temperature at the same point with a single installation.

**HMX3** The configuration with exposed tip is ideal for applications in limited space.

**HMX4** Configuration with flange for specific applications.

### Main intrinsic safety characteristics

Transmitters are designed and produced in compliance with:

\_ ATEX Directive 2014/34/EU

\_ IECEx scheme

\_ EAC TR CU 012/2011 regulation (pending)

Type of Protection:

ATEX: group II, category 1G, 1D

GAS type of protection: Ex ia IIC T6, T5, T4 Ga (Ambient Temp.: -20°C...+60°C / +75°C / +85°C)

DUST type of protection: Ex ia IIIC T85°C, T100°C, T135°C Da IP65 (Ambient Temp.: -20°C...+60°C / +75°C / +85°C)

IECEx:

group II, category 1G

GAS type of protection: Ex ia IIC T6, T5, T4 Ga (Ambient Temp.: -20°C...+60°C / +75°C / +85°C)

\_EAC Ex:

group/category 0

GAS type of protection: Ex ia IIC T6, T5, T4 Ga (Ambient Temp.: -20°C...+60°C / +75°C / +85°C)

DUST type of protection: Ex ia IIIC T85°C, T100°C, T135°C Db IP65 (Ambient Temp.: -20°C...+60°C / +75°C / +85°C)

The HMX series of Gefran are pressure transmitters with HART communication protocol for using in high temperature environment with explosive atmosphere presence.

The main characteristic of this series is the capability to read temperature of the media up to 400°C.

The constructive principle is based on the hydraulic trasmission of the pressure.

The fluid-filled system assures the temperature stability. The physical measure is transformed in a electrical measure by means of straingauge technology.

The SIL2 and PL d approvals make the product suitable for use in the Functional Safety applications, particularly in the process plants for the production of polymers, where it is an essential requirement.

TECHNICAL SPECIFICATIONS		
Accuracy (1)	<b>H</b> <±0.25%FS (1002000 bar) <b>M</b> <±0.5%FS (172000 bar)	
Resolution	16 bit	
Measurement range	017 to 02000bar 0250 to 030000psi	
Rangeability	3:1	
Maximum overpressure (without degrading performances)	2 x FS 1.5 x FS above 1000bar/15000psi	
Measurement principle	Extensimetric thick film	
Power supply	1330Vdc	
Maximum current absorption	23mA	
Output signal Full Scale (FS)	20mA	
Zero balance (tollerance ± 0.25% FS)	4mA	
Calibration signal	80% FS	
Power supply polarity reverse protection	YES	
Compensated temperature range housing	0+85°C	
Operating temperature range housing	-30+85°C	
Storage temperature range housing	-40+125°C	
Thermal drift in compensated range: Zero / Calibration / Sensibility	< 0.02% FS/°C	
Diaphragm maximum temperature	400°C / 750°F	
Zero drift due to change in process temperature (zero)	< 0.02 bar/°C	
Standard material in contact with process medium	Diaphragm: • 15-5 PH with GTP+ coating • 17-7 PH corrugated diaphragm with GTP+ coating for ranges <100bar (1500psi) Stem: • 17-4 PH	
Thermocouple (model HMX2)	STD: type "J" (isolated junction)	
Protection degree (with 6-pole female connector CON300)	IP66	
SIL2 certification	IEC/EN 62061 - IEC 61508	
PL d certification	EN ISO 13849	
FS = Full scale output (1) BFSL method (Best Fit Straight Lin	ne): includes combined effects of	

 Maximum voltage
 30 V

 Maximum current
 100 mA

 Maximum power
 0,75 W

 Maximum inductance (\*)
 17 μH

 Maximum capacity (\*)
 10 nF

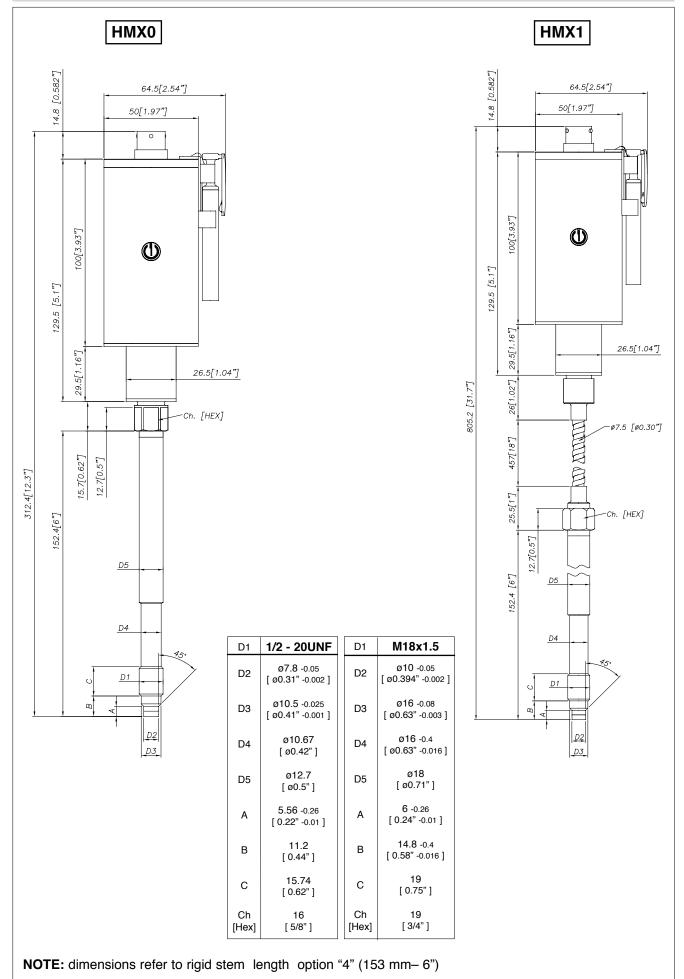
 (\*) includes inductance levels and capacity of a cable:

Non-Linearity, Hysteresis and Repeatability (according to IEC 62828-2)

(typical L 1microH/m and typical C 100pF/m) with maximum length 15m.

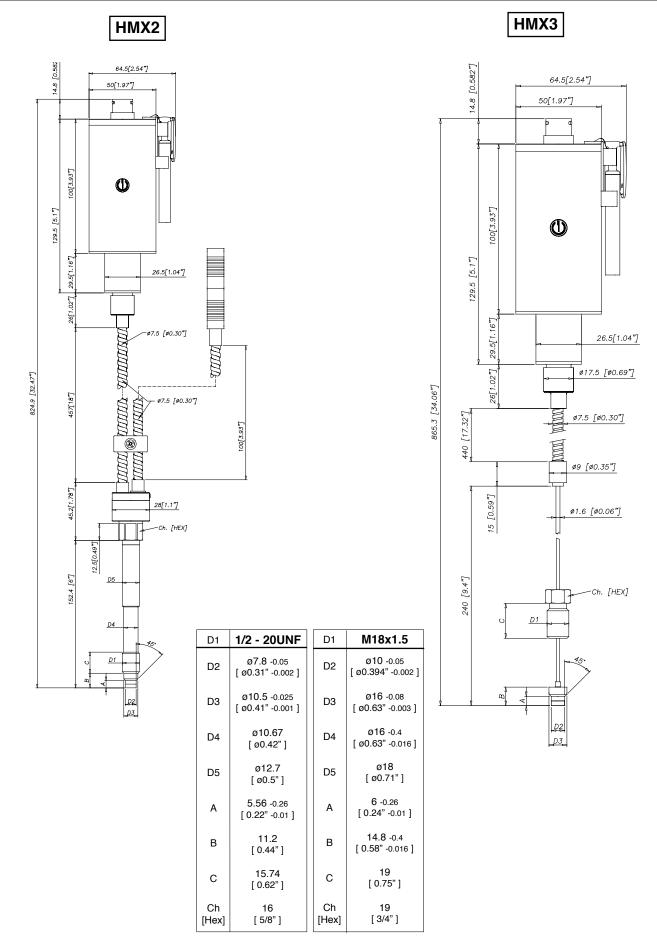
The Melt pressure transmitters must be connected to other equipment (galvanic isolation barriers) with individual Ex certification such as [Ex ia Ga] IIC. The thermocouple circuit must be powered by means of galvanic isolation barriers with a maximum of 30V. EC-Type Examination Certificate number: **DNV 13 ATEX 3894** IECEx CoC number: **PRE 20.0091** 

### **MECHANICAL DIMENSIONS**



WARNING: For installation use a maximum tightening torque of 56 Nm (500 in-lb)

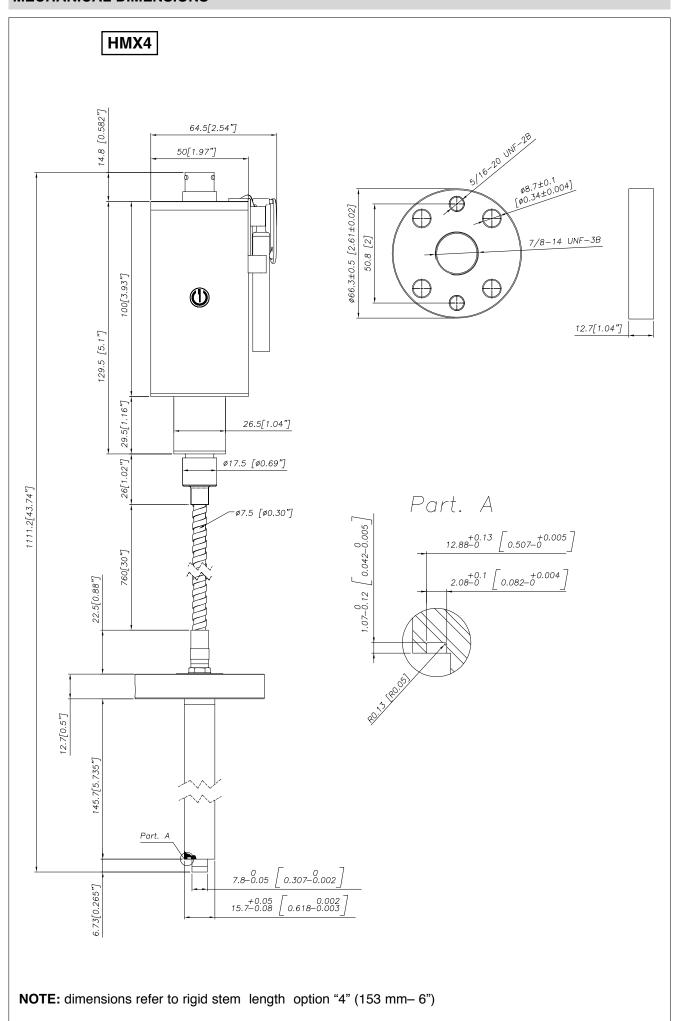
### **MECHANICAL DIMENSIONS**



NOTE: dimensions refer to rigid stem length option "4" (153 mm-6")

WARNING: For installation use a maximum tightening torque of 56 Nm (500 in-lb)

### **MECHANICAL DIMENSIONS**



### SELF DIAGNOSTICS (ONLY FOR SIL2 / PL d VERSIONS)

Below the conditions detected by the sensor self-diagnostics:

- · Cut cable / device non connected / broken power supply, output ≤ 3.6mA
- · Pin detachment output ≤ 3.6mA
- · Broken primary element ≥21mA
- · Pressure above 200% of the span, output ≥21mA
- · Voltage monitor in case of overvoltage/undervoltage/voltage variation in the electronics, output ≤ 3.6mA (\*)
- · Program sequence error, output ≤ 3.6mA (\*)
- · Overtemperature on the electronics, output ≤ 3.6mA (\*)
- · Error on the primary element output or on the first amplification stage, output  $\geq 21 \text{mA}$
- (\*) In such conditions the Alarm Type can be programmed via HART at ≥ 21 mA.

### NAMUR COMPLIANCE (ONLY FOR SIL2 / PL d VERSIONS)

The sensors are tested according to Namur NE21 recommendations. The same compatibility is valid for the NE43 Namur recommendation with the following sensor behaviour in case of breakdown:

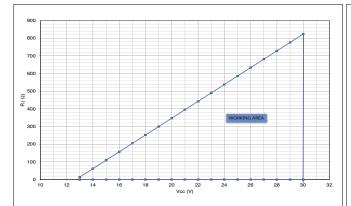
- · Cut cable: breakdown information as the signal is ≤ 3.6mA
- · Device not connected: breakdown information as the signal is ≤ 3.6mA
- · Broken power-supply: breakdown information as the signal is ≤ 3.6mA or in case of performance problems:
- · Broken primary element ≥ 21mA
- · Pressure above 200% of the span, output ≥21 mA
- · Others  $\leq$  3.6mA(\*)
- (\*) In such a condition the Alarm Type can be programmed via HART at ≥ 21 mA.

Note: in all the remaining situations, the output signal is always included between 3.8 and 20.5mA.



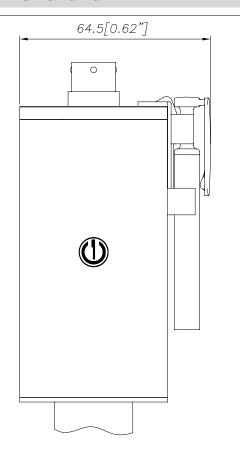
**Recommendation**: the error level set by the customer (e.g. maximum pressure value) has to be inside the nominal range.

### **LOAD DIAGRAM**



The diagram shows the optimum ratio between load and power supply for transmitters with 4...20mA output. For correct function, use a combination of load resistance and voltage that falls within the two lines in the graph above.

### **AUTOZERO FUNCTION**

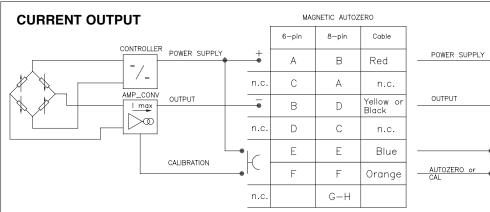


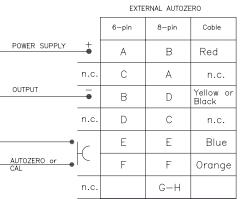
The Autozero function is activated through a magnetic contact (external magnet supplied with the sensor).

The Autozero function can be activated through HART command as well.

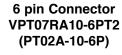
See the manual for a complete Autozero function explanation.

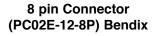
### **ELECTRICAL CONNECTIONS**

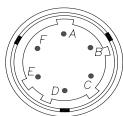


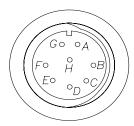


The cable shield is tied to both sides, i.e. to the sensor connector and to the controller

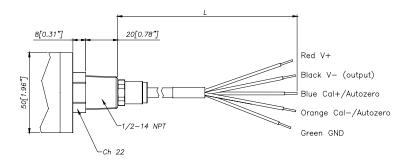








# Cable outlet (1/2 14-NPT) Current output L = 1 m



### **ACCESSORIES**

Connectors 6-pin female connector (IP66 protection degree) 8-pin female connector	CON300 CON307
Accessories	
Mounting bracket	SF18
Dummy plug for 1/2-20UNF	SC12
Dummy plug for M18x1.5	SC18
Drill kit for 1/2-20UNF	KF12
Drill kit for M18x1.5	KF18
Cleaning kit for 1/2-20UNF	CT12
Cleaning kit for M18x1.5	CT18
Fixing pen clip	PKIT1032
Autozero pen	PKIT378
Extension cables	
6-pin connector with 3mt Atex cable	PCAV221
6-pin connector with 4mt Atex cable	PCAV104
6-pin connector with 5mt Atex cable	PCAV105
6-pin connector with 10mt Atex cable	PCAV106

Cable color		
code		
Conn. Wire		
A-2	Red	
B-4	Black	
C-1	White	
D-6	Green	
E-7	Blue	
F-3	Orange	
5	Grey	
8	Pink	

### Thermocouples for model HMX2

Type "J" (for rigid rod 153mm - 6")

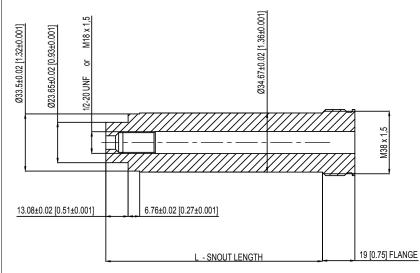
### PROCESS FLANGE ADAPTER

The process flange adapter is a sensor accessory that allows for the installation of 1/2-20 UNF or M18x1.5 melt pressure sensor in a button seal style process mounting port. The adapter is made with an adapter body with different snout lengths plus an adpter flange available in different sizes (see tables and drawing below). Each combination of snout and flange is available according to the ordering information with a specific ordering code.

### **SPECIFICATIONS**

- Pressure range: according to the selected sensor (up to 1000 bar/15000 psi max)
- Temperature range: according to the selected sensor
- Material of construction: 17-4PH Stainless steel

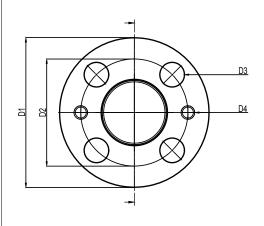
### **ADAPTER BODY**

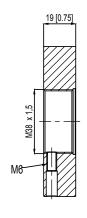


1/2-20 UNF	L -SNOUT LENGTH	
STE1020	127 [5]	
STE1021	51,6 [2,031]	

M18 X 1,5	L - SNOUT LENGTH	
STE1022	127 [5]	
STE1023	51,6 [2,031]	

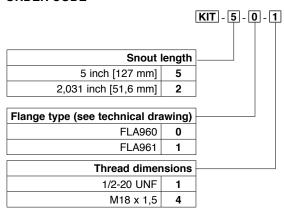
### **ADAPTER FLANGE**





	FLA960	FLA961	
D1	82,6 [3,25]	88,9 [3,50]	
D2	54 [2,14]	63,5 [2,50]	
D3	13,2 [0,52]	14,3 [0,56]	
D4	5/16-18 UNC	5/16-18 UNC	

### **ORDER CODE**



ADAPTER GASKESTS			
Material	Dimensions	Max Pressure	Ord. Code
Aluminium	30.2 mm [1.19"] OD 24.1 mm [.950"] ID	200 bar/3000 psi	RON360
AISI 303 SS	30.2 mm [1.19"] OD 24.1 mm [.950"] ID	700 bar/10000 psi	RON361

### Example:

### **KIT501**

Process adapter with 5" snout length, 82.6 mm size flange, suitable for 1/2-20 UNF melt sensor

#### ORDER CODE 000 0 X 000 X ATEX Approval **OUTPUT SIGNAL** IECEx Approval 4...20mA EAC Ex Approval (pending) Ε VERSION 000= Special executions Rigid rod ATEX/EAC Ex **IECEx** Tamb Rigid + flexible rod 1 -20°C/85 °C T4/T135°C **T4** With thermocouple 2 5 T5/T100°C T5 -20°C/75 °C Exposed capillary 3 T6/T85°C T6 -20°C/60 °C Flange mounting 4 External Autozero (\*) CONNECTOR 0 Magnetic Autozero 6 pin 6 (\*) as an alternative to the CAL function 8 8 pin Performance Level='d' NPT Cable N s SIL<sub>2</sub> **ACCURACY CLASS** 0 Standard 4...20mA 0.25% FS (ranges ≥ 100 bar/1500 psi) н FLEXIBLE ROD LENGTH (mm/inches) 0.5% FS М Standard (HMX0) **MEASUREMENT RANGE** none bar psi Standard (HMX1, HMX2, HMX4) **B17U** 17 250 P25D D 457mm 35 **B35U** 500 P05C Е 610mm 24' B05D P75D 750 50 F 760mm 30" 70 B07D 1000 P01M Standard (HMX3) 100 B01C 1500 P15C 711mm 28" 200 B02C 3000 P03M Available on request B35D P05M 350 5000 Α 76mm 3" 500 B05C 7500 P75C 152mm 6" 700 **B07C** 10000 P10M C 300mm 12' 1000 B01M 15000 P15M 914mm G 36' 1400 **B14C** 20000 P20M Н 1067mm 42' 2000 **B02M** 30000 P30M ī 1220mm 48' **THREADING** J 54' 1372mm Standard 1520mm 60" Κ 1/2 - 20 UNF RIGID ROD LENGTH (mm/inches) M18 x 1.5 4 Standard (HMX0, HMX1, HMX2,) Flange mounting ø 66.3mm (2.61") 6 153mm Available on request 5 318mm 12.5" M10 x 1.0 Standard (HMX3) none 0 M14 x 1.0 3 Available on request Example 38mm 1 5' HMX1-6-M-B07C-1-4-D-0-0-4 50mm 2" Melt pressure transmitter, 4...20mA output with HART protocol, 6-pin connector, 1/2-20 3" 3 76mm UNF threading, 700 bar pressure range, 0.5% accuracy, 153 mm (6") rigid rod, 457 mm 6 350mm 14' (18") flexible rod, temperature class T4 (-20°C...+85°C). 400mm 16' Sensors are manufactured in compliance with: - EMC compatibility directive: 2014/30/EU 8 456mm 18" - ATEX directive: 2014/34/EU Standard (HMX4) - MACHINERY directive: 2006/42/EC 153mm 6" - IECEx scheme - EAC TR CU 012/2011 regulation (pending) Available on request Product designed and available in compliance with Directive 2011/65/EU (RoHS II) only for Н 102mm 4" large-scale stationary installation or industrial tools, or for B-to-B laboratory equipments for М 9" 229mm R&D purposes Electrical installation requirements and conformity certificate are available on our web site: 305mm 12'

GEFRAN spa reserves the right to make any kind of design or functional modification at any moment without prior notice.



www.gefran.com