
GEFRAN

MELT PRESSURE TRANSMITTERS

ME SERIES

Output 4...20mA



MAIN FEATURES

- Pressure ranges from:
 0-35 to 0-2000 bar / 0-500 to 0-30000 psi
- Accuracy: < ±0.25% FSO (H); < ±0.5% FSO (M)
- · Fluid-filled system for temperature stability
- Mercury filling volume:
 ME0 (30mm³); ME1, ME2, ME3 (40mm³)
- 1/2-20UNF, M18x1.5 standard threads; other types available on request
- Autozero function on board / external option
- · Drift Autocompensation function (SP version)
- Standard diaphragm is 15-5 PH stainless steel with GTP+ coating
- 17-7 PH corrugated diaphragm with GTP+ coating for ranges below 100 bar-1500 psi

GTP+ (advanced protection)
Coating with high resistance against corrosion, abrasion and high temperature

AUTOZERO FUNCTION

All signal variations in the absence of pressure can be eliminated by using the Autozero function.

This function is activated by closing a magnetic contact located on the transmitter housing.

The procedure is permitted only with pressure at zero.

AUTOCOMPENSATES INFLUENCE OF MELT TEMPERATURE

Thanks to internal self-compensation, the MSP series transmitter cancels the effect of pressure signal variation caused by variation of Melt temperature.

This reduces at the minimum the read error caused by heating of the filling fluid (typical of all sensors built with "filled" technology).

The ME series of Gefran, are pressure transmitters for using in High temperature environment.

The main characteristic of this series is the capability to read temperature of the media up to 400°C.

The constructive principle is based on the hydraulic trasmission of the pressure.

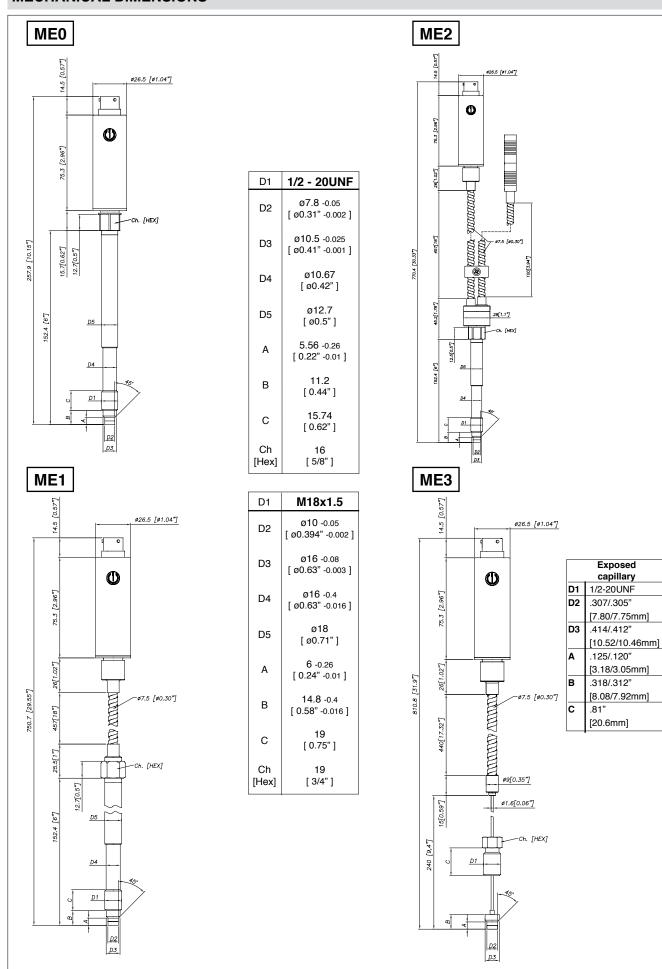
The fluid-filled system assures the temperature stability. The phisical measure is transformed in a electrical measure by means the strain-gauge technology.

TECHNICAL SPECIFICATIONS

Accuracy (1)	H <±0.25%FSO (1002000 bar) M <±0.5%FSO (352000 bar)		
Resolution	Infinite		
Measurement range	035 to 02000bar 0500 to 030000psi		
Maximum overpressure (without degrading performances)	2 x FS 1.5 x FS above 1000bar/15000psi		
Measurement principle	Extensimetric		
Power supply	1030Vdc		
Maximum current absorption	32mA		
Insulation resistance (at 50Vdc)	>1000 MOhm		
Output signal Full Scale (FSO)	20mA		
Zero balance (tollerance ± 0.25% FSO)	4mA		
Zero signals adjustment (tollerance ± 0.25% FSO)	"Autozero" function		
Span adjustment within ± 5% FSO	See Manual		
Maximum allowed load	See diagram		
Response time (1090% FSO)	~ 1ms		
Output noise (RMS 10-400Hz)	< 0.025% FSO		
Calibration signal	80% FSO		
Output short circuit ingress and reverse polarity protection	YES		
Compensed temperature range	0+85°C		
Operating temperature range	-30+105°C		
Storage temperature range	-40+125°C		
Thermal drift in compesated range: Zero / Calibration / Sensibility	< 0.02% FSO/°C		
Diaphragm maximum temperature	400°C / 750°F		
Zero drift due to change in process temperature (zero)	< 0.02 bar/°C		
Zero drift temperature for Autocompensated version (SP) within the temperature range 20°C-400°C inclusive the drift temperature of the housing	< 0.003 bar/°C 100 ≤ p < 500 bar 0.0014 %FS/°C p ≥ 500 bar		
Standard material in contact with process medium	Diaphragm: • 15-5 PH with GTP+ coating • 17-7 PH corrugated diaphragm with GTP+ coating for ranges <100 bar (1500psi) Stem: • 17-4 PH		
Thermocouple (model ME2)	STD: type "J" (isolated junction)		
Protection degree (with 6-pole female connector)	IP65		

FSO = Full scale output : (1) BFSL method (Best Fit Straight Line): includes combined effects of Non-Linearity, Hysteresis and Repeatability.

MECHANICAL DIMENSIONS



NOTE: dimensions refer to rigid stem length option "4" (153 mm - 6")

WARNING: For installation use a maximum tightening torque of 56 Nm (500 in-lb)

ELECTRICAL CONNECTIONS

CURRENT OUTPUT (4...20mA, two wires)

Supply voltage CONTROLLER (10...30Vdc) n.c. Signal (4...20mA) n.c. AMPL./CONV. Calibration shunt

6 pin connector VPT07RA10-6PT2 (PT02A-10-6P)

MAGNETIC AUTOZERO

6-pin	8-pin		
Α	В		
С	Α		
В	D		
D	С		
E-F	E-F		
	G - H		

Shield drain wire is tied to connector via cable clamp

EXTERNAL AUTOZERO

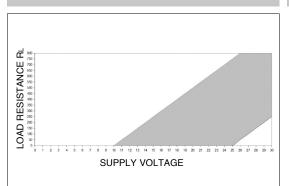
	6-pin	8-pin
Supply voltage + (1030Vdc)	Α	В
n.c.	С	Α
Signal <u>-</u> (420mA)	В	D
n.c.	D	С
Autozero	E-F	E-F
n.c.		G - H



8 pin connector PC02E-12-8P Bendix



LOAD DIAGRAM

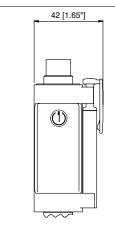


n.c.

The diagram shows the optimum ratio between the load and supply voltage of the 4...20mA transmitter.

For a correct use, choose any combination of load resistance and supply voltage, in the shaded area.

AUTOZERO FUNCTION



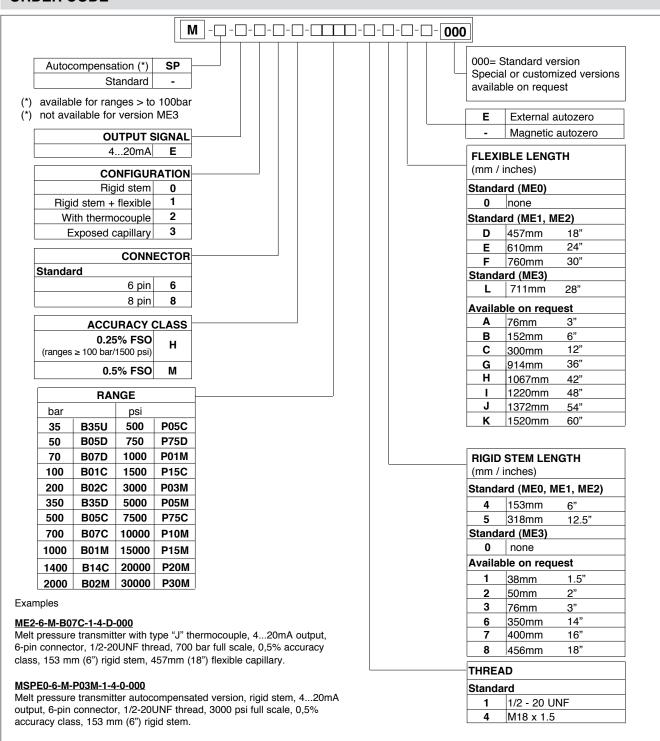
The Autozero function is activated through a magnetic contact (external magnet supplied with the sensor).

See the manual for a complete Autozero function explanation.

ACCESSORIES

Connectors	0011000				
6-pin mating connector (IP65 protection degree)	CON300	Cable color code 6 wires		Cable color code 8 wires	
8-pin mating connector	CON307				
Extension cables		Conn.	Wire	Conn.	Wire
6-pin connector with 8m (25ft) cable	C08WLS			001111.	
6-pin connector with 15m (50ft) cable	C15WLS	Α	Red	Α	White
6-pin connector with 25m (75ft) cable	C25WLS	В	Black		- ·
6-pin connector with 30m (100ft) cable	C30WLS	ь	DIACK	В	Red
8-pin connector with 8m (25ft) cable	E08WLS	С	White	С	Green
8-pin connector with 15m (50ft) cable	E15WLS				GICCII
8-pin connector with 25m (75ft) cable	E25WLS	D	Green	D	Black
8-pin connector with 30m (100ft) cable	E30WLS	E	Blue		Dive
Other lengths	consult factory		Dide	E	Blue
Accessories		F	Orange	F	Orange
Mounting bracket	SF18				Orango
Dummy plug for 1/2-20UNF	SC12			G	n.c.
Dummy plug for M18x1.5	SC18				
Drill kit for 1/2-20UNF	KF12			Н	n.c.
Drill kit for M18x1.5	KF18				1
Cleaning kit for 1/2-20UNF	CT12				
Cleaning kit for M18x1.5	CT18				
Fixing pen clip	PKIT309				
Autozero pen	PKIT312				
Thermocouple for ME2 model					
Type "J" (153mm - 6" stem)	TTER 601				

ORDER CODE



Sensors are manufactured in compliance with:

- EMC compatibility directive
- Machinery directive

Product designed and available in compliance with Directive 2011/65/EU (RoHS II) only for large-scale stationary installation or industrial tools, or for B-to-B laboratory equipments for R&D purposes.

Electrical installation requirements and Conformity certificate are available on our web site: www.gefran.com

GEFRAN reserves the right to make any kind of design or functional modification at any moment without prior notice.



via Sebina, 74 25050 PROVAGLIO D'ISEO (BS) - ITALIA tel. 0309888.1 - fax. 0309839063 Internet: http://www.gefran.com