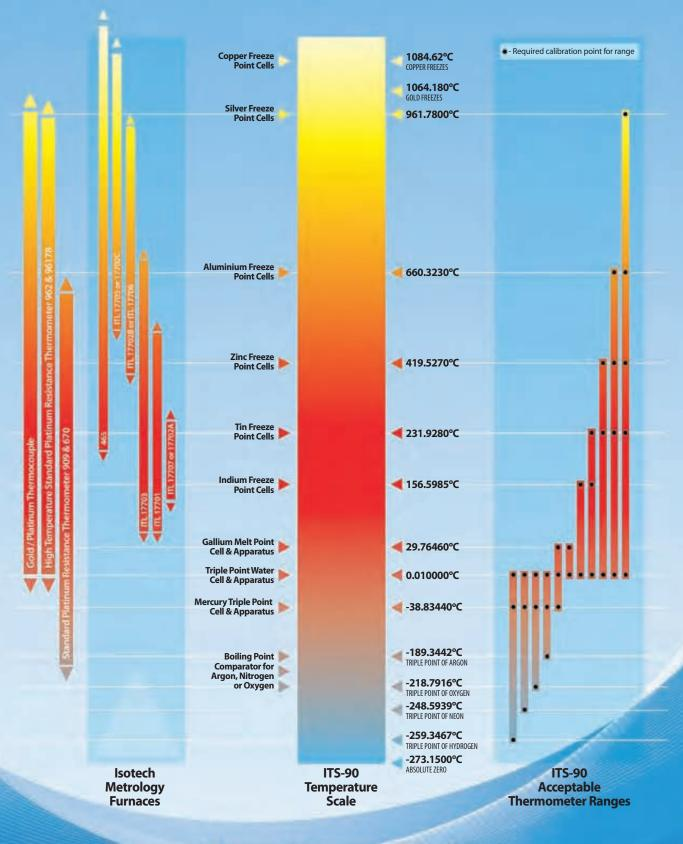




Solutions for Primary & Secondary Laboratories

Temperature Calibration Equipment & Services

METROLOGY INSTRUMENTS





For full details, contact Isothermal Technology Limited, Pine Grove, Southport, Merseyside PR9 9AG England Telephone +44 (0)1704 543830 Fax +44 (0)1704 544799 Email info@isotech.co.uk Web www.isotech.co.uk



Contents

Metrology Instruments	Inside Front
Introduction	4 - 5
Primary ITS-90 Standards	
The Jarrett-Isotech Water Triple Point Cells	6 - 8
Maintenance Bath - Water Triple Point	
Ice Mantle Maker - Water Triple Point	
Gallium Cell - Sostmann-Isotech	
Gallium Apparatus	
The Isotech Mercury Cell	14
Mercury Triple Point Apparatus	15
The Best Primary Standards for your Laborator	v 16
UKAS Calibration Service for SPRTs	
Fixed Point Cells - Sealed and Open	
Tixed Form Oons Ocaled and Open	10 10
International Traceability	20
Furnace Selction Guide	21
Dual and Heat Pipe Furnaces	22 - 23
Low Temperature Furnace	24
Medium Temperature Furnace	25
3 Zone High Temperature Furnace	26
Annealing Furnace	27
Introduction to SPRTs and Standard Thermocouple	ac 28
670 Family Primary SPRT	
Model 96178 Silver Point SPRT	
909 Family Working SPRTs	
Standard Thermocouple	
Platinum / Gold Thermocouple	
rialinanti, dola mormocoupie	
Guide to Precision Thermometers and accessori	es 38 - 39
microK Precision Thermometer	40 - 42
microsKanner Channel Expander	43
TTI-22 True Temperature Indicator	44 - 45
milliK Precision Thermometer	46 - 48
8 Way Selector Switch	49
Model SRA & SRB AC/DC Standard Resistors	50
Model 455 Resistor Maintenance Bath	51
Model 456 Temperature Controlled AC/DC Re	sistors 52
Resistance Bridge Calibrator	53

The Best Comparison Calibration Equipment	54 -	55
Nitrogen Boiling Point Apparatus		57
Model 461 Simple Liquid N2 Apparatus		58
Model 459 Cryostat		
Isis -100°C Dry Block	60 -	61
915 Parallel Tube Stirred Liquid Bath		
Immersion Depth		
Orion 796 Stirred Liquid Baths		
Hydra 798 Stirred Liquid Baths		
813 Stirred Ice / Water Bath		
Model 820 Large Volume Calibration Bath		72
Liquid Selection Guide		
Model 875 Fluidized Calibration Bath	74 -	75
Model 877 Thermocouple Calibration Furnace	76 -	77
Points on the Temperature Scale (POTTS) Introducti		
ISOTower		
Slim Fixed Point Cells - Sealed		
Europa-6		
Oceanus-6		
Medusa 510 and Medusa 511		
Oberon		
POTTS Ease of Use		93
Introduction to Townsystems Coliberation Coffeeses		0.4
Introduction to Temperature Calibration Software		
Icarus Calibration Software		
Cal NotePad Calibration Software		
I-Cal Easy Calibration Software		
Calibration Services		99



The company is always willing to give technical advice and assistance where appropriate.

Equally because of the program of continual development and improvement, we reserve the right to amend or alter characteristics and design without prior notice.

This publication is for information only.



Introduction

Primary & Secondary Laboratory Equipment

...our knowledge, product quality and integrity are the reasons for buying from Isotech

In our catalogues, datasheets and website you will not find unsubstantiated claims by our own scientists (although they are as good as the best), you will find the results of independent international intercomparisons done by such organisations as BIPM and NIST.

Where we have to summarise we provide references to the appropriate document for you to download and read in full.

Our uncertainties of calibration and procedures have all been scrutinised and agreed with UKAS, who are party to the ILAC-MRA.

Each year we are audited by UKAS who check our electrical and thermal standards, examine and witness our procedures and question our uncertainty spread sheets.

This ensures a continuous improvement in our services to you, our customer.

Our electrical standards are certified by NPL, the UK's National Laboratory.

Our fixed points from argon through to silver have been intercompared at NIST in the US to their references.

Our UKAS certificates are presented in a form which makes them instantly useful. Our staff of experts are available to help with your enquiries and problems.

Selecting the best equipment for a Primary Temperature Laboratory

The Purpose

The purpose of a primary laboratory realising part of ITS-90 is to calibrate SPRTs at fixed temperatures, by comparing their resistance to a fixed and known resistance.

Uncertainty Limits

For fixed resistors the limit is about ± 0.05 ppm.

For 6N purity metallic cells the limits are (ref CCT/2000-13 p.5)

Hg	±0.2mK
Ga	±0.1mK
In	±0.5mK
Sn	±0.3mK
Zn	±0.5mK
Al	±0.7mK
Ag	±1.1mK

For SPRTs ± 0.5 mK (non-uniqueness of ITS-90 between fixed point of water and gallium), ± 0.5 mK (2 oxide state).

When selecting equipment the uncertainties should match the above. This is because uncertainties are combined using root sum of squares. So if an uncertainty is much larger than the above it will dominate

the rest, if it is very small it becomes insignificant.

Equipment Required

Can be grouped under four headings:

- 1. An accurate electrical measuring system.
- 2. A number of ITS-90 fixed point cells.
- 3. Apparatus to melt, freeze and maintain the cells.
- 4. Stable thermometers to monitor the cells.

When selecting the equipment for the laboratory look at performance, uncertainties and price.

The Electrical Measuring System

The Bridges

A ratio bridge that compares a temperature controlled stable fixed resistor to the SPRT under test is ideal.

Bridge linearity, noise and stability are the main things to consider. The uncertainty should be of the order of 0.1ppm.

The Isotech microK 70 is the ideal solution, it contributes just 0.07ppm to the measurement uncertainties with noise and linearity and uniquely it is drift-free. It has input 3 channels extendable to over 90 with

http://www.isotech.co.uk



Introduction [continued]

microsKanners and with no mechanical switches, relays, potentionmeters or moving parts is the most reliable product available.

Fixed Resistors

The best resistors are made for us by Tinsley and we can UKAS certify them to 0.1ppm or better.

Even fixed resistors have a tempco and so we offer a maintenance bath.

The maintenance bath needs to be monitored using an SPRT. It can be connected to the one channel of the microK to save cost.

You now have a world-class measuring system. To maintain it the resistors will need regular recalibration (every year or two years).

The SPRT can be recalibrated in your own fixed point cells at water and gallium.

The microK can be rechecked by you using compliment checks with your fixed resistors.

Fixed Point Cells

ITS-90 gives 7 optional ranges, check the graph on the inside front cover and select the range for your laboratory.

Every primary laboratory needs water triple point and the gallium melt point, because to qualify as an

ITS-90 SPRT a

thermometer must have a W Gallium equal to or greater then 1.11807.

Mercury triple point is the next most useful temperature.

Isotech is unique in offering the other commonly used fixed points of Indium, Tin, Zinc and Aluminium in choice of 4 housings;

Open quartz

Open metal clad

■ Sealed quartz
■ Sealed metal clad

You will find full details on the following pages.

See Isotech's technical library on the website for a comparison of our UKAS results of quartz clad and metal clad cells compared to CCT/2000-13.

Silver, gold and copper require special handling and with many years of experience we can help you with the temperature points.

Isotech can UKAS certify any of these cells to the smallest uncertainties outside NIST.

Selecting Furnaces

For indium through copper we have a choice of furnaces. The Isotech Dual Furnaces use heat pipes for best performance, and include a second independent furnace for annealing. For those with existing annealing furnaces we offer Heat Pipe only models. Three Zone furnaces can be used over very wide ranges. Our Furnace Selection Guide will help you select the appropriate models for your needs.

Monitoring Thermometers

Ideally each fixed point cell should have its own designated SPRT. If this is unaffordable one SPRT can be used with a number of fixed point cells.

These SPRTs need to be very stable. We recommend model 670SQ/25.5/480 for use with Hg, H20, Ga, In and Sn.

670SQ/25.5/650 for any cell from Hg to and including Al. and 96178/0.25 for Zn, Al and Ag.

The above monitor thermometers can be supplied with UKAS certificates or you can certify them in your own fixed point cells.

In the primary lab, only the resistors and the cells require external traceability.

Procedures and Uncertainties

One of the great things about thermal metrology is that there is no approved way to calibrate. One of our staff was asked by a UKAS Auditor how long it took to calibrate an SPRT... "Oh!" she said without hesitation "until its right!". The auditor was so impressed he asked if he could use the saying elsewhere.

Your calibration procedures need to be unique to you to suit your equipment, your staff and your customers.

Likewise uncertainties, you will have a unique combination of equipment and procedures. These will dictate your uncertainty.

Although we cannot write your procedures and calculate your uncertainties, we want to help, and so if you go to our website you will find some examples that may help you develop your own budgets.

More Information

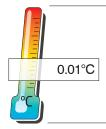
A list of our recommended books is available on the Isotech website and the Isotech journal of thermometry.

We have an e-learning course and we run occasional 2 or 3 day courses here in Southport.

World-wide, we have a network of 90 agencies to help you locally. Contact us for your nearest.

http://www.isotech.co.u





The Jarrett-Isotech Water Triple Point Cells

- Uncertainty 0.000070°C
- Fifty Years of Proven Use
- Quartz Glass and Isotopic Analysis Available

The Water Triple Point is the most important fixed point, the only point common to the ITS-90 and the Thermodynamic Temperature Scale. It is an essential reference point for every temperature laboratory.

The Jarrett-Isotech cells are the best standard, all cells are not the same, accept no inferior device.

Total Confidence - The Internationally Proven Cells

The Jarrett-Isotech cells have been in production since 1958. A independent comparison* in 1981 showed the first cell to be within 0.000006°C of the reference cell. The most recent international study organized by BIPM** consistently shows labs using both recent and older Jarrett-Isotech cells tightly grouped, tens of μ K around the BIPM reference value.

International comparisons prove the quality of the Jarrett-Isotech Cells and are unique in the number, and history of comprehensive evaluations.

- *" Reproducibility of Some Triple Point of Water Cells"By George T. Furukawa and William R. Bigge. Temperature - Its Measurement & Control in Science & Industry Vol. 5 1982.
- ** Final Report on CCT-K7: Key comparison of water triple point cells. M Stock et al 2006 Metrologia 43 03001

Quality

The capability of a triple point of water cell to provide an accurate, stable and reproducible temperature depends upon the purity of the water in the cell. Jarrett-Isotech cells are carefully cleaned and aged by a special procedure. They are then filled with water that has been purified by an elaborate 12 step process designed to eliminate the possibility of contamination while avoiding change in isotope proportions.

Isotopic Content

Jarrett-Isotech Cells use water with an isotopic content essentially similar to Standard Mean Ocean Water. Following research by the international science community into the make up of Standard Mean Ocean Water, and V-SMOW the BIPM recommended in 2005* that

"The triple point of water is now defined as the equilibrium temperature of vapour, liquid and solid water, with the liquid water having the isotopic composition defined by the following amount of substance ratios:



0.00015576 0.000379 0.002005

mol ²H per mol ¹H mol ¹⁷O per mol ¹⁶O mol ¹⁸O per mol ¹⁶O"

* Technical annex for the International Temperature Scale of 1990 (ITS-90) Adopted by the CCT on 10 June 2005

Since early in 2000 Jarrett-Isotech Cells have been made to this definition and our cells have been within +10 and $-40\mu K$ of it.

During 2005, subsequent to the CCT definition, the water in our triple point cells has been further enriched and our latest cells meet $\pm 20\mu K$ of the above definition.

Further we can provide Isotopic Analysis giving the exact composition with an uncertainty of $\pm 3\mu K$. Samples of the actual water used in a particular cell can be supplied for purity analysis.



Quartz vs Borosilicate Glass

The special cleaning and ageing of the usual borosilicate glass ensure, and the evaluations demonstrate, the long life of the cells. Selected cell types are available in quartz construction which are expected to last ten times longer.

Performance

The cells include a certificate of conformance.

A UKAS calibration service is available for all of our water triple point cells. The larger cells can be UKAS certified to $\pm 0.000070^{\circ}\text{C}$, 2 Sigma. This will benefit the most demanding of NMIs and users.

More cost effective calibration options to uncertainties of ± 0.1 and ± 0.5 mK are also available. Regardless of calibration the Jarrett-Isotech cells are reproducible to $\pm 0.000020^{\circ}$ C and after equilibrium has been reached the inner melt of the ice mantle will give stability of $\pm 0.00001^{\circ}$ C



Reverting to the very first designs of water triple point cells, Isotech produce a cell with Isotopic analysis, a McLeod gauge to assess any trapped air and an attached flask where the cell's water can be transferred and redistilled. By accounting for these sources of uncertainty we claim that this cell represents the ultimate reference for those requiring cells as close to ITS-90 as possible. Please ask for a copy of a comprehensive report describing the cell, its operation and performance.

Model Types

Premium Water Triple Point Cells - Borosilicate Glass

These Premium Cells can be calibrated to an uncertainty of +/-0.000070°C (0.07mK)

A11-50-270*

A13-50-270*

B11-50-270

B11-65-270*

B13-65-270 B16-65-270

*Also available in Quartz Glass

Further Laboratory Water Triple Point Cells

These cells have shorter immersion depth and can be calibrated to an uncertainty of ±0.000100°C (0.1mK)

B12-40-210 B12-46-210

Slim Water Triple Point Cell

B8-30-130

This small cell fits into portable Dry Block Calibrators for use outside of the calibration laboratory. It can be calibrated to $\pm 0.0005^{\circ}$ C (0.5mK)

Performance

Accuracy

The equilibrium temperature of the Jarrett-Isotech Triple Point of Water Cell is within $\pm 20\mu K$ of the 2005 definition as described in CCT/05-07/rev(2). Isotopic Analysis can be provided to give the exact composition within $\pm 3\mu K$.

Reproducibility


The equilibrium temperature of a cell will repeat to within $\pm 0.000,02^{\circ}\text{C}$ of the mean equilibrium temperature.

Stability

After equilibrium is reached, the temperature of the inner melt of an ice mantle will remain constant to within ±0.000,01°C for as long as the mantle can be preserved (up to 90 days in some instances).

Life

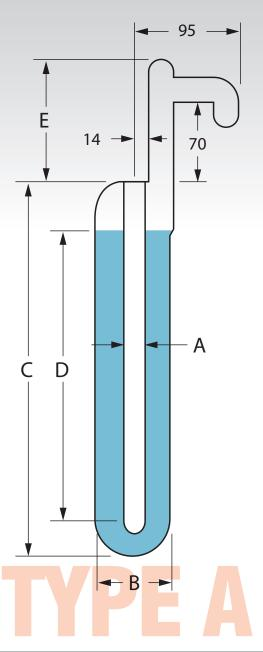
Cells made from Borosilicate Glass may drift lower in temperature by up to 0.1mK after 10 to 20 years. Cells made from Quartz are expected to last 10 times longer.



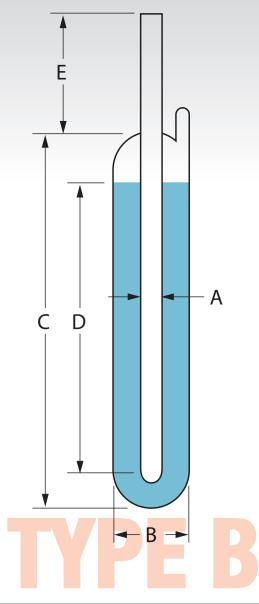


Physical Features

Type A cells were designed by Dr. H. F. Stimson at NBS. A tubular glass extension at the top of the cell serves as a convenient handle for lifting and carrying the cell, as a hook for supporting it in an ice bath, and as an indicator of partial pressure of air in the cell.




Type B cells were designed at NRC of Canada. The thermometer well extends 100mm above the top of the cell. Heat transfer to the ice mantle may be essentially eliminated by keeping these cells packed in ice to the top of the well extension, or by immersing them sufficiently in a Water Triple Point Maintenance Bath.



	<u> </u>	Nominal I	Dimensio	ns in mm	ı —	
Model	Α	В	С	D	E	Comments
A11-50-270	11	50	350	270	100	Highly recommended (1) (2)
A13-50-270	13	50	350	270	100	Large re-entrant tube (1)
B8-30-130	8	30	160	130	0	Slim Cell - Fits Isotech Dry Blocks
B12-40-210	12	40	290	210	75	Replacement for NPL, UK Type 32 Cells
B12-46-210	12	46	290	210	75	Recommended for Isotech Oceanus
B11-50-270	11	50	350	270	100	Highly recommended (1) (2)
B11-65-270	11	65	350	270	100	NRCC's favourite Cell (1) (2)
B13-65-270	13	65	350	270	100	Large re-entrant tube (1)
B16-65-270	16	65	350	270	100	Larger re-entrant tube (1)

- (1) Isotopic Analysis is available.
- (2) Available in Quartz Glass.





Maintenance Bath Water Triple Point

The Isotech 18233 Water Triple Point Maintenance Bath is widely used by the worlds' leading NMIs. In a recent International study cells from 21 of the worlds leading laboratories were inter-compared, the study used two Isotech 18233 Baths to maintain the cells during the inter-comparisons.

It will maintain the water triple point for long periods of time (many months, with occasional attention) so that this fundamental fixed point of thermometry is continuously available.

The Bath ensures total safety of the cells with dual electrical safety circuits and the passive safety of the design, see below.

The Isotech Model 18233 Water Triple Point Maintenance Bath is not an adaptation of general-purpose commercial equipment, but is specifically designed to maintain and safeguard 1 to 4 Water Triple Point Cells, for the calibration of thermometers on the International Temperature Scale of 1990

It will ensure the integrity of the cells against catastrophic freezing, which can break the glass envelope.

The case of the bath is made of special-quality doubleskinned laminated wood for best thermal resistance and stability.

Cooling is accomplished by efficient solid-state Peltier chilling modules, powered so that the rate of temperature change is very small. Solid state cooling ensures minimal power consumption, silent operation and no vibration.

Two safety circuits are provided to prevent cell breakage by excessive ice formation. The controls can be set to a resolution of better than 0.001°C. If control fails in such a mode that the Peltier chillers are full on, a warning light is lit to give the operator 20 minutes in which to take appropriate action. If no action is taken, the apparatus is automatically switched off and the cells are allowed to warm slowly.

Passive safety is provided by the physics of ice. If the Peltier chillers become too cold, the first ice which forms is on the water tank surfaces directly in contact with the chillers, effectively inhibiting further rapid transfer of freezing to the bath water.

A specific stirring rate of bath fluid is provided by bubble agitation which prevents the water from stratifying.

The bath is extensively tested at Isotech for two weeks or more, during which use the control and alarm circuits are set and checked for optimum performance. It is released only when Isotech is entirely satisfied with its performance.

The bath has a long and successful history and is relied on by many National Laboratories throughout the world. This history of successful use is one of the most important reasons for choosing Isotech products.



Model ITL-M-18233

Temperature Range +0.01°C±0.3°C

Accuracy ±0.001°C

±0.0001°C in Cell

Ambient Limits 18°C to 28°C

Time to temperature na

Power 150W typical, 100-130 or

208-240VAC*

50/60Hz (*field changeable)

Dimensions Height 910mm

Width 635mm Depth 710mm Weight 66kgs

Options

Triple Point of Water Cells

How to order

ITL-M-18233 Water Triple Point Maintenance Bath

Please specify which type of cells will be used so that we can supply the correct cell holder.



Ice Mantle Maker Water Triple Point

Introduction

Are you fed up with cold wet hands, and hours of frustration when you produce an ice mantle in your Triple Point Cell?

Change your life and try the Isotech Ice Mantle Maker.

We developed it, like so many of our products, for our own use in our UKAS facility. It is so easy that we actually want to make more mantles. The days of dreading making ice mantles are gone with the Ice Mantle Maker.

It works by using a specially designed anti-gravity heatpipe. The heat-pipe exits the cell and exchanges the heat/cool in a small container filled with solid carbon dioxide or preferably liquid nitrogen.

Because of the low temperature gradient along the heatpipe the ice mantle is formed close to 0°C, and so beautiful strain free mantles are formed.

The Mantle Maker works equally well when you wish to increase the thickness of ice at the bottom of the cell. By keeping only a cc of alcohol in the cell the heat transfer is focused around the bottom of the cell.

Background

In 1969 John Evans of N.B.S. America described a method of heat removal and ice mantle growth in a water triple point cell. His materials, liquids, etc. were adequate at the time and the idea has been considered as a novelty since.

Now, Isotech have brought the liquids and technology right up to date to effectively solve the problem of trouble free and strain free fast ice mantle manufacture.

Ice Bridge Prevention Collar

In developing the heat pipe Ice Mantle Maker we worried that an ice bridge can form across the top of the cell.

We therefore developed a clever collar that sits around the cell and prevents ice formation at the water/vapour interface.

We include this free with the Mantle Maker provided you inform us of the cell diameter with the order.



Weight 250g

Typical time to create a mantle

20 to 30 minutes using a Jarrett-Isotech A11 Water Triple Point Cell.*

* Longer or shorter times for larger or smaller cells.

Options

Additional Ice Bridge Prevention Collar


How to order

452 Ice Mantle Maker and one ice bridge prevention collar

Please specify

- A) Cell Type or
- B) Outside diameter of Water Triple Point Cell (mm)
- C) Depth from shoulder of Cell to water level (mm)





Sostmann - Isotech Gallium Cell

- Uncertainty 0.000070°C
- Thirty Years of Proven Use
- Open and Sealed Models

Second only to the Water Triple Point and in many ways, because of its ease of use and purity, superior to it, is the Gallium Melt Point. At 29.7646°C this is a very convenient temperature.

Total Confidence

Confidence is a major requirement in a standard. The Isotech Gallium Cell and Apparatus have a long history and have been successfully used in most National and Primary Laboratories world-wide.

International comparisons prove the quality of the Isotech Cells and are unique in the number, and history of comprehensive evaluations.

Calibration of Isotech's Reference Cell with the Standard at NIST showed an agreement of 4μ K, 0.000004° C.

The Isotech Gallium Cells contain the highest purity metal, >99.99999% pure (7N) and giving a flat plateau. The cell has a day to day reproducibility of just +/-0.000025°C.

Quality


Developed in the 1970s by Henry Sostmann the design is of the highest standard. The metal is contained within a resilient inner housing that ensures no contamination or reaction with the Gallium. The surrounding outer metal sleeve provides longitudinal uniformity of temperature and further mechanical strength. With several hundred cells shipped to all parts of the world all have arrived without damage.

Sealed Cell

In general we recommend the sealed cell, it has the convenience of the sealed construction along with the sub mK performance.

Open Cell

A re-sealable or open cell is also available. The cell has a valve and a "Klein" flange fitted at the top allowing connection to a vacuum system and pure gas supply. This permits the pressure to be to set to one bar at the melt temperature, or measured in accordance with "Optimal realization of the defining fixed points of the ITS-90... CCT/2000-13". With the Open Cell uncertainties of \pm 100 μ K are achievable.



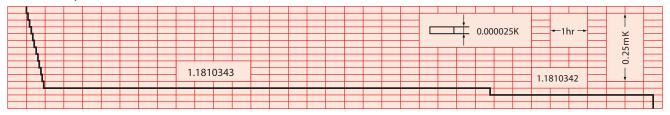
Model	Sealed Gallium ITL-M-17401	Open Gallium ITL-M-17401(O)				
Temperature	29.7646°C	29.7646°C				
Metal Purity	> 99.99999 7N	> 99.99999 7N				
Dimensions Outside Diameter Inside Diameter Total Height Metal Depth Uncertainty *	38mm 12mm 420mm 230mm 0.25mK	35mm 12mm 425mm 230mm 0.07mK				
How to order ITL-M-17401 Gallium Cell - (Specify sealed or open)						

The Cell is supplied with a Certifcate of Metal Purity




The Perfect Gallium Point

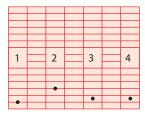
Melt 1 Day1



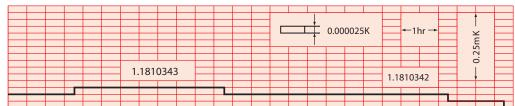
Melt 2 Day2



Shown on the same scale



Melt 3 Day3



- 1 Value of 10 years old Cell
- 2 Value of N.P.L.'s Cell
- 3 Value of I.M.G.C.'s Cell
- 4 Value of Cell open for over 3 years

The information below is extracted from The Gallium Point, An Alternative Reference Temperature to the Water Triple Point by John P. Tavener



Intercomparison of Water and Gallium	Water	Gallium
Impurities	Small	Small
Peritectics	None	None
Variation with Isotopes	Large	None Found
Interoperability	Good	Good
Practical Variation	40μK	40μΚ
H.H. Uncertainty	Small	10μΚ
Ruggedness	Poor Good	
Ease of Use	Difficult	Easy
Apparatus	Ice Bath & CO2	Warm Water
Price	Low	High
Drift with Time	4μK / year	None Detected
Time before Best Accuracy	10 days	1 to 2 hours





Apparatus **Gallium**

- Simple to Use
- Automatic Operation
- Totally Safe Operation

Model 17402B Gallium Apparatus is not an adaptation from general purpose equipment, but is designed specifically to realize and maintain the Gallium Cell on the melt plateau, for calibration of thermometers on the International Temperature Scale of 1990.

The apparatus will permit the gallium to melt coaxially over 12 to 16 hours. It is uniquely designed to also freeze the cell from the bottom up, which eliminates the danger of damage due to the expansion of gallium during freezing.

- Model 17401 Gallium Cell may be used, without the thermal environment provided by Model 17402B Gallium Apparatus, in a well controlled bath. However, the advantages of automatic operation, convenience and cell protection, recommend the use of the Model 17402B environment in most cases.
- 2. No external connections other than power are required.
- 3. A completely automatic electronic control system provides a precise means for realization and maintenance of the plateau. The Apparatus can be turned on by a timer an hour before the laboratory day begins, the plateau utilized throughout the working day and the system recycled overnight. A thermal sink is provided which forces the gallium to refreeze upwards from the bottom (gallium expands when it freezes, requiring a specific freeze orientation to avoid rupturing the cell).
- 4. Confidence is a major requirement in a standard. The Isothermal Gallium Cell and Apparatus have a long (20 year) history and have been successfully used in most National and Primary Laboratories world-wide. This is one of the main reasons for choosing the Isothermal Cell and Apparatus.
- 5. The Cell and Apparatus are manufactured to the strict requirements of BS 5750 and ISO 9000. Each finished unit becomes part of the Isotech UKAS working Calibration Laboratory for two weeks or more, during which use the control circuits are set and checked for optimum performance. It is released only when Isotech is entirely satisfied with its performance.



Model ITL-M-17402B cell apparatus

Temperature Range 29.7646°C

Uncertainty 0.25mK (with cell)

Ambient Limits 15°C to 28°C

Cycle Time With cell at 20°C, time to plateau is 1 hour maximum. Recycling,

including freezing the cell is typically 3 to 4 hours

Plateau Duration Not less than 12 hours under

specified ambient conditions; 16

hours typical

Power 75 Watts typical 100-130 or

208-240Vac* 50/60Hz *Field Changeable


Dimensions Height 429mm Width 259mm Depth 181mm

Weight 8.4kg

How to order

Model ITL-M-17402B Gallium Apparatus (without cell) Please specify voltage required.
Model ITL-M-17401 Gallium Cell





- Uncertainty 0.000220°C
- Rugged Stainless Steel Construction
- 7N Pure

The Isotech Mercury Cell is constructed in a rugged, sealed stainless steel enclosure allowing the triple point of -38.8344°C to be realized both easily and safely.

Total Confidence

The embodiment of the Mercury Triple Point Cell was originally developed in the US with a very close cooperation between Henry Sostmann and Dr. Furukawa of N. B. S. (now NIST) over twenty years ago. The physical size, materials and metal purity are identical to this original design. The Mercury is distilled four times leaving impurities of 10 to 15 parts per billion. The cells made by Isotech still use the original design, purity and supplier of Mercury.

In international intercomparisons the cells made by Isotech have always been within the National Laboratories uncertainty of calibration and with over 20 years of successful use throughout the world the cell embodies the finest traditions of production and use.

After more than 20 years Dr. Furukawa opened some of the original cells and the Mercury was still above 99.9995% pure. A reflection of the long term performance of the design.

Operation

The cell can be realized in an Isotech stirred liquid bath such as the Hydra or 915 with plateau lengths of up to a week. For convenience, and to avoid the need to use a liquid, the dedicated Isotech Mercury Triple Point Apparatus can be used. This equipment is in use in many NMIs and commercial labs

The Isotech Mercury Cell



Model ITL-M-17724

Metal Purity > 99.99999 7N

-38.8344°C

Dimensions

Temperature

Outside Diameter 40mm
Inside Diameter 9.5mm
Total Height 475mm
Metal Depth 200mm
Uncertainty * 0.22mK


How to order

ITL-M-17724 Mercury Cell

The Cell is supplied with a Certifcate of Metal Purity

*We have a choice of UKAS calibration Services, the stated uncertainty figure is for our Premium UKAS Calibration Service





Apparatus Mercury Triple Point

- Purpose Designed for Isotech Mercury Cell
- Outstanding Convenience and Safety
- Liquid Free

The Isotech Model ITL -M-17725 Cryostat is a self-contained, mechanically-refrigerated, system with a main well to house one cell and two auxiliary wells for prechilling of thermometers. The cryostat temperature is steplessly adjustable from -36°C to -42°C with scale-divisions of 0.1°C (interpolation possible) and 24 hour stability better than $\pm 0.05^{\circ}\text{C}$ measured by an SPRT in the well of a Mercury Cell inside the Cryostat.

The cryostat has several unique features providing outstanding convenience and safety. The refrigeration system has sufficient capacity to bring a cell to operating temperature in about one hour. At operating temperature, the cooling rate is about 1 Kelvin/minute and the heating rate is about 2 Kelvin/minute.

This permits rapid changes to be imposed on the temperature of the cell environment to a void excessive demands on the (low) heat-of-fusion energy of the mercury within the cell.

In addition, all temperature control is accomplished through control of refrigerant flow, providing inherently fail-safe operation. Indicators provided for the cryostat are "POWER ON" and "COOLING".

The cryostat provides convenient conditions for operating mercury fixed point cells both in heating and in cooling mode.



Model ITL-M-17725 Apparatus

Temperature Range -36°C to -42°C

Uncertainty 0.22mK

(with cell)

Ambient Limits 18°C to 28°C

Plateau Duration 8-12 hour Plateau

Power 750W typical.

208-240 VAC, 50/60Hz

Dimensions Height 960mm

Width 600mm Depth 560mm Weight 96kg

How to order

ITL-M-17725 Mercury Triple Point Apparatus



The Best Primary Standards for your Laboratory

The key factor is that of purity. ITS-90 specifies that the purity of the ITS-90 fixed points should be 99.9999% (6N).

The performance of an optimal 6N pure cell has been best described in CCT/2000-13 "Optimal Realization of the Defining Points of the ITS-90..."

All Isotech's cells for primary laboratories conform to the ideals set out in this document. To prove to ourselves, and you, our customer, that this is so we compared some 160 UKAS certificates over 10 years using a variety of metal samples to CCT/2000-13. The results tabulated below show that we equal or exceed the values given in that document.

CCT/2000-13 Optimal Realizations of ITS-90

Comparison of 160 Isotech UKAS Certified Cells to CCT/2000-13							
	CCT/2000-13	Large (Optimal) Cells mK					
Hg	0.2mK	0.12					
Ga	0.1mK	0.05					
ln	0.5mK	0.17					
Sn	0.3mK	0.18					
Zn	0.5mK	0.21					
Al	0.7mK	0.66					
		0.3*					
Ag	1.1mK	1.1					
*6N5	pure						

With each delivery of metal the supplier furnishes us with a certificate detailing the impurities detected in PPM.

At Isotech we go one step further, samples of the metal are sent to NRCC in Canada who analyse the sample to parts per billion and look for 60 elements rather than the 20 that the supplier analyses. This independent analysis increases confidence in the metal of the cell.

The metal of the cell is contained in a graphite crucible. Our graphite is the densest available having an average grain size of just 7 μ m.

No metal has ever penetrated this graphite. It is supplied with a purity better than 99.9995% and at Isotech temperature and vacuum processing further reduced the impurities.

Whether you choose a sealed, or resealable cell we need pure argon to surround the cell, our argon is 99.9999% pure.

Before we make cells commercially with a new delivery of metal we make a cell for evaluation. It goes through the same 5 step process as is used by National Laboratories for international intercomparisons.

The cell is melted and frozen three times and the coincidence between melt and freeze point measured. The impurities are used to calculate the expected depression of the metal from ITS-90 and the cell is intercompared on 2 separate occasions with a reference cell directly traceable to NIST's realization. This process takes 15 working days.

ITS-90 specifies that the melting or freezing should take place at 101,325 Pa.

An Isotech sealed cell is filled with 6N pure argon to 101,325 Pa ±0.04% as certified by a UKAS certificate of the vacuum gauge.

Nothing is left to chance with an Isotech Primary Standard.

Because we supply most of the worlds primary laboratories we need to be able to certify what we have made. Working with UKAS and NIST we have reduced our uncertainties of measurement to the smallest outside NIST. They are tabulated below for your information.

UKAS k=2	Isotech ±mK Quartz & Metal Clad (*)
Hg	0.22
H ₂ O	0.07
Ga	0.07
In	0.65
Sn	0.60
Zn	0.90
Al	1.10
Ag	2.00

(*As November 2008 - The latest UKAS Schedule can be found from our website or at www.ukas.org)

The above contains no fancy claims or unsubstantiated numbers, only independently verifiable facts.

Some 500 metrologists visit Isotech each year for discussions and training, you will be welcome.

The immersion of the cells from metal surface to the bottom of the re-entrant tube is 200mm ±5mm.

Each primary cell is accompanied by a conformity certificate which includes a copy of the impurities analysis, a copy of the metal of the cell evaluation freeze and melt curves.

At an extra cost we can issue a UKAS certificate to the uncertainty above. This takes 15 working days.

Cell Containment

■ Resealable cells

Traditionally our optimal cells have been assembled into resealable quartz tubes or crucibles whereby the cell can be vacuumed and refilled with pure argon to 1 atmosphere.

More recently Isotech have pioneered metal clad cells replacing the more fragile quartz with a pre-aged metallic alternative. These cells have a small metal tube which can be used for vacuuming and refilling the cell and because of less conduction from the cell; the cell is closer thermally to its ITS-90 value.

■ Sealed Cells

It maybe more convenient to have sealed cells - cells with a cladding whose internal pressure is preset to 1 atmosphere at the freeze temperature and then sealed. Isotech offers both quartz and metal clad sealed cells.



UKAS Calibration Service for SPRTs

SPRT Calibration with ITS-90 Fixed Points: Premium Service ISOTECH UKAS Calibration Uncertainties (k=2)

Suitable only for Isotech 670SQ Models or other Primary Standard SPRTS of similar stability

Fixed Point	°C	Range 1	Range 2	Range 3	Range 4	Range 5	Range 6¹
			Ту	/pical Uncert	ainties ±		
TP Argon ²	-189.3442		1mK	1mK	2mK	2mK	
TP Mercury	-38.8344	0.6mK	1mK	1mK	1mK	2mK	
TP Water	0.01	0.5mK	1mK	1mK	1mK	2mK	4mK
MP Gallium	29.7646	0.6mK					
FP Indium	156.5985		1mK	1mK			
FP Tin	231.928			1mK	1mK	2mK	4mK
FP Zinc	419.527				1.2mK	2mK	4mK
FP Aluminium	660.323					2mK	4mK
FP Silver	961.78						7mK

SPRT Calibration with ITS-90 Fixed Points: Standard Service ISOTECH UKAS Calibration Uncertainties (*k*=2)

Suitable for Primary and Working SPRTS - Isotech 670 & 909 families and other SPRTS of similar stability

FIXED POINT Fixed Point	°C	Range 1	Range 2	Range 3	Range 4	Range 5	Range 6¹
			Ty	ypical Uncerta	ainties ±		
BP Nitrogen	-195.798		10mK	10mK	10mK	10mK	
TP Mercury	-38.8344	2mK	2mK	2mK	2mK	5mK	
TP Water	0.01	1mK	1mK	1mK	2mK	5mK	10mK
MP Gallium	29.7646	2mK					
FP Indium	156.5985		3mK	3mK			
FP Tin	231.928			3.5mK	3.5mK	5mK	10mK
FP Zinc	419.527				3.5mK	5mK	10mK
FP Aluminium	660.323					10mK	25mK
FP Silver	961.78						40mK

Note 1: Model 96178 or other HTSPRTS of similar stability


Note 2: Alternatively in place of TP Argon the BP Nitrogen point can be used, the uncertainty increases to 5mK for Ranges 2 to 4 and 6mK for Range 5.

Note: TP = Triple Point MP = Melting Point FP = Freezing Point BP = Boiling Point

The latest schedule can be found on the Isotech website or at www.ukas.org.







Fixed Point Cells Sealed and Open

- Ultra Pure >99.9999% 6N
- 35 Year Plus History
- For Optimal Realisations

Isotech Ultra Pure-Metal Freezing Point Cells are designed specifically to realize the liquid-solid equilibrium temperatures of certain high-purity metal elements, for calibration of thermometers at the ITS-90 Fixed Points.

When you purchase an Isotech Sealed Freeze Cell you are not just purchasing a kilo of metal inside a graphite crucible sealed within a quartz shell, you are getting the fruits of more than 35 years of experience and learning of not only how to make such an artifact without introducing contamination but an Internationally accepted embodiment of an ITS-90 fixed point.

The Isotech cells have been further developed and refined from cells designed and manufactured by Henry Sostmann, with the first international inter comparison results being published in 1972.

In 2007 we combined 17 years experience of producing the best Metal Clad Slim Cells, with our experience of producing the most accurate Fixed Points sealed in quartz glass; to introduce Metal Clad Optimal Cells for the Primary Laboratory. These cells can be readily shipped between labs for intercomparisons, overcoming the difficulty of transporting Quartz Cells due to the increased airport security restrictions.

Isotech's accredited laboratory has the smallest uncertainties and can issue UKAS certificates with uncertainties as low as ± 0.07 mK at 0.01°C to ± 2 mK at 961.78°C, k=2.

Uncertainties

Optimal Cells include a conformity certificate which includes a copy of the impurities analysis, a copy of the metal of the cell evaluation freeze and melt curves. Where required we can also provide UKAS calibration.

The uncertainty mentioned in the table is that which can be offered with our optional UKAS Calibration service. Our Premium Calibration service involves realizing three melt plateau, three freeze plateau and two intercomparisons to



a reference cell. This takes a minimum of 15 days of laboratory time.

With our Standard Comparison service we perform one melt, one freeze and one intercomparison, the time to calibrate is less than the Premium Service and so the cost is lower. The uncertainties are still small, and suitable for all but the most demanding of Primary Laboratories.

Isotech UKAS Calibration Uncertainties (k=2)

Cell	Premium Calibration Service UKAS Schedule Note 4	Standard Calibration Service UKAS Schedule Note 5
Mercury	+/-0.22mK	+/-1mK
Gallium	+/-0.07mK	+/-1mK
Indium	+/-0.65mK	+/-2mK
Tin	+/-0.60mK	+/-2mK
Zinc	+/-0.90mK	+/-2mK
Aluminium	+/-1.1mK	+/-6mK
Silver	+/-2mK	+/-30mK

The latest schedule can be found on the Isotech website or at www.ukas.org.





Available Types									
Sealed Cells Open Cells									
Cells		Uncertainty	Metal Clad	Quartz Clad	Metal Clad	Quartz Clad			
Indium	156.5985°C	+/-0.65mk	17668MO	17668	17668MCO	17668QCO			
Tin	231.928°C	+/-0.60mk	17669MO	17669	17669MCO	17669QCO			
Zinc	419.527°C	+/-0.90mk	17671MO	17671	17671MCO	17671QCO			
Aluminium	660.323°C	+/-1.1mk	17672MO	17672	17672MCO	17672QCO			
Silver	961.78°C	+/-2mk	N/A	17673	N/A	17673QCO			
Copper	1084.62°C		N/A	17674	N/A	17674QCO			
Other points such as Lead and Antimony available. Please ask for details.									

Isotech cells are of the highest purity available. Open cells conform to CCT/2000-13. Sealed cells are sealed to one atmosphere with 6N pure argon at the freeze temperature.

Sealed Metal Sealed Quartz Resealable Metal Open Quartz ■ Convenience ■ Convenience ■ Pressure can be set ■ Pressure can be set by user by user ■ Protected Against ■ Protected Against Contamination and Contamination and ■ Requires vacuum and ■ Requires vacuum and Ambient Pressure **Ambient Pressure** gas flow system gas flow system Effects Effects ■ Easily Transportable ■ Transportable ■ Easily Transportable Between Labs Between Labs Between Labs Robust Can be disassembled ■ Robust ■ Thermally Closer to ITS-90 temperature ■ Sealed Construction with open port for gas supply

Cell baskets, complete with appropriate heat shunts and reflectors are available seperately. A carry case is included with Sealed Cells.

Nominal Dimensions			
Outside Dia. 50mm Inside Dia. 8mm Height* 270mm Metal Depth 200mm	Outside Dia. 50mm Inside Dia. 8mm Height* 275mm Metal Depth 200mm	Outside Dia. 50mm Inside Dia. 8mm Height* 270mm (+350mm Tube) Metal Depth 200mm	Outside Dia. 50mm Inside Dia. 8mm Height* In, Sn, Zn - 520mm Al, Ag, Cu - 610mm Metal Depth 200mm

^{*}The height is measured from the bottom of the flange wherever necessary, excludes sealing tip.



International Traceability

Certificates issued by Isotech are legally recognized and accepted not just in the UK but in many countries throughout the world.

Isotech has always invested heavily in, and attached great importance to its calibration laboratory which was first accredited in 1985.

Today the laboratory, known as NTPL is formally accredited by UKAS to ISO / IEC 17025:2005. Since 2008 NTPL UKAS Certificates have been licensed to bear the ILAC MRA mark.

ILAC International Laboratory Accreditation Cooperation

ILAC was formed to harmonize technical issues between accreditation bodies worldwide with the goal of breaking down international barriers, resulting in increased global trade.

This was implemented through a network of Mutual Recognition Arrangements (MRA) amongst accreditation bodies throughout the world.

Under these MRA's UKAS calibration certificates are recognised and accepted in over 70 countries

For more information on ILAC visit www.ilac.org

CERTIFICATE OF CALIBRATION

ISSUED BY: ISOTHERMAL TECHNOLOGY LIMITED.

DATE OF ISSUE: 2nd February 2009

CERTIFICATE NO: 09-01-123



Page 1of 6 Approved Signatory Name: Signature:



CUSTOMER: C.Columbus Calibration.

C<u>USTOMER ORDER</u>: 1492

ITL REFERENCE: 2810034

DESCRIPTION: Isotech Model 17401 Gallium Fixed Point Cell.

IDENTIFICATION: Ga 454

DATE OF CALIBRATION: From 21st January 2009 to 26th January 2009

BASIS OF CALIBRATION: The cell has been inter-compared to one of the Laboratory Reference

The temperature scale in use in this Laboratory is the International Temperature Scale of 1990

This laboratory is accredited in accordance with the recognised International Standard ISO/IEC 17025:2005. This accreditation demonstrates technical competence for a defined scope and the operation of a laboratory quality management system (refer joint ISO-ILAC-IAF Communiqué dated January 2009).

The Joint Communique is available on the ILAC website at www.ilac.org on the publications and resources page.

The Northern Temperature Primary Laboratory is the Calibration Laboratory of Isothermal Technology Limited

This certificate is issued in accordance with the laboratory accreditation requirements of the United Kingdom Accreditation Service. It provides traceability of measurement to recognized national standards and to units of measurement realized at the National Physical Laboratory or other recognized national standards laboratories. This certificate may not be reproduced other than in full, except with the prior written approval of the issuing recognized national standards laboratories.



Furnace Selection Guide

Isotech offers the widest range of metrology furnaces for the realisation of ITS-90 Fixed Points. All models can give very long plateau, in excess of ten hours as suggested in CCT/2000-13, "Optimal Realization of the Defining Points of the ITS-90..."

Dual Furnaces the no compromise choice

These furnaces use heatpipes to provide an essentially gradient free environment to melt and freeze the ITS-90 fixed points. These furnaces meet all the requirement of CCT/2000-13 and allow a uniformity of <10mK over the entire length of the fixed-point sample.

The second independent furnace is used to pre warm and anneal the thermometers being calibrated. This concept of heatpipe and second furnace for pre and post conditioning the thermometers in a single apparatus was developed from a concept of Dr Marcarino of IMGC, Italy.

Heat Pipe Furnaces

For those laboratories who already have furnaces for pre and post conditioning SPRTs we offer the range of furnaces in single, heatpipe only version.

Three Zone Furnaces

All heatpipes have a limited operating range, determined by fluid that flows inside the pipe. Furnaces without heatpipes can work over wider temperature ranges. Isotech offer two models of Three Zone Furnaces, one from 50°C to 700°C and one from 200°C to 1200°C. These furnaces use top and bottom guard heaters to minimise temperature gradients and also meet the requirement of "Optimal Realizations".

Single Zone Furnaces

Finally the range includes an economical single zone furnace for Indium, Tin and Zinc Cells and an Annealing Furnace for pre and post conditioning thermometers.

Plateau Lengths

CCT/2000-13 says that a plateau length of 10 or more hours is suitable for optimal realizations.

NIST in the US like to work with long plateaus whereas according to our UKAS procedure we should calibrate an SPRT 2 or 3 times using a new plateau each time.

Our apparatus has sufficient performance that the length of the plateau is dictated mainly by how close the set point of the apparatus is to the fixed point being realized.


Plateau lengths at the silver point of over 70 hours (3 days) have been achieved using our furnaces. From a practical point we normally work with one working day long plateaus, remelting the cell overnight ready for a new freeze the next day.

High Temperature Furnaces

To eliminate problems with noise and electrical safety from high earth leakage currents our high temperature furnaces operate from 110VAC. For operation from 230VAC the furnace can be provided with an internally mounted isolating transformer.







Furnaces **Dual and Heat Pipe**

- Essentially Gradient Free
- Simple to use
- Long Plateau Length

The Furnace Core

A heatpipe provides the ideal conditions for the creation and maintenance of freeze points from ITS-90. The core is essentially free from gradients meeting the recommendations of CCT/2000-13, "Optimal Realization of the Defining Points of the ITS-90..."

The heat pipe is designed so that the inner wall is not subject to thermal expansion stresses from the outer wall before the heat pipe reaches conduction temperature. The working fluid is permanently and safely sealed within the plasma-arc-welded enclosure.

Three temperature ranges are available

- Low Temperature 125°C to 250°C Water
- High Temperature 400°C to 1000°C Potassium
- Very High Temperature 500°C to 1090°C Sodium

An advanced proportional electronic control system with digital filtering controls the furnace temperature. Power feedback is used to stabilise against supply voltage changes.

Two entirely independent over-temperature safety circuits are provided.

Dual Furnaces

In addition to heat pipes described above the Dual Furnaces incorporate a second furnace which, because of its unique design, will safely (and without contamination) pre- and post-condition the thermometers.

To complete the apparatus, a further pre-warming tube (with a temperature approximately equal to that of the heat-pipe) made of a unique and gas-tight material, is provided, together with a storage rack for 4 thermometers.







Equalizing Block



Method of operation

The cell is melted, when melting is complete, the heatpipe temperature is readjusted to be 0.5°C below the freeze temperature of the cell. A cold rod introduced into the cell's re-entrant tube initiates the freeze, to give a plateau that will last for between 12 and 24 hours.

With the Dual Furnace the thermometers are removed from their storage rack and placed in the pre-conditioning furnace. The furnace is slowly heated to the Cell temperature.

The thermometers are protected from contamination by a slow air flux around them.

One by one the thermometers are transferred into the cell for 20 to 30 minutes for calibration and thence back to the conditioning furnace.

When all the thermometers have been calibrated, the conditioning furnace is slowly cooled back to 400°C whence the thermometers can safely be removed into room temperature.

Accessories

Accessories include equalizing blocks, a fan assembly to keep thermometer handles cool, a thermometer holder and internal and external isolating transformers.

Cooling Coil

The Potassium and Sodium models have a cooling coil in the lid with connections to circulate tap water to keep the furnace lid cool protecting the SPRT and reducing heat load into the lab.

The Isotech Medium Temperature Furnace is designed specifically to realize and maintain the freeze plateaux of Isotech Indium, Tin, Zinc and Aluminium Cells, for the calibration of thermometers on ITS-90. It can also be used with an insert, as an annealing facility of the highest order for SPRTs or as a comparison calibration facility.



Model	Temperature Range	Heatpipe	Cells	Conditioning Furnace	Equalizing Block
17707	125°C - 250°C	Water	In and Sn	Included	410-02-18
17702W	125°C - 250°C	Water	In and Sn	Heatpipe Only	410-02-18
17706	400°C - 1000°C	Potassium	Zn, Al, Ag	Included	420-02-15
17702P	400°C - 1000°C	Potassium	Zn, Al, Ag	Heatpipe Only	420-02-15
17705	500°C - 1090°C	Sodium	Al, Ag Cu	Included	420-02-15
17702S	500°C - 1090°C	Sodium	Al, Ag Cu	Heatpipe Only	420-02-15

Uncertainty <1mk (with cells)

Uniformity <10mk over length of fixed point sample

Control 0.1°C Resolution
Communications Included as standard

PC Interface Included as standard
Resolution 0.1 (Over Whole Range)

Core Size 52 x 432mm


Dimensions Height 960mm

Width 600mm

Depth 560mm

Weight Dual 119kg / Heatpipe 115kg





Furnaces **Low Temperature**

- Single Zone
- Aluminium Alloy Block
- Six to 12 Hour Plateau

The Isotech Low Temperature Fixed Point Furnace is designed specifically to realize and maintain the freeze plateaux of Isotech Indium, Tin and Zinc Fixed Point Cells, for calibration of thermometers on the International Temperature Scale of 1990.

The Low Temperature Furnace is a single-zone furnace.

The recommended procedure for establishing a freeze plateau requires operator attention until the plateau is realized. Following that, the Model 17701 Furnace will maintain the indium or the tin plateau, essentially automatically, for a period of 10 to 12 hours and the zinc plateau for 6 to 8 hours.

- The furnace core, into which the freeze-point cell is inserted, is of aluminium alloy, which provides a very low thermal gradient along the core length. The main furnace heater is of the parallel-tube design as used at NIST. A pre-warming tube is provided.
- An advanced proportioning electronic control system regulates furnace temperature, using a platinum resistance thermometer as sensing element. The controller may be calibrated in-situ using Freeze Point Cells as references.

Two entirely independent over-temperature safety devices are included. A dedicated (on-off) over-temperature control circuit provides active safety. A fusible link in the main power circuit provides passive safety.

3. The Low Temperature Furnace is completely selfcontained, castor mounted and requires no external supplies (except power).





Model

Temperature Range

Uncertainty

Control

Communications

Power

Core Size

Dimensions

ITL-M-17701

50°C to 500°C

<1mk (with cells)

0.1°C Resolution

Included as standard

1.5kW, 108-130

or 208-240VAC, 50/60Hz

54.7 x 420mm

Height 960mm Width 600mm

Depth 560mm

Weight 115kg

Accessories

411-01-11 Annealing Adaptor 824-01-00 Fan Assembly

How to order

ITL-M-17701 Low Temperature Furnace

Please specify voltage required





Furnaces Medium Temperature

- Wide Operating Range
- Three Zone Control
- Long Plateau Length

The Medium Temperature Furnace is of three zone design. In addition to the main temperature controlled zone there are guard heaters at the top and bottom of the block. These zones are controlled by differential temperature sensors which enable the furnace to operate with just small temperature differences along the whole length of the heated metal block. This is important when freezing cells, since the assumption made is that cells freeze in concentric shells. This is true only if there is a small temperature gradient along the furnace.

The substantial furnace core is machined from aluminum bronze.

The recommended procedure for establishing a freeze plateau requires operator attention until the plateau is realized. Following that, the Furnace will maintain the plateau essentially automatically for a period of 10 to 20 hours, (longer if the heat flux from the Cell minimised).



Equalizing Block



Fixed Points of: Indium 156.5985°C, Tin 231.928°C, Zinc 419.527°C, and Aluminium 660.323°C Active and Passive Safety Circuits, Equalizing Block for Comparison Calibration

Model ITL-M-17703

Temperature Range 50°C to 700°C
Uncertainty <1mk (with cells)

Control 0.1°C Resolution

Communications Included as standard

Power 3kW. 108-130 or 208-24

3kW, 108-130 or 208-240 VAC, 50/60Hz

Weight 115kg

Core Size 54.7 x 420mm

Dimensions Height 960mm Width 600mm Depth 560mm Accessories

420-02-18

824-01-00

411-01-11B

Aluminium Bronze Equalizing Block

Fan Assembly (to cool the


thermometer handle) Annealing Adaptor

How to order

ITL-M-17703 Medium Temperature Furnace

Please specify voltage required





Furnaces

3 Zone High Temperature

- Widest Operating Range
- Three Zone Control
- Long Plateau Length

This more recent addition to our long-established range of metrology furnaces offers an alternative for those who prefer 3-Zone furnaces to Heat-Pipe technology. The three zones create a controlled volume of constant temperature within the furnace in which High-Temperature Fixed Points such as Aluminum, Silver and Copper can be frozen and melted. Because High-Temperature thermometers can be easily contaminated by metallic vapors, great care has been taken to eliminate the use of metals throughout the calibration volume. The cell holder is made of alumina.

A ceramic equalizing block is available comprising a closed ended tube, alumina tubes to house the sensors being compared, and alumina powder to act as an equalizing media.

The sensor for the main controller is a mineral insulated type N thermocouple which has been found to be more stable than the type R thermocouple. In addition two slave controllers compensate for any temperature gradient along the furnace by eliminating any temperature difference that they sense.

There is a cooling coil in the lid with connections to circulate tap water to keep the furnace lid cool protecting the SPRT and reducing heat load into the lab. A flow of 0.5 to 1 litre per minute is required at temperatures above 700°C

This 3-Zone Furnace can be used for the realizations of Tin, Zinc, Aluminum, Silver, Gold and Copper points, or with an optional equalizing block used for annealing or comparison calibration.



Long plateaus from Fixed Point Cells Self-Tuning controller optimizes each Fixed Points performace 3 zones controlled to compensate for end loss to give a perfect profile

Model 465

Temperature Range 200°C to 1200°C

Uncertainty <1 to 2mk (with cells)

Control 0.1°C Resolution

Furnace Depth 500mm
Diameter 100mm

Communications Included as standard

Power 110VAC 50/60Hz 3kw or 230VAC 50/60Hz 3kw

with internal transformer

option

Dimensions

Height 960mm Width 600mm Depth 560mm Weight 115kg


Accessories

465-04-00 Cell holder assembly 465-02-06 Ceramic Equalizing Block

How to order

465 3 Zone Metrological Furnace





Furnaces **Annealing**

- Designed to pre-warm and anneal Standard Platinum Resistance Thermometers
- Maintenance Free Use
- Available with programmable controller with communications

The Annealing Furnace, model 414, is designed to heat, anneal and cool SPRTs (Standard Platinum Resistance Thermometers) prior to calibration. The temperature range of the Furnace - from ambient to 1000°C enables all types of SPRTs to be annealed.

One of the duties of a calibration laboratory manager is to ensure that the SPRTs used in the Laboratory are fully annealed and still within specification.

Just using the thermometers within the laboratory will cause work-hardening to take place within the platinum coil of the SPRT.

Therefore regular annealing is required to ensure the SPRTs are in an ideal condition.

In 1990 the then new temperature scale ITS-90 specified the use of SPRTs up to the Silver point (961.78°C). At these temperatures quartz is very porous and in reducing atmospheres the SPRTs can quickly become contaminated.

The Isotech Annealing Furnace offers a safe solution for those who wish to anneal SPRTs up to 1000°C.

To prevent contamination at high temperatures a constant flux of pre-heated air passes the SPRTs being annealed.

A comprehensive handbook accompanies the Furnace.

This Furnace is installed simply and requires no maintenance.



Model 414

Temperature Range Ambient to 1000°C Control 0.1°C Resolution

Furnace Depth 450mm
Diameter 50mm

Communications Included as standard

Power 110VAC 50/60Hz 3kw
or 230VAC 50/60Hz 3kw
with internal transformer

option

Dimensions

Height 800mm Width 400mm Depth 620mm Weight 40kg

How to order 414 Annealing Furnace



Introduction to SPRTs and Standard Thermocouples

The **ITS-90** specifies the use of platinum resistance thermometers over the range -259°C to 962°C

Between the triple point of equilibrium hydrogen (13,8033 K) and the freezing point of silver (961,78°C) T_{90} is defined by means of platinum resistance thermometers calibrated at specified sets of defining fixed points and using specified interpolation procedures.

And

An acceptable platinum resistance thermometer must be made from pure, strain-free platinum, and it must satisfy at least one of the following two relations:

$$W (29,7646^{\circ}C) \le 1,118 \ 07$$
 (8a)
 $W (-38,8344^{\circ}C) \le 0,844 \ 235$ (8b)

An acceptable platinum resistance thermometer that is to be used up to the freezing point of silver must also satisfy the relation:

$$W(961,78^{\circ}C) \le 4,2844 \tag{8c}$$

In practise Standard Platinum Resistance Thermometers, SPRTs, are constructed to cover sub ranges of the ITS-90 and SPRTs are available in different construction types.

Isotech offer the 670 family as SPRTs recommended for Primary Applications and the 909 Family for Secondary Laboratories.

These families span from -200°C to 670°C, for higher temperatures, up to 961.78°C the freezing point of Silver Isotech offer the 96178 HTSPRT.

Standard Thermocouples

Whilst no longer a part of the temperature scale thermocouples are widely used in calibration laboratories. Isotech can supply Standard Thermocouples to 1600°C, either in platinum / platinum rhodium or platinum /gold materials.

The 670 Family

Ultra Stable SPRTs - The 670SQ Range

This new quartz sheathed SPRT range from Isotech is the ultimate SPRT for the most exacting measurements over the range of -200°C to 670°C. The same ultra stable element is now available in metal sheaths.

The Model 670SH covers -80°C to 670°C The Model 670SL covers -200°C to 165°C

909 Family

Working Standards - The 909 Range In addition to our popular quartz sheathed 909 SPRT covering the temperature range -200°C to 670°C. Isotech have introduced two new metal sheathed versions for 2007.

The **909H** works from -80°C to 670°C and can be provided with either 25.5 Ohm or 100 Ohm Ro to ITS-90.

The **909L** works from -200°C to 165°C and also is available with Ro 25.5 or 100 Ohms to ITS-90.

UKAS Calibration Options

All of the SPRTs described on this datasheet can be accompanied by one of three UKAS Calibration options.

- 1. **By comparison**, accuracies of just a few milliKelvins, ideal for the 95 Range.
- 2. **Standard Fixed Point Calibration**, suitable for most SPRTs including the 909 Range.
- Premium Fixed Point Calibration, suitable only for most stable SPRTs such as the 670 Range and the 96178

Thermocouples

Model 1600 Platinum / Platinum Rhodium Available as Type R or Type S these thermocouples are housed in a 99.7% recrystallized alumina sheath, 300 or 600 mm long and can be used to 1600°C


Platinum / Gold Thermocouple

This model offers smaller uncertainties than Type R or S using only pure metals in the construction. An economical alternative to HTSPRTs.

http://www.isotech.co.uk

SPRT Uncertainties -Refer to page 17 for details of calibration uncertainties





Primary SPRT **670 Family**

- Useable Range -200°C to 670 °C
- 25.5 Ohm SPRT
- Outstanding Performance

The 670SQ is our latest thermometer, to be specifically designed to give optimum performance up to the aluminium point. Its construction permits the four internal platinum lead wires to expand and contract in the same manner as those of silver-point thermometers. The all-quartz construction of the support members gives the most stable performance with minimal drift, and a unique platinum radiation shield prevents heat radiating up the inside of the sheath.

The temperature range and design of this new unit means that we can now offer 25.5 Ohm (Ro) and 100 Ohm (Ro). The construction, including the coiled sensing element, heat-shunt baffles and light scattering barriers, creates a thermometer of unsurpassed stability.

Because the 670SQ goes beyond the temperature range of oxide growth to the level at which the oxide dissociates, the 670 is filled with a unique argon/oxygen mixture. A 2.5 metre length of low thermal EMF, high temperature, screened cable is connected in the handle, via a strain-relieving transition, to the all pure platinum construction of the thermometer.

Gold-plated U-shaped terminals complete the cable construction, and the 670SQ is delivered in an elegant soft lined carry-case of our own design. A 670SQ is supplied only after a stabilising process which is complete when the reproducibility of RTPW is within 0.0005°C after excursions to the extremes of its temperature range. Values of RTPW and Wga are routinely provided with the 670SQ.

The 670SQ can be supplied with RTPW and Wga only or with full UKAS calibration. "With calibration" means that you will get an Internationally accepted Fixed Point calibration. For best accuracy, recommended maximum measuring currents for the 670SQ are 1mA for the 25.5Q (Ro) and 0.5mA for the 100Q (Ro).

A comprehensive handbook and tutorial will help you get the very best performance and stability from your 670SQ.

The 670SQ 650mm long is our recommended SPRT offering ultra stability, and has superior vibration, shock, immersion and self heating characteristics. From the success of the original Model 670 SPRTs we have introduced new models into the 670 range offering metal sheathed and low temperature models.



Super Stable Standard Platinum Resistance Thermometer

Models 670SQ, 670SH, 670SL

Measuring Range -200°C to 670°C

Nominal Resistance 25.5Ω Ro or 100Ω Ro

Resistance Ratio Wga>1.11807

as required by ITS-90

Sensitivity $0.1\Omega / ^{\circ}C (25.5\Omega)$

0.4Ω / °C (100Ω)

Long term drift from 0.001°C / year depending

on use

How to Order

Model 670SQ, 670SH, 670SL / 25.5 or Model 670SQ, 670SH / 100

State "with UKAS Calibration" or "without UKAS Calibration".



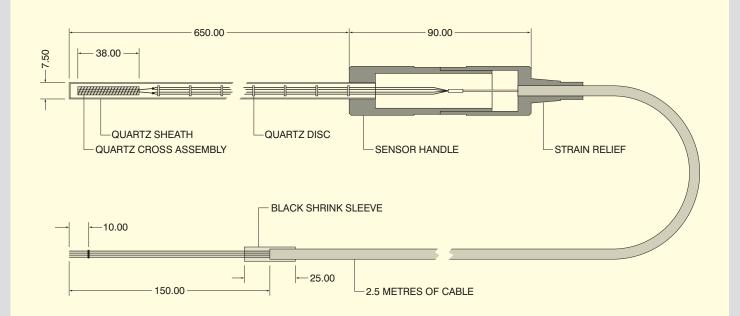
Whilst metal sheathed thermometers appear more robust than the quartz glass models it should be noted that ALL SPRTs are fragile devices and must be handled with care. Quartz glass thermometers have the advantage that the internal components are visible and can be inspected and continue to be our recommended models.

The low temperature models have excellent immersion characteristics and a significant cost saving when compared to the higher temperature models.

Having selected the finest cells and apparatus select Isotech SPRTs, with over thirty years experience of manufacturing platinum resistance thermometers it is not surprising we have developed the finest standard thermometers.

Our preferred standards in our UKAS lab are the 670SQ for up to 660°C and the 96178/0.25 for use up to the silver point, 962°C.

Benefits to your laboratory, ultra stability, best SPRT vibration and shock resistance, best immersion characteristics, low self heating, longer life and less contamination.



Model	Range (°C)	Ro (Ohms)	Sheath	Diameter	Length	Sensing Length	Comments
670SQ	-200 to 670	25.5	Quartz	7.5mm	650mm or 480mm	35mm	Recommended for wide range use in the Primary Laboratory
670SQ	-200 to 550	100	Quartz	7.5mm	650mm or 480mm	35mm	100 Ohm version
670SH	-80 to 670	25.5	Metal	6mm	650mm or 480mm	35mm	Metal sheathed high temperature model
670SH	-80 to 550	100	Metal	6mm	650mm or 480mm	35mm	100 Ohm version
670SL	-200 to 165	25.5	Metal	6mm	480mm	35mm	Metal sheathed low temperature model



SPRT Calibration with ITS-90 Fixed Points: Premium Service ISOTECH UKAS Calibration Uncertainties (k=2)

Suitable only for Isotech 670SQ Models or other Primary Standard SPRTS of similar stability

Fixed Point	°C	Range 1	Range 2	Range 3	Range 4	Range 5	Range 6¹
			Ту	pical Uncert	ainties ±		
TP Argon ²	-189.3442		1mK	1mK	2mK	2mK	
TP Mercury	-38.8344	0.6mK	1mK	1mK	1mK	2mK	
TP Water	0.01	0.5mK	1mK	1mK	1mK	2mK	4mK
MP Gallium	29.7646	0.6mK					
FP Indium	156.5985		1mK	1mK			
FP Tin	231.928			1mK	1mK	2mK	4mK
FP Zinc	419.527				1.2mK	2mK	4mK
FP Aluminium	660.323					2mK	4mK


Note: TP = Triple Point MP = Melting Point FP = Freezing Point <math>BP = Boiling Point

Note: The 100Ω 670 has a maximum temperature of 550°C and so cannot be UKAS certified over Range 4. Please contact Isotech if calibration is required above Zinc.

Table shows Premium Calibration Service, Standard Service is also available, see page 17.







Silver Point SPRT Model 96178



- Unique Aspirated Design
- High Stability
- Ultra High Purity Quartz

Isotech has produced over 200 high temperature thermometers which have been sold world-wide for use up to the silver point. As a consequence of our predelivery testing alone we have probably made more silver point calibrations than anyone else in the world.

No one fully appreciates all the mechanisms at work when a coil of pure platinum wire inside a quartz envelope is taken to 1000°C and back. However, endless hours of study at National and International level, plus our own significant work at Isotech, have enabled us to design, build and test a superior Silver-Point Thermometer. This, we feel, is a significant contribution to better high temperature calibration.

First, the 96178 can breathe, a valve in the handle can be opened to allow oxygen depleted or moist air to escape from inside the sheath and replacement by fresh air containing 20% oxygen. The valve is normally opened at elevated temperatures and closed to prevent moisture ingress before water triple point measurements are performed.

Second, the 96178 is the only thermometer ever designed with platinum heat radiation shields built into the sheath, to prevent heat radiating up inside the sheath.

Third, a new ultra pure quartz, developed for the semiconductor industry at a cost of between 20 and 30 million pounds, has been adopted for use in the construction of the 96178. This new thermometer exemplifies our commitment to achieve the highest possible quality and minimum of contamination.

How the thermometer is handled is most important for its stability and a purchaser will receive a comprehensive manual and tutorial with each 96178.

Under some circumstances, provided the interior of the thermometer is undamaged we can replace the outer quartz sheath. Please consult us if a replacement is required.

To exploit fully the accuracy of the 96178, a user will need a furnace for warming and annealing the thermometer as well as one to house the silver-point/aluminum-point cells.

A Dual Calibration Furnace from Isotech combines these two features together with all the special accessories and handling know-how we have discovered.

Model No 96178

Temperature Range 0°C to 1000°C

Resistance Value $Ro = 0.25\Omega$ (others to special request)

Resistance Ratio Wga>1.11807

Dimensions Length 650mm

Diameter 7.5mm

Drift during use

a. Smallest When taken to 970°C slowly over 1 to 2

hours and cooled slowly again (overnight) to 450°C, the triple point of water resistance will repeat to better than a temperature

equivalent of 0.0005°C.

b. Largest When thermally shocked from 970°C to 20°C

the triple point of water resistance will increase by a temperature-equivalent of up to 35mK; this is mostly recoverable upon annealing at 650°C for a few hours and then

cooling slowly (overnight) to 450°C.

Long term drift Most changes occur during heating and

cooling. If this process is done carefully, long term stabilities of a few mK per year can be expected, with reproducibility at the silver

point of 3 to 5 mK.

How to order

Model 96178/0.25

State "with UKAS calibration" or "without UKAS calibration".

Refer to introduction for Calibration Uncertainties.



Isotech Note

Why choose 0.25Ω for HTSPRTs?

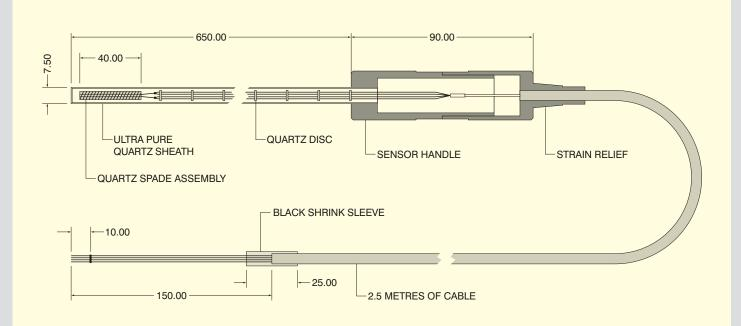
Note1: It is necessary to make the former on which the platinum is wound of high-purity quartz. Even quartz does not provide absolute isolation at the high temperature end of the range. The former, or mandrel, is thus a shunt resistance across the platinum winding, and because of the uncertainty of the contacts between platinum and quartz, it is uncertain and unstable in magnitude. The practical solution is to reduce the element resistance so that the shunt resistance produces a smaller network effect. For example, for a 25.5Ω thermometer, suppose that the shunt resistance were 20 $M\Omega.$ Then the network resistance is 25.499967 Ω . But we require measurement assurance of better than 1 part per million, so this won't do, even if the shunt were a constant (calibratable) value, which it is not. For a 0.25Ω thermometer, a 20 M Ω shunt gives a network resistance of 0.24999997 Ω , which is tolerable. The cost, and there is a cost, is increased difficulty on the electrical measurement side, particularly in the face of noise, which is present at high temperatures.

Note2: Gases, like Iron, Chromium, Nickel under reducing conditions, can penetrate the quartz sheath and poison the platinum.


It is necessary to purchase not only the 96178, but items such as the Dual Furnace to ensure that your high temperature thermometer does not become contaminated.

Only Isotech offers a comprehensive solution to the measurement and use High Temperature Thermometry.

Note3: Our know-how and expertise in the field of High Temperature Thermometry has been written down and is available in the Isotech Journal of Thermometry.







- Three Stem Lengths
- Wide Operating Range
- Proven Design

This economically-priced Standard Platinum Resistance Thermometer, Model 909, is the workhorse of calibration laboratories all over the world. During 2007 we reviewed our range of SPRTs and now have new models in the 909 family, the 909L and 909H. The wide temperature ranges and economic pricing make this thermometer ideal for the secondary laboratory. For smaller uncertainties to suit the Primary Laboratory refer to the Model 670 SPRTs.

The resistance element is of pure platinum, coiled and mounted in a strain free construction. The former is of pure alumina material and all parts have been pre-aged to eliminate contamination and strain. All joints are welded to minimize resistance changes. The leads are brought to a handle assembly where they are connected to a low loss cable, 2M long and screened.

The 909Q has a quartz sheath while the 909L and 909H have metal sheaths. Whilst metal sheathed thermometers appear more robust than the quartz glass models it should be noted that ALL SPRTs are fragile devices and must be handled with care.

Three thermometer lengths are available, standard length 480mm, extra length 550mm or maximum length 600mm.

Quartz glass thermometers have the advantage that the internal components are visible and can be inspected and continue to be our recommended models. The low temperature models have excellent immersion characteristics and a significant cost saving when compared to the higher temperature models.

The Model 909 is supplied with a calibration certificate giving RTPW and Wga. Alternatively we can provide a complete UKAS calibration certificate, see table opposite. For transportation and storage the Model 909 is supplied in its own attractive carrying case.

Working SPRTs 909 Family



Model 909

R_{TPW} 25.5Ω 100Ω Nominal Resistance 25.5Ω at 0°C 100Ω

Recommended

Max. Current mA 1 0.5

Nominal Sensitivity $0.1 \Omega/^{\circ}C$ $0.4 \Omega/^{\circ}C$

Resistance Ratio Wga>1.11807 as required by ITS-90

Self-heating 1mK / 25 microwatts

Stability Depends upon the temperature range of use. Typical annual stability,

see the table on the next page.

Internal leads 4 wire-platinum

External Leads Silver-plated multi-strand wires in a

low-loss insulation cable terminating

in gold-plated terminals.

How to Order

Model 909 Specify model, resistance and length. State with UKAS Calibration or without UKAS Calibration. at Fixed Points or by Comparison.



SPRT Calibration with ITS-90 Fixed Points: Standard Service ISOTECH UKAS Calibration Uncertainties (k=2)

Suitable for Isotech 909 Family of SPRTs

Fixed Point	°C	Range 1	Range 2	Range 3	Range 4	Range 5
			Турі	cal Uncertainties	±	
BP Nitrogen	-195.798		10mK	10mK	10mK	10mK
TP Mercury	-38.8344	2mK	2mK	2mK	2mK	5mK
TP Water	0.01	1mK	1mK	1mK	2mK	5mK
MP Gallium	29.7646	2mK				
FP Indium	156.5985		3mK	3mK		
FP Tin	231.928			3.5mK	3.5mK	5mK
FP Zinc	419.527				3.5mK	5mK
FP Aluminium	660.323					10mK
					The latest sched	lule la

The latest schedule can be found on the Isotech website or at www.ukas.org.



Note: TP = Triple Point $MP = Melting Point \\ FP = Freezing Point <math>BP = Boiling Point$

Note: The 100Ω 909 has a maximum temperature of 550°C and so cannot be UKAS certified over Range 4. Please contact Isotech if calibration is required above Zinc.

Model	Range (°C)	Ratio Wga	Outer Sheath	Construction	Nominal Diameter	Stem Length	Sensor Length	Notes
909Q 25.5Ω	-200 to 670	>1.11807	Quartz	Sealed with dry oxygen / argon mix	7.5mm	480mm 550mm 600mm	65mm	Isotech recommended secondary standard SPRT
909Q 100Ω	-200 to 550	>1.11807	Quartz	Sealed with dry oxygen / argon mix	7.5mm	480mm 550mm 600mm	65mm	100 Ohm secondary standard SPRT
909H 25.5Ω	-80 to 670	>1.11807	Metal	Sealed	6mm	480mm 550mm 600mm	65mm	Internal alumina tube protects sensor from contamination
909H 100Ω	-80 to 550	>1.11807	Metal	Sealed	6mm	480mm 550mm 600mm	65mm	Internal alumina tube protects sensor from contamination
909L 25.5Ω	-200 to 165	>1.11807	Metal	Sealed with dry oxygen / argon mix	6mm	480mm 550mm 600mm	65mm	Optimised for low temperatures, less stem conduction due to internal construction
909L 100Ω	-200 to 165	>1.11807	Metal	Sealed with dry oxygen / argon mix	6mm	480mm 550mm 600mm	65mm	Optimised for low temperatures, less stem conduction due to internal construction



Introduction to Standard Thermocouples

■ Thermocouples

Isotech Model 1600 Platinum / Platinum Rhodium Available as Type R or Type S these thermocouples are housed in a 99.7% recrystallized alumina sheath, 300 or 600 mm long and can be used to 1600°C.

Isotech Gold / Platinum Thermocouple

This model offers smaller uncertainties than Type R or S using only pure metals in the construction and can be considered as an alternative to HTSPRTs.

NPL Platinum / Palladium Thermocouple

This model manufactured by the National Physical Laboratory (NPL) was developed to operate reliably and accurately to 1500°C and offers superior stability to conventional platinum / platinum rhodium thermocouples. They now can be purchased from Isotech, with NPL calibration (UKAS) with an uncertainty of $\pm 0.2^{\circ}\text{C}$, from 0°C to 1100°C rising linearly to $\pm 0.55^{\circ}\text{C}$ at 1330°C or $\pm 0.7^{\circ}\text{C}$ at 1500°C.

Fixed Point Calibration at the National Physical Laboratory (NPL)



For lower uncertainty calibration Isotech can supply the Model 1600 with ISO 17025 (UKAS) accredited fixed point calibration

up to 1330°C or even 1500°C benefiting from NPL's newly developed high temperature metal-carbon eutectic fixed points. The uncertainty is then $\pm 0.3^{\circ}$ C to 1100°C rising to $\pm 0.55^{\circ}$ C at 1330°C or $\pm 0.7^{\circ}$ C at 1492°C. The fixed points used are Zinc, Silver and the eutectic point of either Cobalt-Carbon or Palladium-Carbon alloys.

The Platinum/Gold Thermocouple can be supplied calibrated with uncertainties of $\pm 0.07^{\circ}$ C from 0°C to 400°C and $\pm 0.05^{\circ}$ C from 400°C to 1000°C using the fixed points of Zinc, Aluminium and Silver.

These calibrations are performed by NPL who established the world-first ISO 17025 (UKAS) accredited calibration services using metal-carbon eutectic fixed-point cells.

www.npl.co.uk/temperature-humidity

■ Calibration Options

Comparison Calibration


The Model 1600 includes UKAS calibration to 1100°C,



with options to extend this to 1200°C or 1300°C. The thermocouples are calibrated using comparison techniques in the Isotech 877 Furnace. Uncertainties for models with a cold junction (recommended) are ±0.7°C to 1100°C.







Thermocouple Standards Platinum / Palladium

- Superior stability to Platinum / Platinum Rhodium
- Very Low Uncertainties
- Use to 1500°C

These Platinum / Palladium Thermocouples (Pt/Pd) are manufactured by the National Physical Laboratory (NPL)



who have developed a novel physical mechanism which mitigates the mechanical stresses caused by the different

thermal expansion of Pt and Pd wires. This dispenses with the fragile coil conventionally used with this type of thermocouple.

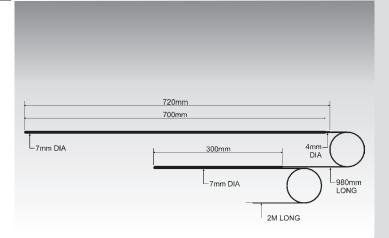
Platinum / Palladium thermocouples are more costly than Platinum / Platinum Rhodium types but benefit from superior performance, both in terms of stability (less decalibration) and accuracy.

Gold / Platinum Thermocouples (Au/Pt) offer the best performance but are limited to a maximum temperature of 1000°C.

These Pt/Pd thermocouples offer lower drift than Platinum / Platinum Rhodium (Pt/Pt-Rh) and with higher operating temperatures than Au/Pt. They are suitable for a range of applications including transfer standards.

In addition to developing the novel structural design along with new annealing and construction procedures NPL have established the world's first ISO 17025 (UKAS) accredited calibration services using metal-carbon eutectic fixed point cells.

We are pleased to be able to offer the NPL Pt/Pd thermocouple with calibration alongside our own Pt/Pt-Rh and Au/Pt Standards.



Temperature Range

0 to 1500°C

Sheath Materials Measuring Junction 4mm x 710mm, fits into a removable 7mm x 700 mm protective outer ceramic sheath

Reference Junction

Enclosed in a Quartz Sheath

Applicable Standard

IEC 62460 Edition 1.0

How To Order

Model Type: NPL Pt/Pd Thermocouple


Includes UKAS Calibration, specify range from either:

0°C to 1100°C Uncertainty of ±0.2°C Calibrated at Fixed Points Zn, Ag and Cu

 0°C to 1330°C Uncertainty of $\pm 0.2^{\circ}\text{C}$ from 0°C to 1100°C rising linearly to $\pm 0.55^{\circ}\text{C}$ at 1330°C Calibrated at Fixed Points Zn, Ag and Co-C

 0° C to 1500°C Uncertainty of $\pm 0.2^{\circ}$ C from 0°C to 1100°C rising linearly to $\pm 0.7^{\circ}$ C at 1500°C Calibrated at Fixed Points Zn, Ag and Pd-C





Thermocouple Standards Platinum / Platinum Rhodium

- Type R and Type S
- Gas Tight Assembly
- Premium Grade Wire

The Isothermal range of Thermocouple Standards are the result of many years development. The type R and S standards will cover the range from 0°C to 1600°C.

The measuring assembly comprises a 7mm x 300mm or 600mm gas tight 99.7% recrystallized alumina sheath inside which is a 2.5mm diameter twin bore tube holding the thermocouple.

The inner 2.5mm assembly is removable since some calibration laboratories will only accept fine bore tubed thermocouples and some applications require fine bore tubing.

The covered noble metal thermocouple wire connects the measuring sheath to the reference sheath which is a 4.5mm x 250mm stainless steel sheath suitable for referencing in a 0°C reference system. Two thermo electrically free multistrand copper wires (teflon coated) connect the thermocouple to the voltage measuring device.

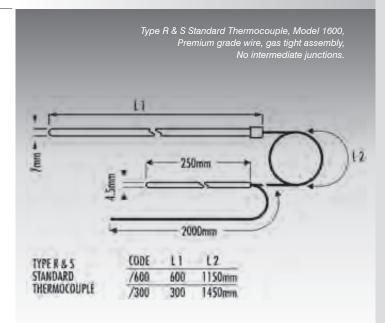
The thermocouple material is continuous from the hot or measuring junction to the cold, or referencing junction.

Calibration

The 1600 is supplied with a certificate giving the error between the ideal value and the actual emf of the thermocouple at the gold point. For types R and S thermocouples, manufacturing tolerances are small and, therefore, the use of a standard reference table is particularly apt. A few calibration points, only, are required to determine the small differences between the characteristics of an individual thermocouple and the standard reference table. As an example of consistency, 48 Isotech thermocouples calibrated at NPL, had a standard deviation of the differences from the reference table value at the gold point $(11, 364\mu\text{V})$ of only $7\mu\text{V}$, equivalent to about 0.5°C .

Thermocouple characteristics are sufficiently smooth to allow interpolation of deviations from the reference table to be carried out over fairly wide temperature spans without introducing unacceptable errors. Isotech can offer a 4-point UKAS calibration for temperatures up to 1100°C (supplied as standard), a 6 point UKAS calibration up to 1300°C with the option of a table of millivolts to degrees Celsius in 10°C steps or, alternatively, arrange for an NPL calibration at fixed points, see page 36.

Please contact Isotech to obtain current prices for calibration.



Also available without the physical cold junction - Specify No Cold Junction (NCJ).

Model 1600

Hot Sheath

Temperature Range 0°C to 1600°C (R or S)

Response Time 5 minutes

Hot Junction see diagram

Dimensions

Connecting Cable see diagram

Cold Junction 250mm long x 4.5 diameter

Copper Extension Wires 2000mm

Immersion100mm min.Case DimensionsHeight 65mm

Width 710mm Depth 165mm Gross Weight 900g

Feature Removeable inner assembly

The standard thermocouple described can be supplied in the following noble metal combinations

TYPE R: Platinum vs Platinum 13% Rhodium TYPE S: Platinum vs Platinum 10% Rhodium

How to order

Model 1600 Type R/300

Model 1600 Type R/600


Model 1600 Type S/300

Model 1600 Type S/600

If cold junction not required, specify NCJ.

UKAS calibration is included





Thermocouple Standards Gold / Platinum

- Pure Metal Construction
- Best Homogeneity
- Alternative to HTSPRTs

Since 1995 Isotech have been producing various designs of special Au/Pt, Pt/Pd, Pd/Au thermocouples for researchers. From our experience we can now offer the most popular of these, the Au/Pt thermocouple in a standard form.


All wires are 99.999+% pure and are fully annealed according to the recommendations of McLaren. Assembly also follows his prescriptions which have never been bettered.

After final assembly and annealing the Au/Pt thermocouples will conform to IEC 62460, Edition 1 2008-07.

For the smallest uncertainties we calibrate the thermocouple at the Zinc, Aluminium and Silver Fixed Points.

We achieve these results because:

- 1. All materials are selected for their purity and high quality.
- 2. All parts are pre-aged and annealed prior to construction.
- 3. The construction allows for differential expansion of the Gold and the Platinum by having a coil of platinum bridge the two thermo elements at their measuring junction.
- 4. There are no joins between the measuring and reference junctions.
- 5. The reference junction is also researched and we use thermally pure copper wire of selected diameter which has been pre-annealed in inert gas to maintain the accuracy of the measuring junction.



- 6. The reference junction needs to be placed in an accurate reference system such as a Water Triple Point Cell or an Isotech ice point reference.
- An article describing in detail the construction, handling and operation of the thermocouple is provided free with each unit.

Temperature Range

Sheath materials Measuring Junction Reference Junction

Thermo-element Purities Platinum

Gold Calibration

Options

0°C to 1000°C

Quartz

Stainless Steel

99.999% Pure 99.999% Pure

Isotech Traceable Calibration at Zinc, Aluminium and Silver Fixed

Points.

NPL: Fixed Point Calibration: Calibrated at Fixed Points of Zn, Al and Ag (UKAS)

Uncertainty: 0 - 400°C ±0.07°C 400 - 1000°C ±0.05°C

Dimensions

Refer to diagram

Carrying Case

Included as standard

How to order

Model type: Au/Pt Thermocouple

Including emf vs. temperature traceable calibration certificate and carrying case.



Precision Thermometry Bridges

Isotech have a range of innovative precision thermometers to match the calibration requirements of all labs, from most demanding of National Metrology Institutes through to the needs of those calibrating industrial sensors.

Precision Thermometry Bridges

The microK instruments and the matching microK channel expander can be used with the best of Standard Platinum Resistance Thermometers, Thermistors and Thermocouples with uncertainties of better than 0.0001°C.

The microK family has unrivalled convenience and flexibility with performance that was previously only attainable with the best of the AC Resistance Bridges.

Precision Thermometers

This range includes two high accuracy bench top thermometers. The TTI-22 offer performance to 1mK at a ground breaking new price. The milliK can be used with SPRTs, PRTs, Thermistors, Thermocouples and Current Transmitters.



Selection	Guide						
Model Precision T	SPRTs hermome		Thermistors es	Thermocouples	Accuracy at 0°C	Application	Features
70	п	п	•	•	0.017ppm	Primary	Three Input Channels Touch Screen Adjustable Current
125	п		•	•	0.03ppm	Primary	Source Keep Warm Currents Touch Screen
250					0.06ppm	Secondary	Touch Screen
microK 500	п	п			0.125ppm	Secondary	
Precision T	hermome	ters					
milliK					0.003°C	Secondary	Current Input
TTI-22					0.001°C	Secondary	Sets new Standard for Price to Performance
Scanners							
microsKann	er					Add up to 90 Plug and Play	Channels to microK family y Operation
Model 954						8 Channel PF TTI-7 PLUS	RT Switch for TTI-22 and
Model 958						8 Channel Th TTI-22 and T	nermocouple Switch for TI-7 PLUS



Resistors

To enable the smallest of measurements Standard Resistors are used, and in the Primary Lab these resistors require to be kept at a precise and constant temperature. Isotech can supply and calibrate Standard Resistors to uncertainties less than 0.08ppm.




RBC: Resistance Bridge Calibrator

The RBC is designed for quick and simple, in-house calibrations of AC and DC thermometry bridges, with an accuracy of better than 0.1 ppm at 100 Ω . The calibrators are supported by software for analysis of the results.



http://www.isotech.co.uk





Precision Thermometer microK

- Ratio Accuracy to <0.02ppm (20ppb) with Zero Drift
- SPRTs, PRTs, RTDs, Thermistors and Thermocouples
- Reliable 21st Century 100% Solid State Design

The microK family of precision thermometry bridges use a completely new measurement technique to achieve accuracies to better than 0.02ppm.

There are four models to suit all levels of temperature metrology from National Measurement Institutes to those wanting a solution to make low uncertainty temperature measurements in a range of applications.

In addition to making the best resistance measurements, the microK makes high accuracy thermocouple measurements with a voltage uncertainty of <0.25 μ V. The microK can be used with all standard thermometer types including SPRTs, Standard Thermocouples, Industrial PRTS and thermistors.

First introduced in 2006 the microK is rapidly becomming the instrument of choice at the world's leading NMIs and many commercial laboratories. All microK models now include IEEE-488 General Purpose Interface Bus as well as RS232 and USB. The microK 70 and microK 125 also feature an Ethernet port and can be monitored and controlled across a LAN.

Performance by Design - Drift Free

"Performance by Design" was the mantra and passion behind the development of the microK. On Day 1 a decision was made, "no tweak pots" (such as used on AC Bridges to correct for flux leakage), no software adjustment, no "self-calibration" but performance by design. The microK achieves its resistance ratio accuracy by design, not adjustment and is uniquely drift free.



Unequalled combination of accuracy, stability and versatility.

To be clear, as a ratio bridge the microK is drift free. This is a benefit of the substitution topology used and provides one of the microK's most exciting features, it is inherently drift free.

It doesn't have compensation or adjustment circuits, it doesn't have software offsets, it doesn't self-calibrate, it never needs adjusting, never needs a service engineer, in ratio measurement it is drift free by design.

For more details read, "Using a Substitution Measurement Topology to Eliminate the Effect of Common Mode Errors in Resistance Measurements used in Temperature Metrology" available on the Isotech Website which also explains why the performance of the microK is superior to DC potentiometric instruments.

Accuracy

Model	Ratio Accuracy	Accuracy (Whole Range)
	ppm*	ppm
microK 70	0.017	0.07
microK 125	0.03	0.125
microK 250	0.06	0.25
microK 500	0.125	0.5

^{*} At Ratio: 0.95 to 1.05

Key Features

■ Resistance Thermometry

- $0.1\Omega,\,0.25\Omega,\,1\Omega,\,10\Omega,\,25.5\Omega,\,100\Omega$ SPRTs
- Industrial PRTs
- Thermistors

■ Voltage Measurement

 Laboratory Standards: Platinum / Rhodium, Platinum / Gold and Base Metal, Accuracy to 0.25µV

■ Display Modes

- Numeric and Graphical
- Ratio, Resistance, Voltage, °C, °F, K

■ Stable

- ZERO drift in ratio measurement

■ Three Input Channels

Best Practice Ready

- Expandable to 92

■ Ease of Use

- Intuitive Touch Screen Operation,
 Store all Standard Thermometer and
 Standard Resistors internally
- Log to internal memory or USB Memory Drive

■ Reliable

21st Century Solid State Design, no moving parts



Performance by Design - More Advantages

In making ratio measurements other benefits by design include:-

■ Zero Hysteresis

There is no hysteresis effect by design

■ Zero Channel to Channel Variation

Even with a microsKanner, as the channel expander duplicates the front end of the microK for each input rather than just being a switch box

■ Zero Temperature Coefficient

Temperature Coefficient is 0ppm/°C, another benefit of the substitution technique. No need for warm up or stabilisation periods.

Complete Line Frequency Rejection
 Total rejection of 50 and 60Hz line frequency

Thermocouple Measurements

When used with an external 0°C cold junction reference unit (or by measuring the junction temperature with a PRT on another channel) the microK can be used for low uncertainty precision thermocouple measurements. The microK is designed for ALL the thermometer types used in a laboratory including Standard Thermocouples. The voltage uncertainty is 0.25µV, equivalent to 0.01°C for a Platinum / Gold thermocouple at 1000°C.

Keep Warm Currents

The microK includes keep-warm current sources to maintain the power in a PRT when it is not being measured, eliminating uncertainty resulting from power coefficients. Each channel, whether on the microK or a microsKanner can be individually programmed.

Zero Current Resistance

The microK was the first Bridge to have the ability to automatically compute and display the zero current resistance with no manual correction, this feature is available on the microK 70 and 125 models.

Low Noise

Learn more

Download the 12 page brochure at www.isotech.co.uk/microk

The new ADC, together with the low noise pre-amplifiers used in the microK, means you achieve a lower measurement uncertainty in a shorter time.

Parallel Processing Technology

The microK 70 and 125 incorporate additional technology (compared to the micro 250 and 500) to deliver superior performance for the Primary Laboratory. A new technique of Analogue Parallel Processing is used to lower noise to a level that previously could only be achieved by the best AC Bridges. These models also feature an Ethernet port

ADC

The microK realises its superior linearity and low noise through a number of novel approaches, including a new noise reduction technique, new solid state switching, new guarding arrangements and a sophisticated substitution topology to achieve zero drift.



Technology Applied





microK Universal Specifications

Accuracy -Voltage uncertainty:

Range 0-20mV 250nV. Equivalent to 0.01°C **Thermocouples**

for Gold Platinum thermocouples at 1000 °C

Measurement Time (Per Channel)

Resistance: <2s (1s using the RS232 or

GPIB interface)

Voltage: <1s (0.5s using the RS232 or

GPIB interface)

Temperature PRTs: ITS-90, Callendar-van

Conversions Dusen. Thermocouples: IEC584-1 1995 (B, E,

J, K, N, R, S, T), L and gold-platinum.

Thermistors: Steinhart-Hart

Cable Length Limited to 10Ω per core and 10nF shunt

capacitance (equivalent to 100m of RG58

coaxial cable)

Cable Pod^TM connector accepting: **Input Connectors**

4mm plugs, spades or bare wires

Contact material: gold plated tellurium copper

Interfaces RS232 (9600 baud), USB (1.1) - host,

IEEE-488 GPIB

Ratio Range Unlimited

163mm / 6.4" VGA (640 x 480) Display

Colour TFT LCD

Channels

Cold Junction Mode External and Remote with PRT

Expandable

Probes Supported PRT's, Thermistors & Thermocouples

Solid state

Units Ratio, V, Ω, °C, °F, K

Switching Technology

Sensor Current

0 - 10mA in 3 Ranges $0 - 0.1 mA \pm 0.4\%$ Value ±70nA (Resolution 28 nA) 0.1 - 1mA ±0.4% Value

Add up to 90 expansion channels

±0.7μA (Resolution 280nA) 1- 10mA ±0.4% Value $\pm 7\mu$ A (Resolution 2.8 μ A)

Keep Warm Adjustable 0-10mA Current Each Channel Adjustable

0-10mA \pm 0.4% Value \pm 7 μ A (Resolution 2.8 μ A)

Internal Data 2Gb: For > 4 years storage Storage (Timed Stamped Measurements)

Operating For Full Specification: Conditions 15 - 30°C 10 - 80% RH

Operational: 0 - 40°C 0 - 95% RH

Supply 88-264 Vac, 47-63Hz

Size W x D x H 520mm x 166mm x 300mm /

20.5" x 6.6" x 11.9" (19" Rack Mountable)

microK Specifications (Specifications are subject to change without prior notice)



Parameter	microK 70	microK 125	microK 250	microK 500
Accuracy Whole Range (SPRT Ro $\geq 2.5\Omega$) ^[1]	0.07ppm	0.125ppm	0.25ppm	0.5ppm
Accuracy Ratio 0.95 to 1.05 ^[2] Equivalent Temperature Accuracy ^[2]	0.017ppm 0.017mK	0.03ppm 0.03mK	0.06ppm 0.06mK	0.125ppm 0.125mK
Resolution	0.001mK	0.001mK	0.01mK	0.01mK
Resolution Voltage	10nV	10nV	10nV	10nV
Stability	0ppm/yr ^[3]	0ppm/yr [3]	0ppm/yr [3]	0ppm/yr ^[3]
TC (resistance ratio)[4]	0ppm/°C [3]	0ppm/°C [3]	0ppm/°C [3]	0ppm/°C [3]
Resistance Range	0 - 100 kΩ	0 - 100 kΩ	0 - 500 kΩ	0 - 500 kΩ
Voltage Range (Thermocouple)	±125mV	±125mV	±125mV	±125mV
Internal Resistance Standards	25, 100, 400Ω	25, 100, 400Ω	1, 10, 25, 100, 400Ω	1, 10, 25, 100, 400Ω

TCR < 0.05ppm/°C Internal Standard Resistor Stability Annual Stability <2ppm/year RS232, GPIB & USB & Ethernet Interfaces

25W maximum, 1.5A (RMS) maximum Power

13.3kg Weight 13.3kg

1, $10\Omega < 0.6$ ppm/°C < 5ppm/year 25,100,400 < 0.3ppm/°C < 5ppm/year

RS232, GPIB, USB

20W maximum, 1.5A (RMS) maximum


12.4kg

12.4kg

Notes: 1. Over whole range of SPRT, -200°C to 962°C. For Ro=0.25 Ω increased by a factor of 2.5

- E.g.: 25Ω SPRT with 25Ω standard resistor at water triple point or with direct comparison of similar SPRTs.
 The microK uses a "substitution technique" in which the Device-Under-Test and the Reference are successively switched into the same position in the measuring circuit. This means that the stability of resistance ratio measurements is immeasurably small.
- 4. Using external reference resistors.





Channel Expander microsKanner

- Expandable to 90 channels
- Supports PRTs, thermocouples & thermistors
- Plug-and-play operation

The microsKanner can be used with any member of the microK family to add further channels, up to a maximum of 90 expansion channels.

Easy to Use: The use of plug-and-play technology means that the extra channels appear automatically on your microK bridge when connected to a microsKanner. You can configure the new input channels in exactly same way as any of the microK's existing inputs (through the microK's touch screen or a PC, via an RS232 connection). You just plug in a microsKanner and immediately gain the benefit of the additional channels, making this the easiest channel expansion system of its type.

Accurate: The microsKanner replicates the input system of the microK bridge for all 10 of its input channels Measurements made with a microsKanner are therefore to the same accuracy as the microK bridge it is connected to. By adding further scanners the microK system can be expanded to 92 channels without losing measurement performance.

Versatile: Like the microK bridge, the microsKanner works with PRTs, thermocouples and thermistors giving you unparalleled flexibility.

Keep-Warm Currents: The micosKanner has 10 individually programmable keep-warm current sources to maintain the power in PRTs when they are not being measured, eliminating uncertainty caused by power coefficients.

Cable Pod™ Connector System: The connectors accept 4mm plugs, spades or bare wires. The standard ¾" separation is compatible with standard 4mm to BNC adaptors, so you can use thermometers with any standard termination type. The Cable Pod™ connector system uses gold-plated, tellurium-copper to give the lowest possible thermal EMF and the best measurement uncertainty.

Reliable: Like the microK, the microsKanner uses the latest semiconductor technology for channel selection and signal routing. This completely solid-state design therefore provides the highest possible reliability.



Model microsKanner

Channels 10

Keep-Warm Currents 0-10mA \pm 0.4% of value, \pm 7 μ A,

resolution 2.5µA

Input connectors Cable Pod™ connector accepting:

4mm plugs, spades or bare wires

Contact material Gold plated tellurium copper

Interface RS232 (9600 baud)

Operating conditions 15-30°C / 50-85°F, 10-90% RH

(for full specification)

0-50°C / 32-120°C, 0-99% RH

(operational)

Power 88-264V (RMS), 47-63Hz (Universal)


10W maximum, 1.2A (RMS) maximum

Size 520mm x 166mm x 300mm /

20.5" x 6.6" x 11.9" (W x D x H)

Weight 12.6kg / 28lb





True Temperature Indicator TTI - 22

- No mechanical relays, long life
- Warns if calibration due date exceeded
- Accuracy to 0.001°C, 1mK

Quite simply the Isotech TTI-22 High Accuracy Thermometer sets new standards in the price to performance ratio for industrial and secondary resistance thermometry. If you need high accuracy at an affordable price you have to look at the TTI-22.

The TTI-22 has an accuracy of 0.001°C and a resolution of 0.0001°C (0.00004 Ohms). It has two input channels, is lightweight (1.8kg) and will operate for more than 10 hours from two small AA cells. It has both RS232 and Ethernet ports.

Simple to use, supporting both Industrial 100 Ohm probe and SPRTs to ITS-90, 25.5 and 100 Ohm. Up to 30 probe calibrations can be stored along with the calibration expiry date so the instrument can warn when the calibration time has been exceeded.

Built in statistics calculation can show you both the measured and average values along with the standard deviation over previous measurements.

The Isotech TTI-22 is ideal as a reference standard alongside liquid calibration baths, for the smallest uncertainty calibration with Dry Blocks or for demanding stand alone measurement applications.

Previously this level of performance was confined to specialist laboratories with expensive thermometry bridges; TTI-22 delivers 5 to 10 times the performance of comparably priced instruments.

- The TTI-22 uses the same patented measurement technique as the earlier TTI-2.
- Each measurement performs a zero point and gain correction.
- The switched polarity DC measuring current (0.4mA) eliminates thermal EMFs.
- Surface mount construction ensures long term reliability.



Model TTI-22
Inputs 2 change

2 channel Pt100 (BS EN 60751 / IEC 751) or $25.5/100\Omega$ SPRT to ITS-90

Measuring 0.41mA Current

Self Heating 0.29mA (0.41mA / $\sqrt{2}$) Test Current

Measuring Time 1.44 seconds for both channels

Measuring -250 to 960°C (0 to 440 Ohm)

Range

Resolution Temperature: 0.0001°C, 0.1mK Resistance: 0.00004Ω, 40 $\mu\Omega$

Uncertainty of Temperature: 0.001° C, 1mK 100 Ohm PRT Measurement Resistance: $0.4m\Omega$ @ 20° C

Instrument only, uncertainty with sensor dependant on range and sensor type.

ReferenceInternal 380ΩResistorTCR ± 0.3 ppm / °CStability ± 5 ppm / year

Interface RS232, Ethernet, built-in web server provides simple temperature display

Ambient Temp. 10°C to 30°C Range

Weight: 1.8kg

Power Supply 7.5VDC, 250mA power adaptor or 2 x AA batteries (typically >10 hours operating time)

Case Width: 190mm
Dimensions Height: 112mm
Depth: 240mm

46



The TTI-22 continually compares the connected sensor to a highly stable precision internal reference resistor. For a Pt100 at 0°C the annual stability for absolute measurement is typically $\pm 1.3 \text{mK}$ (5ppm x $100\Omega=0.5 \text{m}\Omega$ / 1.3 mK).

For comparison calibration, when a reference probe is compared to a calibrated standard, the long term stability is not important as any change of value is cancelled in the comparison. The temperature coefficient is 0.3ppm / °C and the measuring time, for both channels, is just 1.44 seconds.

The instrument can be configured to measure ratio of the measured resistance of the two input channels, a technique familiar to users of older style thermometry bridges.

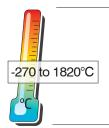
The overall uncertainty of the instrument and probe together will be determined by the model of probe and the temperature range. For the majority of applications the contribution of the instrument uncertainty will be negligible compared to the uncertainty of the calibrated probe.

Recommended probes include the Isotech 909/100 and 670SQ /100, 935-14-16, 935-14-95L and H.

The TTI-22 includes Cal Notepad software for easy monitoring and logging of data. It is fully compatible with Isotech I-Cal Easy which can automate comparison calibration.







Precision Thermometer millik

- Wide Range of Sensors, SPRTs, PRTs, Thermistors, Thermocouple and 4 20mA
- High Accuracy, < ±5ppm for PRTs, ±2µV for Thermocouples and ±1µA Transmitters
- Logs Controls Isotech Temperature Sources

 Massive logging capacity controls Dry Blocks and
 Liquid Baths

The milliK Precision Thermometer from Isotech sets a new standard for the high accuracy measurement and calibration of Platinum Resistance Thermometers, Thermistors, Thermocouple and Process Instrumentation (4-20mA) over the range -270°C to 1820°C.

In addition to low uncertainty measurements from Reference Standards and Industrial sensor measurement the milliK can control Isotech temperature sources, sequencing through a programmable list of temperature set points and log data to internal memory or a USB drive.

The milliK forms the hub of a measurement system, reading SPRTs, RTDs, Thermistors, Thermocouples and 4 - 20mA current inputs with the option to control calibration baths and log readings accurately.

Benefiting You

The milliK sets a new standard for value, versatility and accuracy - $< \pm 5$ ppm over range for PRTs, $\pm 2\mu$ V for Thermocouples and $\pm 1\mu$ A for current transmitters, see table.

Supporting a wide range of sensors and functions it replaces individual devices making a cost effective calibration solution.

A robust design and operation from AC or DC power allows the milliK to be used in the laboratory, test room or out in the field.

The milliK can display in °C, °F, K, Ohms, mV and mA with numeric and graphical display modes. The large back lit display makes configuring the instrument and setting the scrolling strip charts intuitive. The USB port allows for the use of a mouse, keyboard or USB Drive.

Built on World Leading Technology

In 2006 Isotech launched the microK range of thermometry bridges which quickly established themselves as the instrument of choice for National Metrology Institutes and Primary Laboratories with innovative features, accuracy and versatility.

In response to industry demands for greater accuracy, the milliK now brings the same design philosophy of the microK to those outside the Primary Laboratory. Users calibrating industrial sensors in the laboratory, pharmaceutical plants, food and beverage plants, aerospace, power industries and service companies will welcome the milliK as a solution to increase measurement confidence, ensure high accuracy traceable calibration, improve quality as well as ensure safety and lower energy consumption.



No Compromise Design

The design team have considered industrial users and applications in order to avoid measurement errors and problems encountered in some instruments from other manufacturers:

■ Eliminates Thermal EMF Errors in PRTS

Fast current reversal technology and solid state switching eliminate thermal EMF effects avoiding the errors that occur with fixed DC instruments.

■ Lead Wire Correction

PRT lead wire errors are eliminated for up to 30m of four core screened cable.

■ Galvanic Isolation

Not only are the two sensor channels galvanically isolated, the 4 - 20mA input is also separately isolated. The benefits of the advance design are no ground loops, improved safety and noise immunity.

High Resolution

The display resolution is 0.0001°C (0.1mK) made possible by using a powerful Sigma Delta Analogue to Digital converter to achieve a true measuring resolution of just $28\mu\Omega$ equivalent to 0.00007°C (0.07mK) for PRT inputs.

Automation

The milliK is compatible with I-cal EASY and the Isotech range of PRT and Thermocouple Selector Switches, enabling users to build fully automatic calibration systems for up to 32 temperature sensors with the ability to calculate coefficients and print tables and certificates.



Reliable

Like the award winning microK range, the milliK is all solid state. There are no mechanical relays, switches or potentiometers which would reduce reliability.

Input Connectors

No compromise design ruled out lower cost problematic connectors and the SPRT / PRT inputs are via the highest quality gold plated push / pull self latching circular connectors overcoming the problems seen elsewhere where thermometers have been designed to a budget.

Outstanding CJC Performance and Flexibility

Again, the no compromise design philosophy led to a specially developed rugged thermocouple connector made from alumina and incorporating the same type of platinum sensor as used in Isotech precision probes ensuring optimal cold junction accuracy.

Three CJC modes allow thermocouple operation with internal automatic compensations, external 0°C reference

systems or the milliK can measure the junction with a probe on an unused channel, useful for automated systems.

21st Century Design

Utilising a powerful internal operating system and fast 32 Bit processor the millik has the power and capacity to overcome the memory limitations of older instruments.

Store Probe Data

There is sufficient memory for an almost unlimited number of standard probes, allowing the storing of calibration data for both resistance thermometers and thermocouples. The digital matching of probe data allows the instrument to show the true temperature. The instrument will warn if a probes calibration time has expired.

Data Logging

Older instruments are limited to a maximum number of logged data points, the milliK is limited only by storage space. The internal memory can store more than six months of data, and with a low cost USB Memory stick the milliK can log continuously for a lifetime

Data Management

Probe data and logged measurements can be exported to a USB Memory drive at the push of a button.

Additionally the instrument is future proof with future software updates applied from a USB drive.

Connectivity and Communications

With USB host, two serial interfaces and Ethernet it is easy to communicate with the milliK whether it is on the bench next to a PC or remote by using a LAN or WAN connection. These interfaces are fitted as standard

The milliK includes a PC lead and Cal Notepad software.

Open Calibration

The milliK is readily calibrated against resistance and voltage standards. There are no internal adjustments and the calibration commands are simply sent via RS232 or from the front panel (password protected). The procedure is open and fully documented unlike some other instruments where there is no choice but to return to the manufacturer.



1 The milliK can connect to Isotech temperature sources

Dry Blocks, Liquid Baths and Furnaces Can cycle the bath through a series of temperatures logging the data - all without a PC.



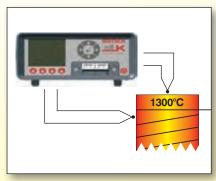
2 Wide range of sensors

The milliK can use Standard Reference probes and read from industrial sensors being calibrated, including 4 - 20mA transmitters - all to high accuracy.



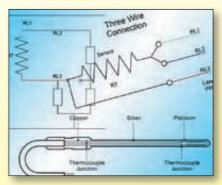
3 Logs

The milliK can record time stamped data to internal memory or a USB Memory Drive.



4 Safety

The milliK inputs are galvanically isolated, with the 4 - 20mA input separately isolated avoiding problems with high voltage pick up common when using thermocouples in high temperature furnaces.



5 Designed to eliminate and protect against real world problems

The milliK eliminates thermal EMF errors, compensates for lead wire resistance and warns if a probe is out of calibration.



6 High accuracy

For demanding industrial and laboratory applications, the milliK features probe matching for all sensor types, self heating test, exceptional CJC performance and high stability internal standards.



Specifications

Input Channels 3

Channels 1+2 SPRTs, PRTs, Thermistor and

Thermocouples

Channel 3 Process Inputs 4 - 20mA

Isolated 24VDC Power Supply Included

Ranges SPRTs: $0-115\Omega$

PRTs: $0-460\Omega$

Thermistors: $0-32k\Omega$, $0-130k\Omega$, $0-490k\Omega$

Thermocouples: ±115mV

4-20mA: 0-30mA

Units $^{\circ}$ C, $^{\circ}$ F, K, Ω , mV, mA

Accuracy Initial Over 1 year SPRTs/PRTs: 5ppm 7ppm Thermistors: 50ppm 150ppm Thermocouples: 2μ V 4μ V 4-20mA: 0.002mA

Temperature Accuracy Initial Over 1 year SPRTs/PRTs (at 0°C): 3mK 4mK

(over full range): 5mK 7mK
Thermistors: 50ppm 150ppm

Thermocouples: Type B: ±0.23°C ±0.46°C ±0.03°C ±0.06°C Type E: Type J: ±0.04°C ±0.07°C ±0.10°C Type K: ±0.05°C Type L: +0.04°C +0.07°C Type N: ±0.12°C ±0.06°C ±0.34°C Type R ±0.17°C Type S: ±0.19°C ±0.38°C ±0.09°C ±0.05°C Type T:

Resolution Resistance (PRTs): 0.00001Ω

Au-Pt:

 $\begin{array}{lll} \mbox{(Thermistors):} & 0.001 \Omega \\ \mbox{Voltage:} & 0.00001 \mbox{mV} \\ \mbox{Current:} & 0.001 \mbox{mA} \\ \mbox{Temperature:} & 0.0001^{\circ} \\ \end{array}$

±0.12°C

Temperature PRTs: IEC60751(2008),

Conversions Callendar-van Dusen, ITS90

Dusen, 11590

±0.23°C

Thermocouples: IEC584-1 1995 (B,E,J,K,N,R,S,T),

L, Au-Pt

Thermistors: Steinhart-Hart,

polynomial

Sensor Currents SPRTs/PRTs: 1mA and 1.428mA

±0.4% (reversing)

Thermistors: 5μ A (reversing)

Keep-Warm

Current

SPRTs/PRTs: 1mA and 1.428mA

Input Connectors SPRTs/PRTs: LemoEPG.1B.306.

HLN 6-pin gold

plated contacts

Thermocouples: Miniature

Thermocouple socket (ASTM E

1684-05)

4-20mA: 4mm sockets

Interfaces 10/100MBit Ethernet (RJ45 socket)

USB (2.0) host

2 x RS232 (9-pin D-type plug, 9600

Baud)

Display 89mm / 3.5" QVGA (320 x 240) colour

TFT LCD with LED backlight

Operating Operating: 0-45°C / 32-113°F,

Conditions 0-99% humidity

Full Specification: 15-30°C / 50-85 °F,

10-90% humidity

Display Units °C, °F, K, Ohms, mV and mA

Statistics In Addition to Instantaneous Display

user can select mean of 2 - 100
measurements with Standard Deviation

Measurement 950mS

Time

Cable Length Limited to 10Ω per core or 10nF shunt

capacitance (equivalent to 100m of typical 4-core screened PTFE cable)

Logging Capacity to store > 180 Days of time

stamped measurements to internal

memory

Recommended Isotech Semi Standard PRTs

Probes Isotech Model 909 SPRT

Power 88-264V (RMS), 47-63Hz (universal),

6W maximum or 4 x AA cells

Dimensions 255mm x 255mm x 114mm / 10" x 10" x

4.5" (W x D x H)

Weight 2.25kg / 5lb

Optional 931-22-102

Carring Case



NOTE: Due to our program of continual development and improvement, we reserve the right to amend or alter characteristics and design without prior notice.



Selector Switch 8 Way

- Eight Channel Local and RS232 Control
- PRT and Thermocouple Models
- Use with Isotech TTIs and Automation Software

These switches have been designed for use in conjunction with our TTI range. The switches allow easy selection of connected sensors. They can be operated from either the front panel switch or from an RS232 interface that is provided as standard. Channel status is indicated via front panel LEDs.

The PRT Switch has 4mm terminal posts that can accept bare wires or 4mm plugs. The thermocouple switch has eight miniature thermocouple connectors. These thermocouple connectors are thermally bonded to a platinum resistance thermometer that measures the temperature of the connector and hence the "cold junction".

The TTI range temperature indicators feature the ability to measure a remote cold junction and this permits a mixture of thermocouple types to be connected through the box. The I-Cal software supports Switchbox models 954 and 958 and, for automatic operation, two boxes can be connected together with a "master / slave" lead allowing them to be controlled from a single RS232 port and up to 16 sensors to be switched.

The software can automatically switch between the boxes and connect the appropriate output to the TTI. This 16 channel operation is not convenient without the software and manual operation of two boxes together is not recommended.



Model 954 RTD Selector Switch

Channels Eight - four wire (four pole) Control Front panel switch

And RS232

Connectors 4mm Terminal post

Internal Circuit <250mΩ

Resistance

typical

Thermal EMF, 2µV after 1 minute of channel set 6μV after 30 minutes of channel set

5 VDC Power

> 100-250 VAC, 50 / 60Hz Power Supply Included

Dimensions Height 91mm

Width 141mm Depth 165mm Weight 1kg

How to Order

954 RTD Selector Switch

Model 958 TC Selector Switch

Channels Eight - two wire (two pole)

Control Front panel switch

And RS232

(Also compatible with Isotech VLT

Connectors Miniature Thermocouple Connectors

Internal Circuit Resistance

<250m Ω

Thermal EMF, typical

2μV after 1 minute of channel set $6\mu V$ after 30 minutes of channel set

Reference Junction 100Ω 1/10 Din Pt100

Measuring Device

Thermal Coupling <0.2°C

5 VDC, 100-250 VAC, 50 / 60Hz Power

Power Supply Included

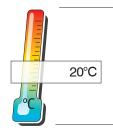
Dimensions Height 64mm

> Width 141mm Depth 165mm Weight 1kg

How to Order

958 TC Selector Switch





AC/DC Standard Resistors Models SRA & SRB

Eventually all resistance thermometry refers back to one or more fixed resistors. These are a key element in any laboratory which measures temperature. The resistors need to be very stable with time, temperature and transportation, and they need to have negligible inductance and capacitance.

They also need to have a long and successful history of use. Wilkins and Swan at our National Physical Laboratory (NPL) developed a resistor design flexible enough to allow windings with various resistance values to be made available and stable enough to be accepted world-wide as resistance standards. Particularly important is that the AC/DC characteristics are the same up to about 1000 Hz.

This design has been licensed to H. Tinsley & Co. who have been producing (and have made further improvements to) this product since 1970.

Isotech are pleased to be able to offer this design of resistor made for us by Tinsley with 1 of 2 calibration possibilities:

UKAS with an uncertainty of ± 0.3 ppm (SRA models).

NPL with an uncertainty of ± 0.1 ppm (dependant on resistance value).



TYPE SRA Values 1, 10, 25 and 100 Ohms

400 Ohms to special order

TYPE SRB Values 1000, 10,000 Ohms

Calibrated uncertainty 0.3ppm (see UKAS schedule)

Accuracy of adjustment ±20ppm

Stability 2ppm/year

(0.5ppm/year to special order)

Temperature coefficient 2ppm/°C

of resistance 0.5ppm to special order

Recommended 10 mW

dissipation

Maximum dissipation 1 Watt

Approximate load 6ppm/Watt

coefficient

A.C./D.C. transfer 1ppm $10\Omega - 10k\Omega$

error at 1kHz 5ppm 1Ω

Construction

Element Strain free, immersed in dry

oil (No. 4 Kerosene)

Top panel Bakelite with PTFE inserts

and engraved lettering

Terminal - Potential 4BA copper

Earth 6BA brass

Dimensions Container 114 x 76mm dia.

Overall 140 x 83mm dia.

Weight 680g

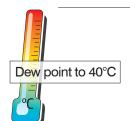
How to order

Standard Resistor

Please specify type, resistance value and calibration

option.





Resistor Maintenance Bath **Model 455**

- Wide Temperature Range
- +/-0.005K Stability / Gradients
- Will House Several Standard Resistors

As a result of many years development, Isothermal are now able to offer a temperature controlled Standard Resistor Maintenance Bath. Using Peltier heating/cooling modules, temperatures 20°C either side of ambient temperature may be set to a resolution 0.01°C.

Stability and temperature differences total less than ± 0.015 K when measured directly in the oil of the bath and ± 0.003 K when measured inside a Fixed Standard Resistor.

The bath will house several Resistors depending on their size and is ideal for measuring the temperature coefficients of Fixed Resistors, as well as maintaining them at a selected temperature.

The oil used in the bath is very special, it has to be very high resistance and very low viscosity. Wrong choice of oil will cause larger temperature gradients and may cause the motor to burn out.



Model 455

Temperature D

Range

Dew point to 40°C

Accuracy ± 0.005 °C stability and gradients

Control 0.01°C Resolution

Power 15w typical,

100-130 or 208-240VAC*, 50/60Hz

* field changeable

Dimensions Height 910mm

Width 635mm Depth 710mm Weight 66kgs

Accessories

932-19-72 35 litres of special oil

How to order

455 Standard Resistor Maintenance Bath

Please specify voltage required

Please specify number and type of Resistors





Temperature Controlled AC/DC Resistors

Model 456

- Nominal Temperature Coefficient of Resistance: +0.02ppm/°C (with temperature control on) 18 to 25°C
- Power Rating: 0.5 Watt at +25°C
- Resistance Tolerance (Initial Resistance Accuracy): ±0.005%
- Standard models: 10, 25, 100, 1000 and 10,000 Ω
- Current Noise: <0.010µV (RMS) / Volt of Applied Voltage.</p>
- Thermal EMF: 0.1µV/°C Max; 0.05µV/°C Typical
- The most precise and stable resistors available.
- Impervious to harmful environments oil filled.

By temperature controlling an otherwise very stable resistor a performance close to the very best available World-wide can be achieved at a surprisingly low price. The resistor itself is oil filled and hermetically sealed.

The function of hermetic sealing is to eliminate the ingress of moisture and oxygen both of which play a role in the long term degradation of unsealed resistors. A further enhancement in both short and long term stability is achieved by oil filling. The oil also acts as a thermal conductor allowing the device to accept short periods of overload without degradation.

With accuracies of $\pm 0.005\%$, a wide resistance range and long term drift of less than 5ppm, these devices are virtually secondary standards that can be kept in a laboratory as references to calibrate other devices.

The Resistor is held in a temperature controlled environment heated to 30°C ± 0.1 °C other temperatures are available to special order. The heater requires 2 watts at 5V which can be supplied by a battery or an unregulated DC supply. In an ambient of 20°C the Resistor's heater will warm up in typically 30 minutes, and a LED shows when the temperature has been reached. A test pocket is provided so that the resistors' temperature can be monitored if required.

Stability of 0.1 ppm/month or better can be expected.

Standard models are: 10, 25, 100, 1000, 10,000 Ω . For other values please contact Isotech.

For the highest quality traceability we recommend that the 456 be UKAS Certified. We can offer the 2 Sigma Uncertainties shown in the table.



Model 456 Rating 0.5 Watt

Stability Typically 1ppm per year at 1mA

Traceability A Traceable Certificate accompanies your 456 to

the 2 sigma uncertainties shown.

Induction 0.08µH typical

Capacitance 0.5pF

Dimensions 144 x 110 x 96mm (in box)

ight 1kg (including box) 550g (excluding box)

How to Order

 2.5Ω to 400Ω

 400Ω to 1000Ω

456 Temperature Controlled Fixed AC/DC Resistor

Please specify ohmic value

State with UKAS Calibration or without UKAS Calibration.

Isotech UKAS Calibration Uncertainties (k=2)

> 75Hz ±15ppm 75Hz ±100ppm

The latest schedule can be found on the Isotech website or at www.ukas.org







Resistance Bridge Calibrator RBC 100 & RBC 400

Calibrate thermometry bridges quickly, simply and in-house

- Calibrate ac and dc thermometry bridges
- High accuracy better than 0.1 ppm at 100 Ohms
- Extensive user manual including uncertainty analysis
- Windows application for full analysis and reporting

Isotech are proud to announce that we have signed a world wide exclusive license agreement with Industrial Research Ltd of New Zealand (IRL) for the production and development of the RBC.

The operating principle of the calibrator is very simple. One way of checking a bridge is to measure the resistance of a pair of resistors separately, and then measure the two in series. Ideally, the series measurement should equal sum of the two individual measurements. The calibrator enables similar comparisons but with four precision resistors measured in up to 70 different series and parallel combinations. Because the interrelationships of all 70 combinations are known in terms of the four base resistances, the measurements can be analysed to provide up to 66 independent measurements of the bridge error.

Rod White of IRL (the inventor) used the RBC to investigate 38 bridges from leading manufacturers*. Small but significant faults were found with 15% of those tested, but "like the walking wounded" they continued to provide a plausible reading.

The RBC increases confidence in a laboratories bridge and enables the laboratory that owns an RBC to offer a service checking bridges from other labs.

There are currently two models available, the RBC 100 and RBC 400. The RBC 100 covers the range 16.8Ω to 130Ω ideal for laboratories using bridges with 25.5Ω SPRTs it has an accuracy of ± 0.1 ppm (0.1mk).

The RBC 400 covers the range 30Ω to 400Ω for 100Ω thermometry and bridges.

For the latest details visit the Isotech Website

* A Method for Calibrating Resistance Thermometry Bridges White D.R.



http://www.isotech.co.uk



The Best Comparison Calibration Equipment

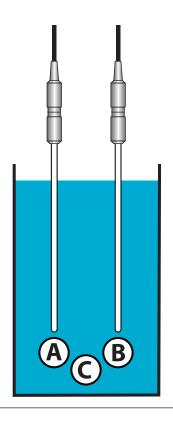
Isotech have a range of professionally engineered comparison calibration equipment covering the temperature range -200°C to 1300°C. Isotech have equipment to match the requirements of National Metrology Institutes, Accredited Calibration Laboratories and in house calibration labs.

Comparison Calibration

With comparison calibration a thermometer with known characteristics is compared to the thermometer we want to calibrate. Relying on the "Zeroth Law of Thermodynamics".

There are four "Laws of Thermodynamics", the Zeroth Law was only formulated in 1931 by Fowler - it is more fundamental than the other three existing laws so it became known not as the fourth law, but the "Zeroth" law.

It states, "If two systems are in thermal equilibrium, each having the same temperature as a third system, the two systems have the same temperature as each other". This can be rephrased to explain comparison calibration "if a calibrated thermometer is at the same temperature as a calibration bath, and a thermometer under test is at the same temperature as that calibration bath, then the calibrated thermometer and the thermometer under test are at the same temperature."



Isotech Comparison Equipment

Isotech products are designed to be deep enough, to be stable enough and to have sufficient uniformity to enable calibration to the smallest of uncertainties. The comparison calibration schedule below is from Isotech's UKAS accredited calibration Iaboratory. The performances are achieved using Isotech Baths and Reference Thermometers. Evaluation reports describing the performance of Isotech equipment are freely available.

Isotech UKAS Calibration Uncertainties (k=2)The latest schedule **Platinum Resistance Thermometers** can be found on the -80 °C to -40 °C 7.0 mK Calibration by -40 °C to +50 °C 4.0 mK comparisons 50 °C to 156 °C 5.0 mK 156 °C to 300 °C 6.5 mK 300 °C to 420 °C 20 mK 420 °C to 660 °C 35 mK

Evaluation reports describing the performance of Isotech equipment are freely available.



Types of Equipment

Cryogenic

A Liquid Nitrogen Comparator provides a convenient calibration point at a nominal -196°C. The Model 459 Cryostat employs Liquid Nitrogen to operate over the range -180C to -80C



Low Temperature Range -80°C to 250°C

Over this range Isotech Stirred Liquid Baths of parallel tube design provide outstanding temperature uniformity with low filling costs.



Medium Temperature Range 50°C to 700°C

The Isotech Fluidized Furnace Model 875 is a concentric tube design that uses safe inert alumina oxide powder in place of oil or dangerous salt mixes and operates up to 700°C without hazard. The sealed design ensures no powder loss into the laboratory.



High Temperature Range 150°C to 1300°C

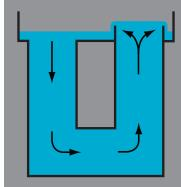
The concentric design of the Isotech 877 Thermocouple Calibration Furnace avoids the large temperature gradients present in simple tube furnaces.



The following pages describe the Isotech range of comparison equipment.

Isotech baths employ sophisticated designs to ensure calibration to the smallest of uncertainties

Parallel Tube Design



Here the heating, cooling and mixing take place in one of two parallel tubes. The second tube is the calibration volume and again the excellent temperature uniformity gives small calibration uncertainties

An added benefit of these tube design of bath over large square tank designs is that to fill the bath much less liquid is required. For high temperature work it is usual to use Silicone Oils which have both a high cost and finite life.

Concentric Tube Baths



In this design liquid is forced down an outer tube and flows up an inner concentric tube. The heating and cooling takes place in the outer tube leaving the inner tube as the calibration volume into which the thermometers are immersed. This design gives very small vertical and axial temperature gradients




Immersion Depth

When selecting a liquid bath ensure that it is deep enough to provide low uncertainty calibration.

The "Supplementary Information for the ITS-90, BIPM" states conduction down the sheath is usually such as to require deeper immersion.


Immerse the thermometer from 15cm to 20cm between -50°C and 50°C, and from 20cm to 27cm at 200°C and above.



http://www.isotech.co.uk/links

Guide can be downloaded via the above link or directly from http://www.bipm.org/en/publications/its-90.html





Boiling Point Apparatus **Nitrogen**

- Boiling Point of Liquid Nitrogen
- Gas Manifold for Thermometers
- Self Contained Bench Mounted

Isotech Nitrogen Boiling Point Apparatus is designed specifically to realize and maintain the liquid/vapour equilibrium (boiling point) of nitrogen or argon, for the calibration of thermometers on the International Temperature Scale of 1990.

The Boiling Point Apparatus is self-contained and refrigerated by liquid nitrogen or liquid argon, which must be supplied by the user. Either liquid is suitable for the purpose. Liquid nitrogen is generally less costly and more readily available than liquid argon. The Apparatus does not require electrical power for its operation.

The Boiling Point Apparatus will maintain the liquid-vapour equilibrium of nitrogen (-195.798°C) or of argon (-185.8468°C) indefinitely, provided boiled-off gas is replenished.

ITS-90 specifies the triple point of argon (-189.3442°C) as the low end of the long-stem Standard Platinum Resistance Thermometer range. As a practical matter, realization of this triple point is a costly (in equipment and time) and complicated process.

Most laboratories will choose to calibrate this end of the platinum range by comparison of the thermometer under test with a thermometer of known calibration. National Laboratories themselves will invariably calibrate thermometers submitted to them by comparison, realising the actual argon triple point only infrequently for calibration of their own reference thermometers. The National Physical Laboratory of England makes this statement:

"Most thermometers (submitted for calibration) will involve measurements (by) ... comparison with NPL standards in a bath of liquid nitrogen (about -196°C)"

Model 18205 Comparator is designed for precisely such comparison calibration. It comprises a stainless steel dewar, an inner equalizing block having wells for 3 thermometers, top connections for filling and monitoring the level of liquid coolant, a pressure safety blow-off and a manifold which may be used to thermally tie the thermometers under test to the equalizing block with helium gas (optional).

Since the slopes (dR/dT) of Standard Platinum Resistance Thermometers are very similar at any temperature, calibration uncertainties not larger than 0.002K can be obtained at a small fraction of the cost of an absolute calibration.



Model ITL-M-18205

Temperature Range -185°C or -196°C nominal

Uncertainty ±0.002°C

The temperature distribution across the copper block is less than 2mK. To this must be added the uncertainty issued with the calibration certificate from the National Laboratory.

Extra uncertainties will also exist if dissimilar probes are compared.

Power NA

Dimensions Below flange 430mm

Diameter below flange 127mm Flange diameter 165mm

Weight 14kgs


How to order

ITL-M-18205 Nitrogen Boiling Point Apparatus

Note

The Nitrogen Point Apparatus may be adapted for use with liquid argon. Please contact the factory for details





Simple Liquid N₂ Apparatus **Model 461**

- Safe to use
- Economical

This model is a lower cost alternative to the ITL M 18205. This model is a simple apparatus open to the atmosphere comprising a stainless steel dewar flask filled with liquid Nitrogen, an insulating layer which houses a metallic equalising block and thermometer holder. Lastly a split insulated lid reduces evaporation and permits easy addition of liquid Nitrogen.

From time to time extra liquid Nitrogen must be added, approximately every 30 minutes, to keep the dewar flask full.

The dewar flask is 100mm inside diameter and 280mm deep. The standard equalizing block houses four SPRTs or industrial thermometers up to 8mm in diameter, giving ± 0.002 °C temperature uniformity.

Method of Operation

A standard calibrated SPRT is placed in the equalizing block together with the sensors to be calibrated. The whole is allowed equilibriate.

The level is checked and Nitrogen added as necessary and readings taken 10 minutes afterwards.

The Isotech Simple Liquid Nitrogen Apparatus is safe to use, having no glass dewar flask internally to explode.

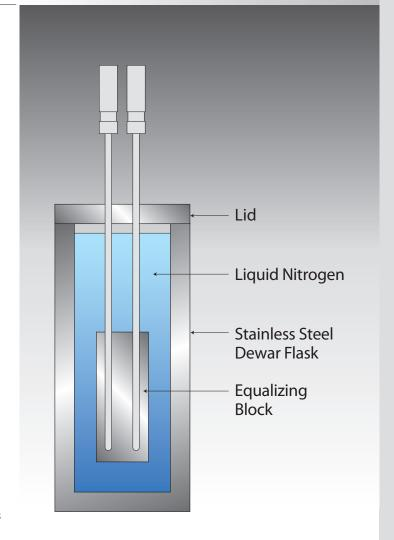
A comprehensive handbook accompanies the apparatus which includes an article by Henry E. Sostmann on the corrections required to convert the calibration to the ITS-90 value of the Argon Triple Point.

Technical Note:

The Simple Liquid Nitrogen Apparatus, because there is air access will slowly condense oxygen from the atmosphere increasing the temperature of the Boiling Point.

This is of small importance provided a calibrated SPRT is being used as the reference and simultaneous ratios of SPRT and unknown thermometers are being recorded, with a bridge such as the Isotech microK.

Liquid Nitrogen is not supplied with the apparatus.



Model 461

Simple Liquid Nitrogen Apparatus

Temperature Range -196°C Nominal Uncertainty ±0.002°C

The temperature distribution across the block is typically 2mK. To this must

the block is typically 2mK. To this must be added the uncertainty issued with the calibration certificate from the

National Laboratory.

Extra uncertainties will also exist if dissimilar probes are compared.

Power NA

Dewar Dimensions Inside diameter 100mm

Depth 280mm Volume 3 litres


Thermometer wells Four 8mm as standard, others to

special orders

How to order

461 Simple Liquid N2 Apparatus





Cryostat Model 459

- Extreme Low Temperature Calibration
- High Stability

When we considered low temperature comparison calibration, we had to take into account Health and Safety considerations, both of the liquids used in compressors to generate low temperatures and also the liquids used in the calibration volume itself. The cost of chillers increases considerably for very low temperatures. We concluded that using chillers for very low temperatures was expensive, unsafe and unreliable.

Our solution is a simple heated metal block design using a single, safe surrounding liquid, liquid nitrogen.

An apparatus immersed in liquid nitrogen will cool to approximately -195°C. Our design, using a controller and heater, permits the cryostat to be set at any temperature above liquid nitrogen temperature.

The Cryostat comprises an insulated machined copper equalizing block inside an 80mm diameter tube 480mm long, attached via a flange to a lid giving access for three thermometers, a vacuum port and a Lemo connector for the temperature sensor and heater. A cable runs to a controller which sets the temperature. An RS422 connector permits the calibration to be automated using one of our Software programs.

Evaluation

The most used range for the Isotech Cryostat is between -80°C to -180°C. This temperature range is selected because Oxygen condenses at -186°C and if this is then accidentally boiled off it can cause a health and safety issue. The performance of the Cryostat actually improves as the temperature is lowered because the temperature difference between Cryostat and it's surrounding liquid nitrogen is smaller. The measurements were made with two model 670 thermometers.

Method

The Cryostat is connected to a vacuum pump. It is pumped for five minutes and then sealed. The Cryostat is connected to the controller, switched on to check the connections. The Cryostat is then lowered into the container of liquid nitrogen, which should come between 25mm and 75mm below the flange. Three thermometer tubes exit the Cryostat and have nylon compression fittings. The standard PRT and unknown thermometers to be calibrated are lowered into the wells and the nylon fittings are hand tightened until the nylon grips the thermometer without damage. The controller is set to the required temperature and the Cryostat left to stabilize before comparison readings are made.



Model 459

Cryostat Temperature: -80°C to -180°C

Absolute Stability ±0.005°C at -80°C

(over 30 minutes) ±0.0015°C at -150°C

(as measured by one of the 670 thermometers in the bottom of one of the pockets of the cryostat)

Homogeneity ±0.005°C

pocket to pocket

Vertical Profile $\pm 0.005^{\circ}$ C at -80°C (over bottom 50mm) $\pm 0.01^{\circ}$ C at -150°C

Immersion Depth 560mm
Neck Diameter 120mm

Compatibility Liquid Nitrogen Containers

Nitrogen Capacity 35 litres

How to Order 459 Cryostat

Accessories


459-01-01 Hand Vacuum Pump

459-01-02 Electric Vacuum Pump

459-01-03 35 Litre Cryostat Container

459-01-04 25 Litre Container for topping up





-100°C Dry Block Isis

- 20,000 hours testing, equal to 10 years use
- Minimum Temperature -100°C (-148°F)
- No expensive liquids

The Isis Dry Block offers operation to temperatures as low as -100°C, and is the only block bath working to such a low temperature. Now it is possible to calibrate temperature sensors such as PRTs, Thermocouples and Thermistors at ultra low temperatures without the need for a liquid bath.

Portability and Safety

Unlike a liquid bath the Isis requires no costly, or hazardous fluids and offers greater portability. This will be of particular value to calibration engineers working on site with low temperature freezers as encountered in pharmaceutical, aeronautical and food environments.

The minimum operating temperature is less than stirred liquid laboratory calibration baths and users in laboratories will also benefit by avoiding the ongoing need for expensive fluids.

The maximum operating temperature is 40°C, a little higher than the minimum operating temperature of Isotech Hot Blocks. This permits covering the range from -100°C to 650°C or higher with just two Isotech blocks. By limiting the maximum temperature the reliability and operating life of the cooling engine is maximised, and has been agreed in consultation with the licensee of the cooling technology, see below.

Cooling Technology

The Isis makes use of a Free Piston Stirling Cooler (FPSC) which provides a massive 80 Watts of cooling power to the calibration block. Specialist materials, patent applied for, are used for the heat transfer from the FPSC to the block.

Operating Life

Reliability is a prime attribute of this revolutionary new product. Testing at 20,000 hours (nominally equivalent to 10 years at 40 hours use each week) shows that -100°C is still possible, with an increase in cooling time <10%.



Benefits

Isotech can offer full support with options for UKAS / ILAC calibration, tutorial on getting the best calibration uncertainties and a full range of supporting reference thermometers, indicators and software.

The Isis has a large insert 35mm diameter by 160mm deep. This allows for calibration of multiple sensors. For thermal validation applications there is an insert with pockets for a reference probe (6.5 mm) and $20 \times 3.5 \text{mm}$ pockets for thermocouples. This allows a single calibration cycle to validate up to 20 probes at a time.

http://www.isotech.co.uk





METAL BLOCK INSERTS

Standard Insert A



9.5mm, 8.0mm, 6.4mm, 6.4mm, 4.5mm, 4.5mm All 157 deep

ALTERNATIVE INSERTS

Standard Insert B



13mm, 10mm, 8mm, 5mm and 3.5mm All 157 deep

Standard Insert C



8mm and 6 x 6.5mm All 157 deep

Validation Insert



6.5mm and 20 x 3.5mm All 157 deep

Model 525 Isis

Temperature Range -100°C to +40°C

Approximate time -20°C 20 minutes to Temperature -40°C 30 minutes from Ambient -60°C 40 minutes -80°C 60 minutes -100°C 90 minutes

Absolute Stability At 0°C ± 0.03 °C (30 minutes)

At -90°C ±0.02°C (30 minutes)

Radial Homogeneity (similar pockets)

0.01°C

Vertical gradients 0°C 0.1°C (over bottom 40mm) -90°C 0.2°C

Calibration Volume 35mm diameter x 160mm deep (Excludes Insulating Cap)

Standard Insert 6 thermometer wells as standard (9.5mm, 8.0mm, 6.4mm, 6.4mm, 4.5mm and 4.5mm

All 157 deep)


Power 200W

Voltage 100-240Vac, 50/60Hz

Dimensions 215mm(W) x 420mm (D) x 640mm (H)

Weight 22.7kg





Stirred Liquid Baths 915 Parallel Tube

- Three Models Covering -65°C to 300°C
- Excellent Uniformity
- Uncertainties to 0.0005°C

The 915 is, no question, the finest stirred liquid parallel tube bath produced.

Using best practise ratio methods of comparison calibration uncertainties of less than 1mK can be obtained. The bath can also be used to realise ITS-90 Fixed Point Cells (Mercury to Tin Points) with absolute uncertainties to less than 1mK.

The Isotech Parallel Tube Liquid Bath is a development of the previous 815 model and has many features which enhance its performance and enable ease of operation. It is suitable for the calibration of Liquid in Glass Thermometers, Industrial Platinum Resistance thermometers, Standard Platinum Resistance Thermometers, Thermocouples and Industrial Temperature sensors. It can also be used with fixed point cells.

The temperature range of the standard 915 liquid calibration bath (915H) is 40° C to 300° C. When the 915 is used in conjunction with our external chiller the low temperature limit can be extended to -65°C.

The 915 has a wide temperature range using silicon oils and other suitable liquids. All components in contact with the liquid are of stainless steel and are insulated with materials which are completely safe in use. The 915 used in conjunction with a chiller, utilizes the latest ozone friendly gases.

Liquids are circulated by a propeller which mixes and forces the liquid through a specially designed orifice in the rear of the two parallel tubes. A variable speed motor optimizes the flow as the viscosity of the liquid changes. Below the orifice plate liquid is circulated over a mineral insulated heater and temperature sensors which control the temperature of the bath. The liquid flows up the calibration tube and weirs over the tube into a collection tray where it returns to the rear tube for recirculation. An angled side entry tube enables a refrigeration cooling probe to be inserted in the rear of the two parallel tubes.



The standard temperature controller has resolution from 0.01°C to 0.1°C which auto scales to suit the four digit display (all digits can be read with the Cal NotePad Software).

The standard controller can be replaced with a model offering a display resolution of 0.01°C over the whole range. This High Stability controller (Option 915/E) also offers better short term temperature stability, see table.

With the high cost of some silicon oils the 915's seven litre capacity makes it relatively inexpensive to fill compared to many other baths.

The changing of liquid is easily enabled by using the fitted drain. The design also allows for the expansion of liquids when being raised to a particular calibration temperature.

915MWE Model 915LW -65°C - 40°C -30°C – 40°C $30^{\circ}C - 300^{\circ}C$ Temp Range Volume 100mm diameter, 400mm deep (7 litres) or 100mm 530mm deep (Option 915D) Absolute Stability: High Stability Controller ±0.0006°C (Water, 50°C) ±0.002°C (Oil, 100°C) Standard Controller ±0.004°C (Water, 50°C) ±0.007°C (Oil, 100°C) **Vertical Uniformity** ±0.0002°C (Water, 50°C) Communications Includes Serial Interface, PC Cable and Software **Dimensions** 580mm wide, 640mm deep, 1020mm high Weight 90kg 45kg Compliant to CE Regulations Safety 1kW (excluding Chiller) 108-130 or 208-240V, 50/60Hz Power 915LW **How to Order** 915MWE 915H



For customers who require lower temperatures the range of the 915 bath can be extended by the addition of a chiller unit, see photograph below and the chart of model types available.

The chiller unit's probe (203mm long by 32mm diameter) is inserted into the angled side entry tube, accessible from the top of the cabinet, leaving the calibration volume of the bath unchanged.

The following chiller options are available, we recommend and supply the following:

Order Code	Description	Temperatur Range min/n	
915/10	Single Stage Wide Range Chiller	-30°C 40°	
915/11	Dual Stage Wide Range Chiller	-65°C 40°	

These chillers have both good reliability and wide operating ranges. They contain safe, ozone friendly gases.

The temperatures stated above assume an ambient within the range of 20°C to 25°C.

Controller Note:

The standard and enhanced controllers include features custom designed for Isotech by a world-leader in temperature control technology. Power feedback is used to stabilise against supply voltage changes, leading to greater stability. A digital filter circuit ensures high integrity of measurement correcting for drift, rejecting 50/60Hz pick-up and filtering out other sources of input noise.

The High Stability Controller (Option 915/E) has a resolution of better than 0.25µV which combined with powerful filtering provides outstanding temperature stability.

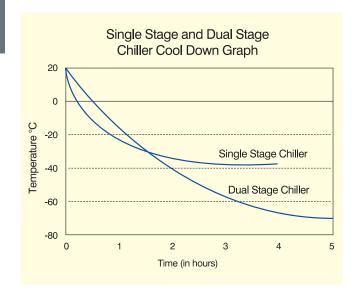
Important

Chiller probes must be removed from the Calibration Bath when used above their maximum temperature as stated above.

Health and Safety Notice

Rooms in which high temperature liquids are used should be ventilated or have extraction facilities. Although the overall temperature range of the bath is -65°C to 300°C the practical temperature range which can be achieved is dictated by the liquid being used and the ambient temperature.

Refer to 'Liquid Selection Guide' on page 73.







Accessories

915/09

915/E

915/01a	Available for the Isotech Parallel Tube Bath is a variable depth aluminium equalising block containing four drilled pockets 8mm diameter by 160mm deep in which temperature sensors can be placed and is suitable for use with silicon oils. The equalising block is suspended centrally within the calibration tube and is easily removed.
915/01b	As an alternative to the above a copper equalising block, dimensionally the same as 915/01a, may be supplied. This block is more suitable for use in water and other liquids.
915/D	Increased depth Calibration Tube Assembly. Working volume is 100mm diameter by 530mm deep. This variant allows for the calibration of very long thermometers, typically the calibration of long liquid in glass thermometers. See also 915/02.
915/02	This assembly will hold up to 12 liquid in glass thermometers (maximum diameter 12.7mm) radially and a centre mounted standard sensor. The assembly may be rotated allowing systematic calibration. The assembly is designed for partial or full immersion of thermometers.
915/03	Monocular and Support. Useful for viewing and magnifying the liquid column within the thermometer being calibrated. This ancillary piece of equipment is used in conjunction with 915/02 Liquid in Glass Thermometer Support Kit.
915/05	Calibration Tube Cover. The cover consists of a square enclosure containing baffles and fits over the calibration tube area insulating the circulating liquid from ambient air. Access for temperature probes remains at the top of the enclosure. An equalising block may also be supported from this assembly. Maximum operating temperature 180°C.
915/07	Medium Temperature Silicon Oil. Temperature Range 40°C to 180°C. Flash Point 300°C.
915/08	High Temperature Silicon Oil. Temperature Range 150°C to 250°C.

Controller provides 0.01°C resolution over the full temperature range with enhanced short term temperature

Very High Temperature Silicon Oil. Temperature Range 40°C to 288°C.

NOTE: Read all safety information concerning liquids which you intend to use in the bath and use only approved liquids.

Flash Point 315°C.

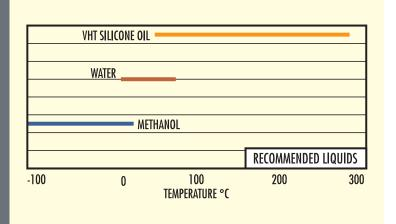
Flash Point 288°C.

Fixed Point Calibration ITS-90 Cell Basket Assemblies (Excluding Cells)

915-05-42 Slim Cell Kit


stability.

915-05-43 Small Mercury Cell Kit 915-05-44 Large Mercury Cell Kit 915-05-41 Small Water Triple Point Cell Kit 915-05-40 Large Water Triple Point Cell Kit 915-05-39 Small Gallium Cell Kit 915-05-38 Large Gallium Cell Kit



http://www.isotech.co.uk





Stirred Liquid Baths Orion 796

- Can accept large Water Triple Point Cells
- Variable Cooling Power
- Low Filling Cost

The Isotech Hydra range of calibration baths have proved very successful since their introduction in 2003. The Orion range has been introduced to fit alongside the Hydra models.

The Orion calibration baths offer deeper calibration volumes than the Isotech Hydra series with world class temperature stability. There is a high temperature model (30°C to 300°C) and two models with built in refrigeration (-40°C to 125°C) and (-80°C to 125°C).

These deep stirred liquid baths are suitable for the low uncertainty calibration of long thermometers including liquid in glass and extended length SPRTS.

The Orion unit has sufficient depth, 470mm (18.5"), to accommodate Isotech's largest Water Triple Point Cells providing a cost effective sub mK calibration system. There are accessories to hold Mercury, Water, Gallium and Indium ITS-90 Fixed Point Cells.

Isotech baths have always been designed for thermometer calibration, setting the standard for immersion depth versus filling costs. As the Orion requires just 8.5L of fluid it offers significant cost savings, both initial and the on going running costs, when compared to other larger volume baths.

In operation the liquid level is within 10mm of the top lid allowing calibration of liquid in glass thermometers without the need for complicated accessories.

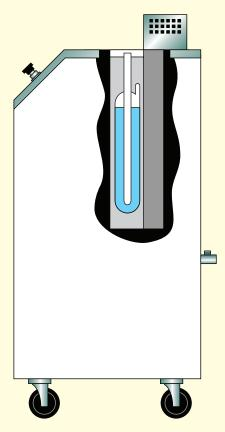
In addition to using a monocular to aid reading the scale I-Cal Easy automatic calibration software can capture images with low cost digital webcams.

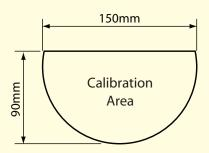
The Isotech Orion range provides many features that laboratories need but which other manufacturers often cannot supply.



- Deep immersion depth (470mm / 18.5") with low filling costs
- Variable Speed Stirring allowing optimum performance for a wide range of liquid viscosities
- Modular design for easier maintenance
- Over and Under Temperature
 Protection protect expensive
 Water Triple Point Cells as well as over temperature conditions
- Connections for easy drain and overflow
- Automatic Power Up no manual intervention needed easier automation energy saving
- Liquid Level to suit Liquid in Glass
 Thermometers
 - no level adaptors required







The diagram (left) shows a section view of the Orion showing its ability to house even the largest of cells

The cell shown is a Jarrett-Isotech B-11, 450mm total length and 65mm diameter.

Model	796L	796M	796H
Temp Range	-80°C - 125°C	-40°C - 125°C	30°C - 300°C
Volume	15	0mm Diameter, 470mm Deep (8.5	litres)
Absolute Stability	±0.006°C (Methanol, -80°C)	±0.006°C (Methanol, -40°C)	±0.006°C (C10 Oil, 125°C)
Vertical Uniformity	±0.005°C (Methanol, 0°C)	0.005°C (Methanol, 0°C)	±0.007°C (C10 Oil, 125°C)
Heating time	25°C to 125°C	< 50 mins (C10 Oil)	$30^{\circ}\text{C} \text{ to } 300^{\circ}\text{C} < 120 \text{ mins (VH Oil)}$
Cooling time	0°C to -80°C < 240 mins (Methanol)	10° C to - 40° C < 180 mins (Methanol)	
Communications	Includ	des Serial Interface, PC Cable and S	Software
Dimensions	48	5mm wide, 525mm deep, 1150mm	high
Weight	78kg	68kg	48kg
Safety		Compliant to CE Regulations	
Power	2.8kW	1kW 108-130 or 208-240V, 50/60Hz	800W
How to Order	796L	796M	796H
Refer to Evaluation Report for F	Full Details		

Accessories:

The Orion can be supplied with both copper and aluminium equalising blocks. Aluminium is recommended for use only with oils. Copper, with it's better corrosion resistance, is recommended for oils, alcohol and water.

Refer to 'Liquid Selection Guide' on page 73 for information on liquids and important Health and Safety Information. The standard probe holder can support RTD's, Thermocouples and Liquid in Glass

Thermometers. A monocular is available to aid reading the scale of a L.I.G. Thermometer.

The liquid level is typically within only 10mm of the lid, so complicated fluid level adaptors are not essential.

There are a range of supports to hold various fixed point cells, Slim and Optimal, allowing the bath to realise ITS-90 fixed point cells to sub mK uncertainties.

Isotech has a full range of fixed point cells, for more details visit our web-site: www.isotech.co.uk



Accesories - Refer to 'Liquid Selection Guide' on page 73 for information on liquids and important Health and Safety Information

Lid

Equalizing Block

798-05-01 Liquid Volume Lid



798-05-02A Aluminium Equalizing Block, 4 pockets, 8mm diameter, 160mm deep

Copper Equalizing Block, 4 pockets, 798-05-02B 8mm diameter, 160mm deep

Special Aluminium Equalizing Block 798-05-02C To suit customer requirements.


Special Copper Equalizing Block To suit customer 798-05-02D requirements.

Dual Cell Holder

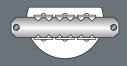


796-05-01 Standard Dual Cell Holder Includes interchangeable Cell adaptors

Fixed Point Cells



Sensor Holder



798-05-04

Thermometer Support Kit Holds up to 12 sensors between 3mm diameter and 8mm diameter

Overflow Adapter



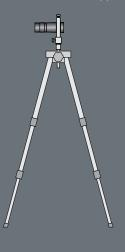
796-02-10

The Orion liquid level is within 10mm of the top lid allowing most liquid in glass thermometers to be calibrated.

For applications where the liquid level needs to be higher than the lid the Overflow Adapter can be be fitted to the Orion L and M This assembly includes a motor to pump the liquid and raises the liquid level 20mm above the top lid

Includes Power Supply


Monocular and Support



796-03

Monocular with x8 magnification to ease reading liquid in glass thermometers Includes Tripod





Stirred Liquid Baths **Hydra 798**

- Four Models, -80°C to 300°C
- Stability 0.01°C
- Excellent Uniformity

Precision calibration of thermometers calls for the use of stirred liquid calibration baths. The Hydra models set new standards in terms of price to performance ratio. Now Calibration Engineers and Metrologists can choose from a range of baths that offer good immersion depth, parallel tube action, giving the best uniformity and smallest calibration uncertainties, and wide temperature ranges.

Hydra offers these features in a new price class, don't settle for a bath with shallow immersion or simple stirred action when with these Isotech baths provide good depth of immersion and good temperature uniformity along with the other benefits Isotech baths offer.

The immersion depth of 300mm allows the requirements of "Supplementary Information to the ITS-90" to be met. This publication from BIPM recommends immersion depths of 15 to 20cm from -50°C to 50°C, and from 20 to 27cm at 200°C. Many baths in this price range are simply not deep enough to meet this requirement. Rather than simply stirring a square tank of liquid the Hydra uses parallel tube action for superior temperature uniformity. Like other Isotech liquid baths the calibration volume is cylindrical to suit thermometers, not a large square tank. The bath is filled with just 5 litres of liquid reducing filling and ongoing cost of ownership as liquids are replenished. The 798H and 798EHT feature a cooling coil which can be attached to an external source of either cold water or gas to further reduce cool down times.

Hydra benefits from Isotech's experience, it drains faster, is easier to use, is safer, and is more convenient. Accessories allow a wide range of thermometers, for example, to be readily clamped by the Sensor Support and ITS-90 fixed points cells are accommodated with the adjustable cell holder.



■ Parallel Tube Action...

Liquid flows up the rear volume of the bath and down the working volume. This action creates very small vertical and axial gradients. This gives the smallest overall uncertainties.

■Heating...

All heating is outside the container. By using a large area nickel foil heater the complete bath wall is heated uniformly.

■Fast Cool Down...

The Hydra cools from ambient to -80°C in just 180 minutes.

■Cooling...

The cooling is built-in and also surrounds the calibration volume creating a low temperature ambient in which the heater can function efficiently.

■Wider Temperature Range...

A unique cooling system cools the unit as well as enabling the bath to heat up to 125°C (121°C is a key sterilization temperature).

■ Commercial Grade Chillers...

The chillers are one third horse power commercial grade units, not cheaper domestic grade as used by some manufacturers.

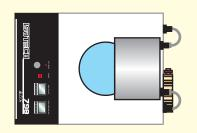
■ Calibration Depth...

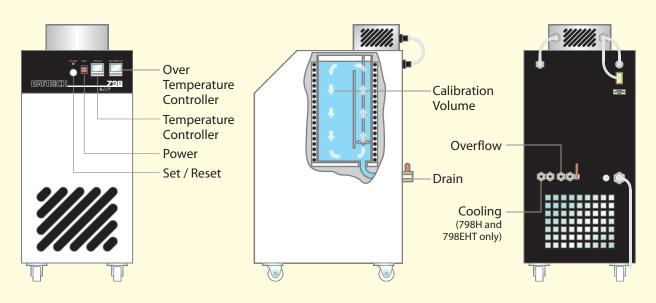
Double the depth of some baths. The Hydra Range has up to 300mm depth of immersion.

■ Circular Design...

The circular design eliminates 'cold corners' found in tank shaped calibration baths.

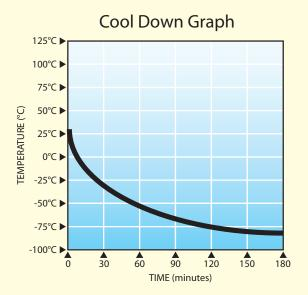


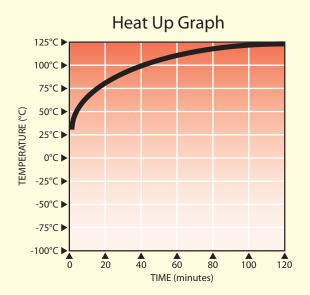


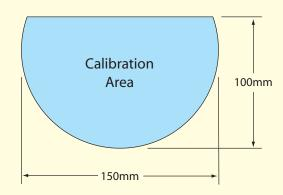


Model	798L	798M	798H	798EHT
Temp Range	-80°C – 125°C	-40°C – 125°C	30°C – 200°C	30°C – 300°C
Volume		150mm Diameter, 300	Omm Deep (5 litres)	
Absolute Stability	±0.030°C (Methanol, -80°C)	±0.017°C (Methanol, -40°C)	±0.015°C (Oil, 125°C)	±0.015°C (Oil, 250°C)
Vertical Uniformity	±0.002°C (Oil, 50°C)	±0.002°C (Oil, 50°C)	±0.002°C (Oil, 125°C)	±0.005°C (Oil, 200°C)
Heating time		25°C to 200°C < 60	minutes (C10 Oil)	
Cooling time	A	Ambient to -80 $^{\circ}$ C $<$ 13	Ominutes (Methanol)	
Communications	Includes Serial Interface, PC Cable and Software			
Dimensions	405mm Wic	de, 610mm Deep, 940r	mm High (870mm to	Top Panel)
Weight	59kg	46kg	33kg	33kg
Safety		Compliant to Cl	E Regulations	
Power	2.5kW 110V 50/60Hz or 230V 50/60Hz	1.5kW 110V 50/60Hz or 230V 50/60Hz	800W 110V 50/60Hz or 230V 50/60Hz	800W 110V 50/60Hz or 230V 50/60Hz
How to Order	798L	798M	798H	798EHT
Refer to Evaluation Report for Full Details				









Accesories - Refer to 'Liquid Selection Guide' on page 73 for information on liquids and important Health and Safety Information

Equalizing Block

798-05-02A

Aluminium Equalizing
Block, 4 pockets,
8mm diameter,
160mm deep

798-05-02B

Copper Equalizing
Block, 4 pockets,
8mm diameter,
160mm deep

798-05-02C

Special Aluminium
Equalizing Block
To suit customer
requirements.

798-05-02D

Special Copper

Dual Cell Holder

Lid

798-05-03 Standard Dual Cell Holder Includes interchangeable Cell adaptors

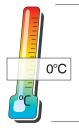
Equalizing Block To suit customer requirements.

798-05-01 Liquid Volume Lid

Included

Sensor Holder 798-05-04 Thermometer Support Kit Holds up to 12 sensors between 3mm diameter and 8mm diameter Fixed Point Cells Mercury Triple Point Cell -38.8344°C 17724 B12 Triple Point Cell 0.01°C 17401 Gallium Melt Point Cell 29.7646°C Slim Gallium Melt Point Cell 29.7646°C 17401M Indium Freeze Point Cell 156.5985°C 17668ML





Stirred Ice / Water Bath 813

- 350mm Immersion Depth
- 8L Capacity
- 0°C created by stirred ice/water mixture

The most used temperature for calibration is 0°C.

The normal way of creating 0°C is via a mixture of ice and water in a Dewar Flask.

However, this can give errors of up to 4°C because water is densest at 4°C and so as the ice melts the temperatures at the bottom of the flask can rise to 4°C.

In the design of the ice flask offered by Isothermal Technology Ltd., these problems have been eliminated by stirring the water/ice mixture and segregating the ice from the water in the measuring zone.

This stirred ice/water bath is designed and built according to National Laboratory recommendations.

Using demineralised water, accuracies of ± 0.005 K are obtainable. Typically the bath will last for 4 hours before recharging with ice.

The ice is contained around and below the compartment where up to 4 probes can be placed for calibration or referencing purposes.

An option permits a water triple point cell to be maintained within the stirred ice bath.



Model 813

Accuracy using $0^{\circ}\text{C} \pm 0.005\text{K}$ Demineralised water

Capacity 8 litres (approx.)

Depth of immersion 350 mm

Accuracy using comparison techniques

Power 50W, 108-130 or 208-240VAC,

50/60Hz

±0.001°C

Dimensions Height 580 mm

Width 420 mm (including handle)

Depth 250 mm Weight 15 kgs

Options


814/01b Copper Equalising Block 814/02 Mercury Thermometer Support Kit 814-06-02 Small Water Triple Point Cell Kit 814-06-04 Large Water Triple Point Cell Kit

How to Order

813 Stirred Ice Bath

Please specify voltage required





Large Volume Calibration Bath **Model 820**

- Large volume for calibration of a number of sensors,
- Wide temperature range 30°C to 200°C
- Good comparison accuracy ±0.01°C

If you have a large number of sensors to calibrate then this economically priced stirred liquid bath is the solution.

The 820 bath has been introduced to provide a liquid calibration bath with a large volume. This is to allow the bath to be used with many temperature probes simultaneously immersed in the bath or with accessories. It may also be used to maintain standard resistors at a constant temperature.

The liquid in the bath is heated to the set temperature and circulated by a propeller system.

The Aquarium is of robust construction and the liquid is contained in a stainless steel insulated enclosure which has a calibration volume 185mm long x 140mm wide x 300mm deep.

Refer to 'Liquid Selection Guide' on page 73 for information on liquids and important Health and Safety Information.



Model 820

Temp Range 30°C – 200°C

Volume 185 x 140 x 300mm (15 litres)

Absolute $\pm 0.003^{\circ}$ C (Direct in water, 50°C) Stability $\pm 0.020^{\circ}$ C (Direct in VH Oil, 200°C)

Uniformity 0.005°C - between corners at 100mm depth

Heating time 50°C to 200°C < 145 minutes (VH Oil)

Communications Includes Serial Interface, PC Cable and

Software

Dimensions 240mm wide

378mm deep 645mm high overall

Weight 17kg

Safety Compliant to CE Regulations

Power 1kW 108-130 or 208-240V, 50/60Hz

Refer to Evaluation Report for Full Details

Accessories

820/01 Standard Resistor Holder
820/02 Standard Aluminium Equalising Block
820/02S Special Drilling Equalising Block

915/07 Medium Viscosity Oil 40°C to 180°C 915/08 High Viscosity Oil 150°C to 250°C 915/09 VH Temperature Oil 50°C to 288°C

932-19-72 Standard Resistor Oil

How to Order

820 Large Volume Liquid Calibration Bath

Please specify voltage required



Liquid Selection Guide

When selecting a liquid for a calibration bath a number for factors need to be taken into account, temperature range, health and safety considerations, cost and operating life. For a specific fluid its properties such as boiling point, viscosity, specific heat and expansion coefficient need to be considered.

If calibrating over a limited range, say from 5°C to 90°C then water may be used with is ideal in many ways - low cost, safe and readily available.

For many labs though there will be a requirement to calibrate over much wider ranges.

For low temperature calibration alcohol or a mixture of alcohol and water can be used. Methanol is commonly chosen as it is easily obtained and relatively low cost. Methanol is both toxic and flammable and must be used with care.

There are non toxic alternatives to Methanol, including Florinert™ from 3M™ and Halocarbon 0.8 from Halocarbon. The disadvantage is that these fluids are expensive compared to Methanol see www.3m. com and www.halocarbon.com for further information.

For high temperature calibration the choice is usually that of a silicone oil. Silicone oils can be used at low temperatures too but icing can be a problem, particularly if a bath is used for long periods at low temperatures.

The practise at Isotech is to use one bath with a low temperature liquid, and a second with oil for higher temperatures and this is our recommendation. If an oil is used below the dew point water will condense into the open bath. If the bath is then used above 100°C the expansion of water present in the bath to steam can force the liquid from the bath creating a serious hazard. This is true for all open oil baths and the reason why Isotech do not recommend using an oil both below the dew point, and then above 100°C


Isotech Oils for Hydra, Orion and 915						
		Minimum Temperature	Maximum Temperature			
915/07	Medium Silicon Oil	40°C	180°C			
915/08	High Silicon Oil	150°C	250°C			
915/09	Very High Silicon Oil	40°C	288°C			
936-06-07	C10 Silicon Oil	-35°C	140°C			
580-06-09	C20 Silicon Oil	20°C	200°C			

Provision for adequate fume extraction needs to be made when using any open liquid bath.

The requirement will vary depending on the liquid used, and the temperature range.







Fluidized Calibration Bath Model 875

- Wide Temperature Range, High Accuracy
- Safe, sealed no powder loss into laboratory
- Comparison Calibration or use with Fixed Points

The Isotech fluidized calibration bath out performs dangerous salt baths in all respects: wider temperature range, less hazardous and better uncertainties. The bath is the result of 20 years research and development into flow patterns, powder technology and filtration. Recent developments have enabled the baths facilities to be extended even further, it is now eminently suitable for Liquid in glass thermometer calibration. To achieve this the filter and exhaust system were re-designed to cope with the increased level of powder needed for Liquid In Glass thermometer calibration.

The result is a calibration system to National Standards. The performance is only matched by heat pipe technology. The profiles are so small that the bath has been used by National Laboratories for fixed points of Indium through Aluminum, with great success. In comparison mode 2 sigma uncertainties of $\pm 0.020^{\circ}\text{C}$ at 300°C and $\pm 0.035^{\circ}\text{C}$ at 660°C can be obtained.

This is the only product capable of covering a very wide temperature range without a change of thermal media. Like most fluidized bed baths, the 875 bath consists of a container of aluminum oxide powder with a porous base plate. Sufficient air is passed through the base plate to motivate the powder into a fluid like state so that it will flow, display buoyancy effects and have good heat transfer characteristics.



A disadvantage of many fluidized-bed baths is that good temperature stability and uniformity cannot be achieved in the fluidized medium itself. They are obtained by using large metal blocks or by inhibiting the fluidizing action in the powder around the work piece - either locally, or by completely collapsing the bed at the required temperature, this is not the case with the 875. A full evaluation report is available upon request.

Model 875

Temp Range 50°C - 700°C

Volume (875/02) 67mm diameter, 475mm deep

Heating time 50°C to 700°C < 240 minutes

Compressed Air Supply 1 BAR, 30 litres/minute at 100°C (50 L max)

Communications Includes Serial Interface, PC Cable and Software

Dimensions 580mm Wide, 640mm Deep, 1570mm High (880mm to Top Panel)

Weight 85kg (including 22Kg of Alumina Powder)

Safety Compliant to CE Regulations

Power 3kW (3 x 1kW heaters), 208-240V, 50/60Hz **How to Order** Model 875 Fluidized Calibration Bath

Refer to Evaluation Report for Full Details





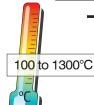
Accessories

The following options are available:

- **875/09a** Adjustable height aluminium bronze equalising block. Eight 8mm pockets x 240mm deep.
- 875/02 Calibration Tube. As fitted as standard. This enables a calibration volume of 67mm inside diameter and 475mm deep. This calibration tube is supplied and fitted as standard.
- 875/03 Oil free compressor and connecting tube. Used to supply air to the fluidized bed where an independent air supply is not available within the laboratory.
- 875/04 Alumina powder specifically chosen for this application, supplied in a 25kg container.
- 875/06 Liquid in Glass Thermometer Support Gantry System consisting of a multi-tube probe holder with ten 10.80mm by 470mm deep pockets, four support pillars and an adjustable stainless steel gantry with holes corresponding to the probe holder, to locate up to ten thermometers simultaneously. Thermometer collars and 'O' rings (10 off) are included with the assembly.
- 875/07 The multi-tube probe holder, described under 875/06 is available separately upon request.
- 875/08 Monocular and Support. Useful for viewing and magnifying the liquid column within the thermometer being calibrated. This ancillary piece of equipment is used in conjunction with

Note: The bath is fully commissioned, tested and charged with the correct amount of aluminium oxide powder before despatch.





Thermocouple Calibration Furnace Model 877

- Accuracy 0.25°C at 1000°C
- Central Zone of Zero Heat flux
- Range 100°C to 1300°C

The Saturn spherical furnace comprises a number of concentric shells. The outer shell of spun metal is for containment and support. Inside this is a layer of ceramic fibre. Within the fibre is a ceramic spherical mantle containing the heater windings. In the centre of the furnace is a solid cast ceramic sphere with 8 or 16 tubes, to be used for the thermocouples requiring calibration.

Isotech's calibration furnace is revolutionary from a number of aspects:

It is spherical, and its design ensures a central zone of constant temperature.

Thermocouples are inserted around the circumference of the furnace. When fully inserted the measuring junctions are within a few millimeters of each other at the centre of the sphere.

Up to 15 thermocouples can be calibrated simultaneously. The accuracy is between ±0.25°C and ±0.1°C at 1000°C.

Larger tube diameters will give larger gradients, as will larger numbers of tubes. The precision of this furnace has previously been achieved only by using heat pipes.

Because of the design the price is only one half to one third that of a bath with comparable accuracy and much smaller capacity of calibration.

The use of newly developed modern ceramic materials has enabled high accuracy, low mass and high stability to be obtained. The Saturn system will not contaminate your thermocouples unlike some furnaces that have metal equalizing blocks.



Model 877

Temperature Range 100°C to 1300°C 8 as standard

Calibration Points 16 to special requirements 4 x 6mm + 4 x 8mm

Diameter of Sensors Depth of immersion 180mm

±0.25°C to ±0.1°C at 1000°C Accuracy

(using comparison techniques.)

Warm-up times* 1 hour to 700°C 3 hours to 1300°C

Stabilisation time* 1 hour to ±0.25°C

Supplied as standard with serial Communications interface. PC adaptor cable, and Cal

NotePad.

3kW, 208-240Vac, 50/60Hz Power

3kW, 115Vac, 50/60Hz

425 mm Diameter **Dimensions**

Weight 25 kgs

*These times may increase as the windings age or if the supply voltage is low.

Accessories

877/01 Equalising Block 4 x 8mm + 4 x 6mm i.d.

877/01S Equalising Block 16 x 6mm (special) 877/01E Equalising Block - Other configurations

(consult Isotech)

877/02 Platinum Foil Temperature Barrier

How to Order

877 Thermocouple Calibration Facility including Standard

Equalising Block.

Please specify voltage required



Blackbody Option



Thermocouple Calibration



Note:

Spherical furnaces are normally supplied 240 Volts, 50 Hz, 3 kW with 8 sensor insertion points, one of which is used to house the control thermocouple. Eight tubes with a nominal internal diameter of 6 mm have been found to give a very good and stable performance. It is the configuration around which the specification has been written.

OPTIONS

To special order, the following options are available, please contact Isotech for details.

- 1 16 Thermocouple Inserts. Because of the extra thermal mass involved in offering this option, an extra 30 minutes should be allowed for full stabilisation.
- 2 Larger Thermocouple Inserts. Inserts of up to 10mm (0.4 inches) diameter can be accommodated in the furnace. Please consult Isotech.
- 3 Platinum wrap can be fitted. Isotech wrap the insert of the Saturn in Platinum foil. Reducing the gradient at 1000° C to an unmeasurable value (less than 1μ V difference from 2 type R Thermocouples).
- 4 Blackbody Option.

Each thermocouple is completely isolated in a gas tight closed end tube to prevent any contamination problems during calibration.

Normally the windings will require replacing after a few years of operating (dependent on work cycle) and so the furnace has been designed with ease of maintenance in mind. A spare set of windings is provided free with each furnace, as is a comprehensive handbook.

The external control system uses power feedback to stabilise against supply voltage changes providing greater stability. A digital filter circuit ensures high integrity of measurement, correcting for drift and noise





Introducing Absolute Calibration with ITS-90 Fixed Point Cells

For calibration to the smallest of uncertainties thermometers are calibrated by placing them into a series of Fixed Point Cells. For example pure aluminum freezes at 660.323°C so by first melting a cell containing pure aluminum, then placing a thermometer into it as the metal changes state, from a liquid to a solid, a very precise calibration point is realized.

This absolute or fixed point calibration is performed by National Metrology Institutes providing primary standards and directly realizing the International Temperature Scale, ITS-90. Isotech's solutions for Primary Standards are found in a separate publication, "Volume 1: Solutions for Primary & Secondary Laboratories."

Isotech also offer a range of ITS-90 Fixed Point systems that are less expensive, easier to use and more robust than the larger cells used by the international NMIs.

For some countries, where the local industry needs are less demanding Slim Cells are used by NMIs and Isotech can offer UKAS calibration with uncertainties from 0.5mk to 2mK over the range -38°C to 660°C.

Users in industrial and secondary laboratories benefit from using Slim Cells to calibrate to smaller uncertainties than is possible with dry blocks or liquid baths. The Isotech Slim Water Triple Point Cell is comparable in cost to a specially drilled metal insert, putting it in the reach of all calibration engineers. Using a Water Triple Point Cell allows cost effective checking of standards

between calibrations, and to help determine when a thermometer needs recalibration. Water triple point cells have uncertainties less than 0.001°C at a very modest cost.

In order to use an ITS-90 Fixed Point Cell, apparatus is needed, it must create a zone of constant temperature around the cell so that the cell can melt of freeze uniformly. Isotech equipment uses multi zone heating or for optimal performance a heat pipe or heat siphon. To calibrate a thermometer it must be sufficiently immersed that further immersion would make no temperature change to the thermometer.

A new innovation from Isotech is the Isothermal Tower, which combines apparatus, a heat siphon, fixed point cell and an immersion compensation device.* The Isothermal Towers are simple to use integrated devices providing optimal performance.

There are also ranges of apparatus that can accept a range of cells, see table opposite. These models can also be used without cells, including use as Dry Blocks for immersion depths of up to 300mm - ideal for larger sensors.

* Patents applied for



Fixed Point	State	Temperature °C
Argon	Triple Point	-189.3442
Mercury	Triple Point	-38.8344
Water	Triple Point	0.010
Gallium	Melt Point	29.7646
Indium	Freeze Point	156.5985
Tin	Freeze Point	231.928
Zinc	Freeze Point	419.527
Aluminium	Freeze Point	660.323
Silver	Freeze Point	961.78



Equipment

The ITS-90 Cell needs equipment in order to melt, freeze or maintain it. Many combinations of Isotech equipment can be used; liquid baths, dry blocks and furnaces.

Isotech have a range of Dry Blocks that allow the fixed points to be easily realized at an affordable price. The combination allows you to calibrate at a "Point On The Temperature Scale" hence the name POTTS.

Point	Temperature	Suitable Apparatus	
Mercury	-38.8344°C	Europa	
B8 Water Triple Point	0.01°C	Europa Venus	
B12 Water Triple Point	0.01°C	Oceanus	
Gallium	29.7646°C	Europa Venus Calisto	
Indium	156.5985°C	Medusa 510 Medusa 511 ISOTower 490	
Tin	213.928°C	Medusa 510 Medusa 511 ISOTower 491	
Zinc	419.527°C	Medusa 510 Medusa 511 ISOTower 492	
Aluminium	660.323°C	Medusa 510 Medusa 511 ISOTower 493	
Silver	961.78°C	Oberon	
Copper	1084.62°C	Oberon	ONLY (III)

ISOTowers are intergrated devices including the ITS-90 Fixed Point Cell





ITS-90 Isothermal Towers ISOTower

- High accuracy
- Fast to temperature
- Simple to use

The most accurately defined temperatures are those defining points (fixed points) of ITS-90.

The leading Primary Laboratories use large fixed point cells in deep calibration furnaces that utilise Heat Pipes to eliminate temperature gradients. This combination of cell and furnace gives the smallest of uncertainties.

In Isothermal Towers the fixed point cell and heat pipe (or heat siphon) have been combined (patent applied for) to produce the ideal realisations for calibrating standard thermometers.

Thermometers can only be calibrated accurately if they are immersed sufficiently.

In Isothermal Towers a heated block (Immersion Compensator, patent applied for) sits on top the heat siphon/cell to fully compensate for the immersion characteristics of the unit under test.

The Isothermal Towers performance has been fully evaluated against the most detailed and demanding requirements ever written: CCT/2000-13.

All Isothermal Towers; Indium, Tin, Zinc and Aluminium meet all the requirements of CCT/2000-13 allowing laboratories to realise the smallest uncertainties, at a fraction of the cost of conventional Metrology Furnaces with Primary Standard Cells

You can purchase three Isothermal Towers; Tin, Zinc and Aluminium for a similar price as one conventional cell and heat pipe apparatus!



Isothermal Towers are simple to use, and very robust. Operation is risk free, as a combined apparatus there is no need to handle a fragile cell. No need for specialist training courses. Isothermal Towers remove the mystery from fixed point calibration.

Easily set to provide a melt or freeze of 24 hours or more, lending themselves for automatic calibration and providing your lab with an all day long plateau.





Perfect Audit Item

As an audit item, an accreditation authority can send the device to laboratories for intercomparison.

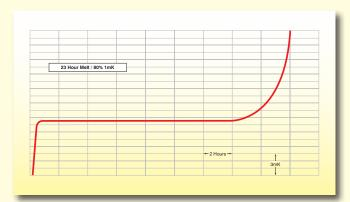
Because the cell, apparatus and immersion compensator are a single entity, the performance is unambiguous unlike existing systems where cell and apparatus are often separated during intercomparison. Accreditation authorities love them.

Available to Hire

Additionally Isothermal Towers are available to hire from Isotech and a growing number of Isotech Distributors to allow laboratories to audit themselves by intercomparing their cells and standard thermometers to a UKAS calibrated Isothermal Tower.

Transportable

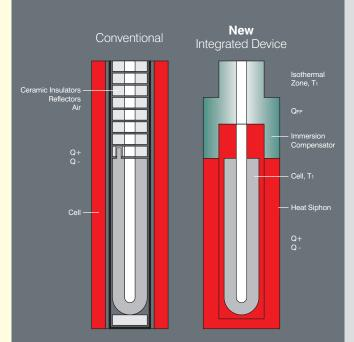
ITS-90 Isothermal Towers are transportable by carrier; there are no fragile glass parts!





Isothermal Towers include a traceable calibration certificate.
 This includes a graph of one freeze, one melt plateau and a certificate of purity for the metal inside the siphonic cell.
 As an option, UKAS calibration is available to one of two services, see table over for the uncertainties.

Full data available at www.isotech.co.uk/isotower



A fixed point cell is not long enough to eliminate heat conductance along the thermometer calibrated in it.

Currently, using long furnaces, heat shunts and reflective baffles an attempt is made to reduce these losses.

The ISO lower uses a combined metal clad fixed point cell and heat siphon, which when heated provides an isothermal environment for the metal within to change state. The outer wall of the cell becomes the inner wall of the heat siphon with cost as well as performance benefits.

Additionally an Immersion Compensator is used to compensate for the stem conduction problems caused when a thermometer under test is not sufficiently immersed into a fixed point cell.

Benefits of the ISOTower over a conventional Quartz Cell and Apparatus

ISOTower

- Robust no glass parts
- Easily Transported
- Integrated Device known immersion characteristics
- Uniquely integrated cell, apparatus and correction for thermometer stem conduction
- Simple and safe to use with increased confidence in results

Conventional Quartz Cell and Apparatus

- Fragile and Risk of Breakage
- Difficult and expensive to Transport
- Cell certified separate from apparatus, stem conduction unknown



Specification

Model	490	491	492	493
ITS-90 Point	Indium	Tin	Zinc	Aluminium
Temperature	156.5985°C	231.928°C	419.527°C	660.323°C
Metal Purity	6N	6N	6N	6N
Plateau Duration		LIn to	30 hrs	

UKAS Uncertainty: Premium Service* ± 0.7 mK
UKAS Uncertainty: Standard Service* ± 2 mK
Heating Time 2 hrs

Pocket Diameter

Total Immersion Depth

Depth of metal surface to bottom of reentrant tube

PC Interface

Power

Voltage

Dimensions

Weight

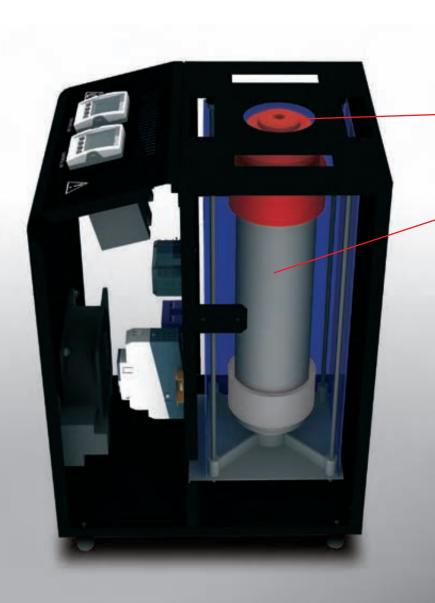
Tin	Zinc	Alum			
231.928°C	419.527°C	660.3			
6N	6N	6			
Up to	30 hrs				
±0.8mK	±1mK	±2			
±2mK	±2mK	±6			
2 hrs	2 hrs	2			
8 mm					
290 mm					
180 mm					
Supplied with PC Cable and Software					

2mK

3mK

hrs

900 Watts 110 Vac or 230 Vac 50/60Hz H 430 mm x W 310 mm x D 300 mm 15kg



Immersion Compensator*

Fully compensates for the immersion characteristics of the thermometer under test.

Siphonic Cell*

A combined Fixed Point Cell and Heat Pipe

The outer wall of the fixed point cell is the inner wall of the heat pipe or siphon, thus integrating the cell and its apparatus, giving a guaranteed performance from the cell.

*Patent applied for

^{*} UKAS Calibration is Optional, Uncertainties apply to whole system

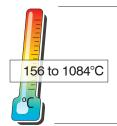




For more information about ISOTowers or any other services or products in the Isotech range, please refer to our website www.isotech.co.uk







Slim Fixed Point Cells Sealed

- Ultra Pure >99.9999% 6N
- 35 Year Plus History
- For Optimal Realisations

Water

The Isotech B8 30 130 Cell is small enough to fit into portable Dry Blocks such as the Venus and Europa models. For the larger blocks like the Oceanus Isotech recommend the B 12 46 210 with its increased immersion depth

Gallium and Mercury Cells

Like the B8 Cell the Slim Gallium Cell can be used in portable blocks like the Venus and Europa, or in stirred liquid baths. The Hydra and Orion have accessories available to support the cells.

Indium to Copper

Isotech's Slim Cells have been in constant use since their introduction in 1990. The cells have always been made from the highest quality graphite and 6N (99.9999%) pure metals.

After further investment in the lab, and gaining smaller uncertainties from UKAS, we reviewed and further refined our range of metal clad cells to give better accuracy and performance. The new professional ranges of cells have more metal inside providing an active immersion depth in the metal of 160mm.

Metal Clad

Isotech produced the first metal clad cells in 1990 and have much experience in the manufacture and calibration of high quality proven metal clad cells.

Metal clad cells are recommend for all points from Indium to Aluminium.

Quartz Clad

These cells are recommended for Silver and Copper points, whilst available for the lower temperature points the metal clad versions are recommended as they are more robust, have the same performance and are more cost effective.

Equipment for Slim Cells

The Slim Cells can be used in the same apparatus as the larger cells, and the greater immersion depth will give the lowest uncertainties.



Cost effective dedicated desktop apparatus like the POTTS, "Points on the Temperature Scale" can be used to automatically bring the cell to the plateau. These simple to use systems conveniently provide long flat plateau for low uncertainty calibration of thermometers.

UKAS certification of our Slim Cells

te 5

The new, longer metal clad fixed point cells are intercompared to our reference cells for smallest uncertainties. Isotech now offer two UKAS services depending on the amount of measurements we make on the cell under test.

In our standard and recommended service we perform one melt, one freeze and one intercomparison. In our premium service, in order to reduce uncertainties we perform two or three melts, two or three freezes and two intercomparisons.

The two optional UKAS services with the uncertainties are tabulated below:

Isotech UKAS Calibration Uncertainties (k=2)

Cell	Premium Service UKAS Schedule Note 4	Standard Service UKAS Schedule Not
Mercury	±0.5mK	±1mK
Water	±0.1mK (B12)	±0.5mK
Gallium	±0.5mK	±1mK
Indium	±0.7mK	±2mK
Tin	±0.8mK	±2mK
Zinc	±1mK	±2mK
Aluminium	±2mK	±6mK




The latest schedule can be found on the Isotech website or at www.ukas.org



Available Types Cells	Temperature	Uncertainty ¹	Additional Uncertainty ²	Model Metal Clad	Model
Water	0.01°C	±0.5mk	±0.3mk	N/A	B8 30 130
Water	0.01°C	±0.1mk	±0.3mk	N/A	B12 40 210
Water	0.01°C	±0.1mk	±0.3mk	N/A	B12 46 210
Gallium	29.7646°C	±0.5mk	±0.3mk	17401M	N/A
Mercury	-38.8344°C	±0.5mk	±0.1mk	17724M	N/A
Higher Temperature	.				Quartz Clad
Indium	156.5985°C	±0.7mk	±0.7mk	17668ML	17668QS
Tin	231.928°C	±0.8mk	±0.8mk	17669ML	17669QS
Zinc	419.527°C	±1mk	±1.5mk	17671ML	17671QS
Aluminium	660.323°C	±2mk	±3mk	17672ML	17672QS
Silver	961.78°C	±30mk		N/A	17673QS
Copper	1084.62°C			N/A	17674QS

Isotech cells are of the highest purity available. Open cells conform to CCT/2000-13. Sealed cells are sealed to one atmosphere with 6N pure argon at the freeze temperature.



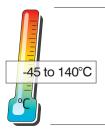
Cell	Outside Dia.	Inside Dia.	Height	Material Depth
Slim Metal	37	8	220	160
Slim Quartz	38	8	226	160
Slim Mercury	36	9	235+140	130
Slim Gallium	35	10	200+45	140
Water B8 30 130	30	8	160	130
Water B12 40 210	40	12	365	210
Water B12 46 210	46	12	365	210

A free report is available, www.isotech.co.uk/pdfs/SlimCells.pdf

N.B. Other SPRTs may give different results depending on the stem conduction properties.

- 1. The uncertainty applies when the cells are sufficiently immersed in deep apparatus.
- 2. When these cells are used in bench-top apparatus the additional uncertainty should be included for stem conduction effects. The value is typical for the 670 SPRT, others SPRTs may give different results depending on the stem conduction properties.





POTTS Europa-6

- Use with Mercury, Water or Gallium Cells
- Multi Function Calibration Service
- Fast Response

The multi-functions of the Europa-6 is a unique award winning concept from Isotech.

The Europa-6 is a complete calibration laboratory working over the temperature range 65° C below ambient temperature to $+140^{\circ}$ C. It permits the calibration of temperature sensors absolutely (at fixed points of the ITS-90 scale) or by comparison to a reference standard.

It will calibrate both contact and non-contact thermometers such as optical pyrometers, surface sensors, as well as thermistors, thermocouples and resistance thermometers, whether they are short, long or odd shaped. Further it permits maintenance of reference standards by confirming the Water Triple Point at regular intervals.

The Europa-6 has a calibration volume of 35mm diameter by 160mm deep and is supplied with the very latest technology digital indicator and controller making the Europa-6 a complete self-contained calibration laboratory.

The Europa-6 offers unprecedented accuracies of 0.001°C (2 Sigma) at the Water Triple Point and the Gallium melt temperature of 29.7646°C and the Mercury Triple Point of -38.8344°C.



Model 52

Temperature Range 65°C below ambient to +140°C

Absolute minimum -45°C

temperature

Absolute stabilities over 30 minutes:
Metal Block Bath ±0.03°C

 Stirred Liquid Bath
 ±0.025°C

 Ice/Water Bath
 ±0.001°C

 Black Body Source
 ±0.3°C

Surface Sensor
Calibrator $\pm 0.5^{\circ}$ C
ITS-90 Fixed Point $\pm 0.001^{\circ}$ C

Heating / Cooling See Graph (opposite)

Stabilisation Times 10 minutes

Calibration volume 35mm diameter x 160mm deep

Uniformity ±0.018°C

Controller Resolution 0.1 to 0.01 (4 digit display)
Indicator Resolution 0.1 to 0.01 (4 digit display)

Indicator Units °C, °F, K

Communications Supplied as standard with serial interface,

PC adaptor cable and Cal Notepad.

Power 300W, 108-130 or 208-240VAC, 50/60Hz

Dimensions Height 322mm
Width 176mm

Depth 262mm Weight 14kg

How to order

520 Europa-6 POTTS

Please specify voltage required



















EUROPA-6 Heat Up / Cool Down GRAPH with insert fitted



Accessories

Metal Block Bath Standard Insert 2 x 4.5 mm, 2 x 6.4 mm, 1 x 8 mm and 1 x 9.5 mm holes x 155 mm deep.

Non-standard Insert - please consult Isotech

Stirred Liquid Bath Stirred Liquid Container (For alcohols, water & oil)

> C10 Oil (-35°C +140°C) 0.1 litre required Liquid in Glass Thermometer Support kit

Stirred Ice/Water Bath Stirred Liquid Container (For alcohols, water & oil)

Liquid in Glass Thermometer Support kit

Blackbody Source Blackbody Target

Surface Sensor Calibrator Surface Sensor Calibrator Kit


ITS-90 Fixed Point ITL M 17724M Slim Triple Point of Mercury Cell

ITL M 17401M Slim Gallium Melting Point Cell

B8 Slim Triple Point of Water Cell

Semi-Standard Probe 935-14-82 Carrying Case 931-22-64 UKAS 5 Point Comparison Calibration





- Use with Water and Gallium Fixed Points
- Can also be used as a Dry Block, Liquid Bath
- -25°C to 140°C

The multi-functions of the Oceanus-6 is a unique concept from Isotech, so unique that it is currently the subject of a patent application.

The Oceanus-6 is a complete calibration laboratory working over the temperature range 45° C below ambient temperature to $+140^{\circ}$ C. It permits the calibration of temperature sensors absolutely (at fixed points of the ITS-90 scale) or by comparison to a reference standard.

It will calibrate both contact and non-contact thermometers such as optical pyrometers, surface sensors, liquid in glass thermometers as well as thermistors, thermocouples and resistance thermometers, whether they are short, long or odd shaped. Further it permits maintenance of reference standards by confirming the Ice or Water triple point at regular intervals.

The Oceanus-6 has a calibration volume of 52mm diameter and 300mm deep and is supplied with the very latest technology digital indicator, timer and controller making the Oceanus-6 a complete self-contained calibration laboratory.

The Oceanus-6 offers unprecedented accuracies of $\pm 0.0002^{\circ}\text{C}$ (2 Sigma) at the Water triple point and the Gallium melt temperature of 29.7646°C and up to $\pm 0.005^{\circ}\text{C}$ in the stirred liquid bath option (by comparison).

POTTS Oceanus-6

Automated Calibration using Fixed Point Cells. Temperature range 45°C below ambient to +110°C. Calibrate absolutely at the fixed points of ITS-90 or by comparison













Model 580

Temperature Range 45°C below ambient

to +140°C

Absolute minimum

temperature

-45°C

Absolute stabilities over 30 minutes:

Metal Block Bath $\pm 0.03^{\circ}$ CStirred Liquid Bath $\pm 0.025^{\circ}$ CIce/Water Bath $\pm 0.001^{\circ}$ CBlack Body Source $\pm 0.3^{\circ}$ CSurface Sensor $\pm 0.5^{\circ}$ C

Calibrator

ITS-90 Fixed Point ±0.0002°C
Heating / Cooling See Graph
Stabilisation Times 10 minutes

Calibration Volume 52mm x 300mm deep

Uniformity ±0.018°C

Controller Resolution 0.1 to 0.01 (4 digit display) Indicator Resolution 0.1 to 0.01 (4 digit display)

Indicator Units °C, °F, I

Communications Supplied as standard with serial

interface, PC adaptor cable and

Cal Notepad.

Power 300W, 108-130 or 208-240 VAC,

50/60Hz

Dimensions Height 430mm

Width 310mm Depth 300mm Weight 17kg

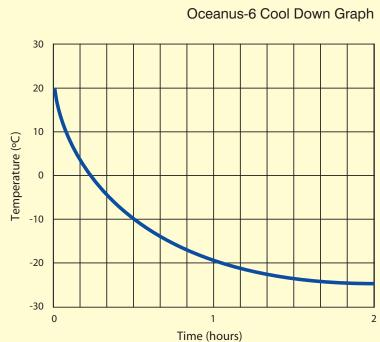
How to order

580 Oceanus-6 POTTS

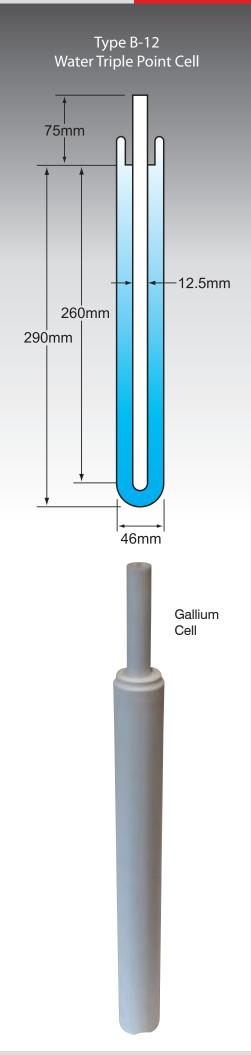
Please specify voltage required








Accessories Metal Block Bath Standard Insert 6 x 8mm holes x 250mm Adjustable Equalising Block Non-standard Insert - please consult Stirred Liquid Bath Stirred Liquid Container (For alcohols, water & oils) C10 Oil (-35°C to 140°C) 1L required Liquid in Glass Thermometer Support kit Stirred Ice/Water Bath Stirred Liquid Container (For alcohols, water & oils) Liquid in Glass Thermometer Support kit Blackbody Source Blackbody Target Surface Sensor Calibrator Surface Sensor Calibrator Kit ITS-90 Fixed Point B12 Water Triple Point Cell ITL M 17401 Gallium Melting Point Cell Semi-Standard Probe 935-14-85 Carrying Case 931-22-58 **UKAS 5 Point Comparison Calibration**







POTTS

510 Medusa & 511 Medusa

- High Capacity Deep Block
- Use for Comparison and Fixed Point Calibration
- Use with very long thermometers

Isotech have a wide range of Dry Blocks to suit probes requiring a large immersion depth. These products feature large and deep calibration volumes. As such they are less portable than the earlier Dry Blocks, but have higher capacities and retain outstanding temperature uniformity, this uniformity is so good that these larger products are also apparatus for Secondary Laboratories to realize the Fixed Points of ITS-90.

Medusa 510 has a maximum operating temperature of 550°C. The Medusa Model 511 can be used to 700°C and features three zone control. In addition to the main heating zone there are additional top and bottom heaters which compensate for the end losses creating a constant temperature zone across the well.

For Comparison Calibration the Medusa should be used with an insert, the standard insert has six 8mm pockets 250mm deep. Also available is an insert 44mm diameter x 170mm deep which is suspended from the top of the block so that the height is user adjustable. For flexibility the Medusa can also be used with accessories for infrared thermometers and surface sensors. The Medusa is available in two models, the BASIC (B) and the SITE (S). The B model includes a sophisticated temperature controller with a dual display for Set Temperature and Dry Block Temperature.

The S model includes a built-in digital thermometer to which an external standard thermometer can be connected giving greater accuracy, eliminating temperature gradient and loading errors. Also included in the site model is a timer which can set the bath between two temperatures, and automate ITS-90 fixed point operation. For Surface Sensor and Blackbody use an external thermometer is recommended. For laboratory accuracy the Medusa can be used with a high-end temperature indicator such as an Isotech TTI model.

Includes as standard: Windows Software, Computer Interface and a Ramp to Set Point Feature. Increased resolution of ± 0.01 available throughout the range via the PC interface and from 0.01 to +99.99 locally on the autoranging front display. The controller features multi-point block to display correction giving good absolute accuracy.

The S model has universal sensor input allowing Platinum Resistance Thermometers, Thermocouples (types K, N, R, S, L, B, PL2, T, J and E) along with Linear Process Inputs including 4-20mA current transmitters to be displayed on the in-built indicator. The indicator can be programmed with up to five calibration points to provide high accuracy digital probe matching. The indicator and controller are both addressable over the communications link.











Fixed Point Cells Available

Material	Temperature	Uncertainty
Gallium	29.7646°C	±0.0005°C
Indium	156.5985°C	±0.0007°C
Tin	231.928°C	±0.0008°C
Zinc	419.527°C	±0.001°C
Aluminium	660.323°C	±0.002°C

Premium calibration service uncertainties shown. See page 80 for full details.



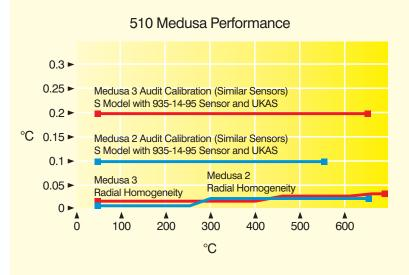
510 Metal Block Insert	510-06-01 510-06-02	Standard Insert Blank Insert Insert without pockets for	511 Surface Sensor Kit	511-06-06	Includes an insert and angled thermocouple
local machining 510-06-03 Special Insert Contact Isotech with	local machining	ITS-90 Fixed Points	ITL17668M	Gallium Slim Cell (510 only) Indium Slim Cell Tin Slim Cell	
	510-06-04	Adjustable Equalising Block		ITL17671M	Zinc Slim Cell Slim Aluminium Cell (511 only)
511 Metal Block Insert	511-06-01	Standard Insert	Slim Cell Holder		
	511-06-02	Blank Insert Insert without pockets for local machining	UKAS Calibration	UKAS Calib	pration available to Order
	511-06-03	Special Insert Contact Isotech with your requirements	Standard Probe	935-14-95	Platinum Resistance Thermometer for use up to 650°C
	511-06-04	Adjustable Equalising Block	Carrying Case	931-22-58	Sturdy case accommodates the unit
510 Blackbody Kit	510-06-05	Includes a Blackbody target and Sensor			with room for accessories
511 Blackbody Kit	511-06-05	Includes a Blackbody target and Sensor			
510 Surface Sensor Kit	510-06-06	Includes an insert and angled thermocouple			

Calibration and Uncertainty

A certificate, traceable to National Standards, is included as standard. Recommended is an optional UKAS five-point calibration.


The accuracy of the Medusa will depend very much on the mode of use, see the Uncertainty Graph for typical uncertainties. NTPL calculate the uncertainties to UKAS requirements. The Medusa meets the Calibration Capacity requirements of EA-10/13, "EA Guidelines on the Calibration of Temperature Block Calibrators."

range with the software included



Model	510 MEDUSA	511 MEDUSA 3	Indicator units	°C, °F, K	
Temperature Range	30°C to 550°C	50°C to 700°C	Power	108 to 130V or 208 to 240V	
Absolute stability over 30 minutes	Metal Block Bath Blackbody Source	±0.03°C ±0.1°C		50 / 60Hz 510: 1000 Watts	511: 1800 Watts
	Surface Sensor Calibr ITS-90 Fixed Point		Overall dimensions	Width 310mm	
Computer Interface	Included with Software	е		Depth 300mm Weight 510: 17kg	511: 25kg
Cools from	550°C to 30°C in 5 ho	urs			
Heats from	30°C to 550°C in 90 m	ninutes	How to Order		
Uncertainties	Refer to Uncertainties	Graph	510 Medusa or 511		
Calibration volume	45mm diameter by 28	5mm deep	Please specify model type, voltage and options require		
Standard Insert	Six 8mm pockets all 2	250mm deep			
Display Resolution	0.01 to 99.99 0.1 100.0 to 650.0 PC can display 0.01 a	cross whole			





POTTS Oberon

- Compact Heatpipe Furnace
- Suits Aluminium, Silver or Copper Fixed Points
- Can be used for comparison and infrared calibration

Model 426 is for Aluminium, Silver, Gold or Copper slim fixed point cells as well as for comparison calibration. Heatpipes provide the ideal conditions for the creation and maintenance of slim ITS-90 cells.

The furnace core is a specially-designed stress-free isothermal heat pipe, which provides a very low thermal gradient along the core working length.

The heatpipe is designed so that the inner wall is not subject to thermal expansion stresses from the outer wall before the heat pipe reaches conduction temperature. The working fluid is permanently and safely sealed within the plasma-arc welded enclosure.

The Oberon can be used with Blackbody Fixed Point Cells.



Oberon for Aluminium or Copper Slim Fixed Point Cells

Model 426

Temperature Range 450°C to 1100°C

Stability $\pm 0.05^{\circ}$ C Display resolution 0.1° C

Cavity size 50mm diameter 300mm deep

Time to temperature 4 hours

Communications Supplied as standard with serial

interface, PC adaptor cable and

Cal NotePad

Power 110 Vac, 1.5kW, 50/60Hz

(230 Vac Transformer available)

Dimensions Height 410mm

Width 415mm Depth 280mm Weight 30.5kgs Accessories

Metal Block Bath Standard Insert 6 x 8mm holes x

250mm deep

Non-standard Insert - please

consult Isotech

ITS-90 Fixed Point ITL M 17672QS Aluminium Quartz

Clad Slim Cell

Apparatus ITL M 17673QS Silver Quartz Clad

Slim Cell

ITL M 17674QS Copper Quartz

Clad Slim Cell

Inconel Basket including insulators

luding insulators

230/110V Transformer 935-19-43

426-04-00

How to order

426 Oberon High Temperature Furnace Please specify voltage required



POTTS Ease of Use

Using the metal clad slim cells couldn't be easier!

Long term stability

For the past seven years a set of metal clad slim cells have been part of our UKAS Secondary laboratory. An automated system puts the cells onto their melt plateau each day, every day of the year.

Complete melts and freezes are recorded each two years as part of our quality assurance program with the following results:

ln	No change
Sn	No change
Zn	No change
Al	No change

International Intercomparison

A set of metal clad slim cells from mercury through aluminium were tested at PTB by comparison to PTB's reference cells. All cells were within PTB's uncertainties.

Their results are summarised

Slim Cells	ΔΤ	Uncertainties
Hg 137	0	±1.5mK
ln 125	-1.4	±2mK
Sn 132	+1.4	±2mK
Zn 64	+0.3	±3.5mK
Al 160	+1	±5mK

An Example with a Medusa

Set the Medusa to a temperature 1°C above the cell's melt and wait!

Once the cell starts to melt you can use it all day to calibrate.

As you go home lower the Medusa temperature by 5°C and the cell will refreeze overnight ready for use again the next day.

Or like us, automate the process using a wall timer, to have cells melting all day every day.

With cells, apparatus and SPRT's you still need fixed resistors and an instrument. If you chose the standard recommended UKAS uncertainties you need a microK 250, two Standard Resistors with UKAS certificates and a temperature controlled environment to put them in.

If you chose the premier UKAS route then you need a microK 70 bridge as well as the resistors and temperature controlled environment.







Introduction to Temperature Calibration Software

Software

Isothermal Technology's range of calibration software saves you time, and lowers calibration costs. Isotech have a tested solution to calculate coefficients for Industrial Probes, for SPRTS, fit thermocouple error curves and fully automate the calibration of sensors.

ITS-90 Software

Icarus is software for the ITS-90 Laboratory to calculate between resistance and temperature for SPRTs. It allows for the calculation of coefficients and the printing of charts and certificates.

Cal NotePad

Isotech calibration equipment is supplied with Cal NotePad. This software allows equipment to be remotely controlled, monitored and the logging of data which can be imported into spreadsheet software. Cal NotePad supports the connection of both an Isotech Furnace, Bath, Block and an Isotech TTI Temperature Indicator.

I-Cal Easy Software

I-Cal Easy allows for the automatic calibration of temperature sensors, from controlling the calibration run to printing certificates and calculating coefficients.





Calibration Software **Icarus**

- Calculate SPRT Coefficients
- Print and Design Certificates
- Evaluation Version Available

Software for the Primary Laboratory

Icarus is designed to calculate and display the relationship between resistance and temperature for Standard Platinum Resistance Thermometers between the triple point of Hydrogen and the freezing point of Silver. All calculations are performed using the equations and values defined in the International Scale of 1990 (ITS-90).

Calculate ITS-90 Coefficients

Generate coefficients from data or data from coefficients

Design and Print Certificates

Use built in layouts including R vs T, T vs R, W vs T etc. Design your own certificates using HTML. Use powerful keywords and additional statements.

Check the calibration quality

Fit extra calibration points to the curve.

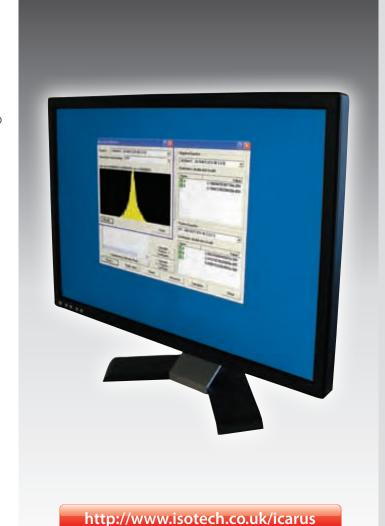
Create a distributable "Calculator" for any individual SPRT.

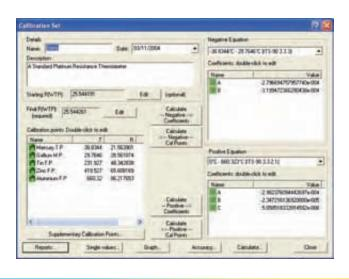
Accuracy Estimator

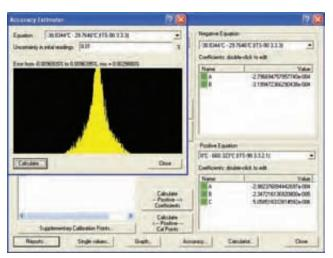
See Graphical Representation of data

Icarus is used at NTPL, if you have a recent certificate from Isotech for an SPRT it will have been created with Icarus.

Icarus has been tested and verified by Isotech and is available to save you lab time and increase confidence. The features of Icarus are as a result of requests made from Isotech Calibration Engineers. Quite simply if you calibrate SPRTs you need Icarus!









III Note Pad

Calibration Software Cal NotePad

- Easy to use Win98 Win XP
- Interface to Isotech Block Baths & Temperature Indicators
- Log Chart and Export data Control Calibration Bath Read Standard

The purpose of Cal NotePad (CNP) is to automatically log and display the temperature of an Isotech calibration bath together with the unit under test. Cal NotePad can be used with baths (or indicators) without PC interfaces by the user typing in values from the keyboard. The Cal NotePad can be used to identify the operator and the unit under test. With the click of a button data is logged with time information, it is also possible to log continually.

The calibration bath temperature can be changed from the PC or from the calibration baths controller - Cal NotePad will display the temperature changes as they occur on the re-scalable chart display.

For traceable calibration the unit under test should be compared to a calibrated standard thermometer. Cal NotePad can record the actual temperature of the bath from either the in-built indicator of an Isotech SITE model or from a variety of external instruments see list. If the external instrument has two channels (e.g. Isotech TTI) then the unit under test may be connected to channel B for logging with CNP. Alternatively the value can be typed in from the keyboard. Similarly the calibration bath controller value, actual temperature, SITE indicator value or unit under test value may also be entered manually.

Then the manually entered data is combined with that gathered automatically and the resultant file can be opened in an external application such as Excel for the preparation of reports, certificates etc.

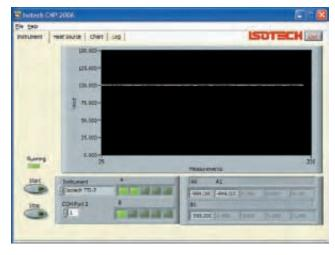
Cal NotePad is designed for ease of use, it will give a chart of the system. When the operator determines the system is stable - easily seen from the chart then clicking a button will record time, operator, serial numbers of unit under test along with controller and indicator values.

Cal NotePad can be used for semi-automatic calibration, see I-Cal Easy for a fully automated calibration solution.



http://www.isotech.co.uk/calnotepad.html





System Requirements

Laptop or Desktop Windows 98/2000/XP Serial Ports: RS232 or Adapaters

CNP is compatible with the following Isotech calibration equipment:-

Calibration Baths, Furnaces, Dry Block and POTT models with a serial interface.

Temperature Indicators:

Isotech milliK, TTI-1, TTI-2, TTI-5, TTI-6, TTI-7, TTI-10 and TTI 22





Calibration Software I-Cal Easy

- Fully Automatic Calibration
- Design and Print Certificates
- Calculate Coefficients
- Prints PRT and TC tables
- Supports more equipment
- Try the full version free for 30 days

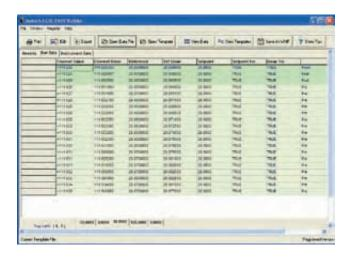
Use I-Cal Easy to automate sensor calibration, enter up to 20 calibration points and let the software set the bath, wait for stability and log the data automatically. Choose the stability criteria and how many points to record at each calibration temperature. Automatic temperature calibration the easy way.

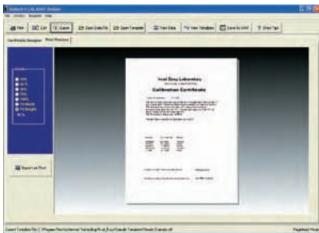
I-Cal Easy lets you use a built-in template or design your own certificate. Add text, data fields and graphics on single or multiple pages, then publish the calibration data to the certificate. Do you want to include or calculate coefficients? Then drag your data to the ITS-90 or Calender Van Duesen calculators. For thermocouples use the powerful regression calculator to fit error curves.

Other systems have limited the user with a built-in template and the need to pay extra for any changes, with I-Cal Easy just build in your own certificate in minutes!











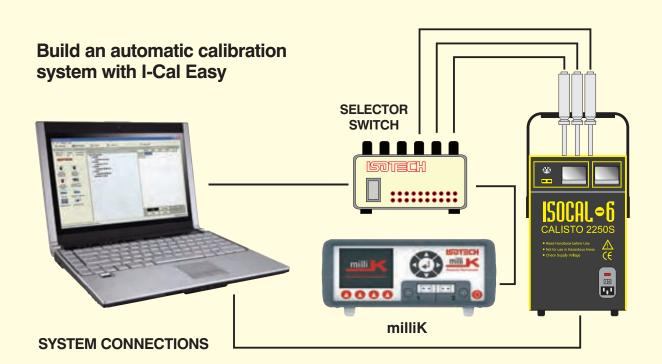
I-Cal Easy supports the TTI-7 and Isotech Dry Blocks, Liquid Baths and Calibration Furnaces. Additional support for other and third party instruments is available, contact Isotech for details.

I-Cal Easy provides a powerful but easy to use automatic calibration system. A graphical setup lets you drag and drop instruments and equipment onto the appropriate PC port - no need to create config files. In addition to the comprehensive manual balloon tips guide you as to the operation of each control. Once familiar with the system this balloon help feature can be turned off.

The criteria for stability can be set to suit all types of equipment; Dry Blocks, Liquid Baths and High Temperature Furnaces. Once the system is stable choose how many measurements to take at each calibration point and have the average value appear on the certificate. Create one or multiple page certificates, as many as required to suit different customers and different types of calibration, Thermocouple, Industrial PRTs and SPRTs. Drag and drop data and text fields onto the certificate, link to logos and other graphic elements.

The in-built calculator will calculate coefficients for both IEC 751, ITS-90 and for thermocouples you can choose what order of regression to fit an error curve. Try the demo version and see how easy it is to drag data to the calculator and export the results straight to a certificate.

Judge for yourself how this compares to any other software. The demonstration version will run without restriction for 30 days and enable you to learn how to use I-Cal Easy and save time by rapidly producing certificates to your own requirements. Try it and see why we are confident that I-Cal Easy is the market leader.



The number of sensors that can be calibrated depends upon the equipment used. Calibrate up to 16 sensors with two switch boxes, expandable to 32.

System Requirements

Desktop or Notepad PC Computer

Operating System Windows 98/2000/XP

800 X 600 / 16 bit display Display

(1024 X 768 recommended)

Serial Ports A maximum of three ports are required, one for the dry block, one for the TTI and one for the Switchboxes

(Two Switchboxes can be operated from a single port)

Note: Available in different languages -Spanish and Chinese currently available.

http://www.isotech.co.uk/icaleas



Calibration Services

Isotech's UKAS accredited calibration laboratory, Northern Temperature Primary Laboratory (NTPL), was established in 1980 and has grown to be a full scale laboratory providing calibration to the smallest of uncertainties. Isotech was the first UKAS laboratory to be accredited to calibrate ITS-90 Fixed Point Cells. Our accredited uncertainties are now smaller than many the scope of other accredited laboratories and smaller than most National Measurement Institutes.

NTPL comprises of three physically separate laboratories, A Primary Laboratory, A Secondary Laboratory and Calibration laboratory for Industrial products. Isotech can offer a tailored service to meet your needs be it a Dry Block calibration of the calibration of a standard for the primary lab.

NTPL is regularly visited by scientists form the the leading NMIs and provides a range of highly regarded training courses.

Extracts from the Schedule 42

Isotech UKAS Calibration Uncertainties (k=2) Calibration of SPRTs at Fixed Points Temperature Uncertainty

BP Nitrogen	-195.798°C	5mK
TP Argon	-189.3442°C	0.5mK
TP Mercury	-38.8344°C	0.24mK
TP Water	0.01°C	0.07mK
MP Gallium	29.7646°C	0.15mK
FP Indium	156.5985°C	1.0mK
FP Tin	231.928°C	1.0mK
FP Zinc	419.527°C	1.2mK
FP Aluminium	660.323°C	2.0mK
FP Silver	961.78°C	7mK

Calibration of ITS-90 Fixed Point Cells

TP Mercury	-38.8344°C	0.22mK
TP Water	0.01°C	0.07mK
MP Gallium	29.7646°C	0.07mK
FP Indium	156.5985°C	0.65mK
FP Tin	231.928°C	0.6mK
FP Zinc	419.527°C	0.9mK
FP Aluminium	660.323°C	1.1mK
FP Silver	961.78°C	2.0mK

Temperature

The latest schedule can be found on the Isotech website or at www.ukas.org

Training

Our training course, "From Industry to ITS-90" has been attended by several hundred delegates at venues across the world. Many more have completed the content via our E-Learning system. We also provide specialist courses relating to the use of Primary Standards

http://www.isotech.co.uk/training.html

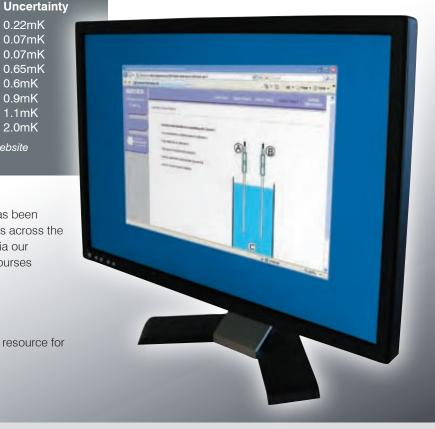
Journal of Thermometry

Published over ten years this remains a valuable resource for temperature metrologists.

http://www.isotech.co.uk/journal.html



http://www.isotech.co.uk/lab







▼ The Source for Calibration Professionals

Telephone: +44 (0)1704 543830 Fax: +44 (0)1704 544799 Email: info@isotech.co.uk

Isothermal Technology Limited Pine Grove, Southport, Merseyside PR9 9AG England

www.isotech.co.uk

