

INVERTER FOR SERVOPUMP HYBRID INJECTION MACHINES









Gefran, With forty years of experience, Gefran is the world's leading designer and producer of solutions for measuring, controlling, and driving industrial production processes.

We have branches in 14 countries and a network of over 80 worldwide distributors.

QUALITY AND TECHNOLOGY

Gefran components are a **concentration of technology**, the result of constant research and of **cooperation with major research centers**.

This makes Gefran synonymous with quality and expertise in the design and production of:

- sensors for measuring main variables such as temperature, pressure, position and force
- state-of-the-art components and solutions for indication and control, satisfying demands for optimization of processes and intelligent management of energy consumption
- automation platforms of various complexities
- **electronic drives and electric motors** in AC and DC for all industrial automation, HVAC, water treatment and lift needs.

Gefran's know-how and experience guarantee continuity and tangible solutions.

SERVICES

A team of Gefran experts works with each customer to select the ideal product for its application and to help install and configure devices (technohelp@gefran.com).

Gefran offers a wide range of courses at different levels for the technical-commercial study of its product as well as specific courses *on demand*.



APPLICATIONS







INJECTION

PLASTIC GRANULES

CLAMPING



PLASTIC PIPES

APPLICATION ORIENTED

Gefran forms partnerships with its customers to find the best way to optimize and boost the performance of applications.

For Gefran, plastics is a passion. Founded as a producer of electronic devices to control industrial process variables, Gefran entered the plastics processing market **40 years ago,** developing and delivering technological solutions for industrial processes.

This experience has given Gefran complete knowledge of the market's needs, making it a reliable and effective partner for plastics OEMs and end users.

HYBRID INJECTION MOLDING MACHINE WITH SERVOPUMP

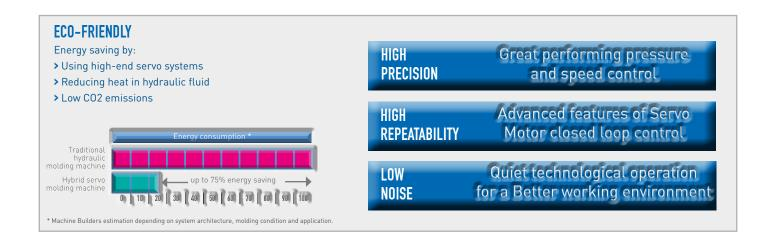
Hybrid injection molding machines are a perfect combination of hydraulic system and AC servo drive technology.

Gefran's ADP200 is the right solution for servopump control, providing precise pressure and flow control and avoiding the energy waste typical of traditional hydraulic systems.

Oil flow and pressure can be set exactly as required by the machine, rather than at higher levels, without discharging oil as in conventional hydraulic machines

The ADP200 high-performance drive is perfectly in line with the innovative "green manufacturing" design of injection molding machines, creating real added value for customers in terms of energy efficiency and higher mold quality.

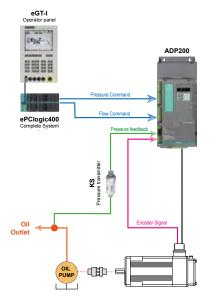
Gefran's specific PID algorithm manages both single servopump systems and multi-pump machines and covers a wide range of applications.

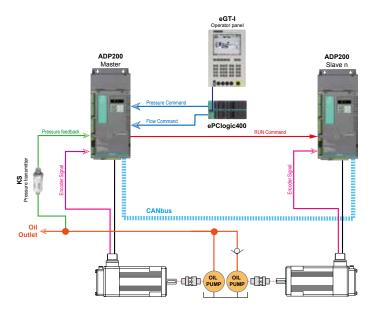


ADP200 has a built-in dedicated PID function for efficient and high performing pump control both for single and multi pump machines:

SINGLE HYDRAULIC PUMP CONTROL

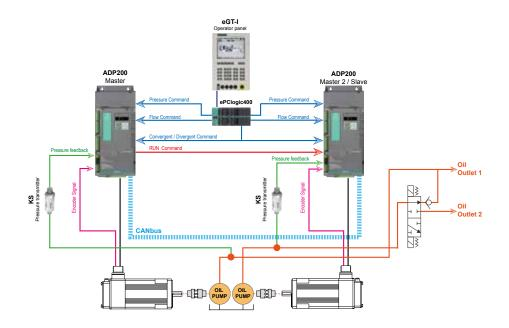
MULTI HYDRAULIC PUMP CONTROL: CONVERGENT SYSTEM







MULTI HYDRAULIC PUMP CONTROL: CONVERGENT & DIVERGENT SYSTEM



DESCRIPTION



The new ADP200 inverter series represents an innovative concept in drive technology, the result of constant technological research and the know-how in plastics applications that the Gefran Group has acquired by working side by side with major sector players.

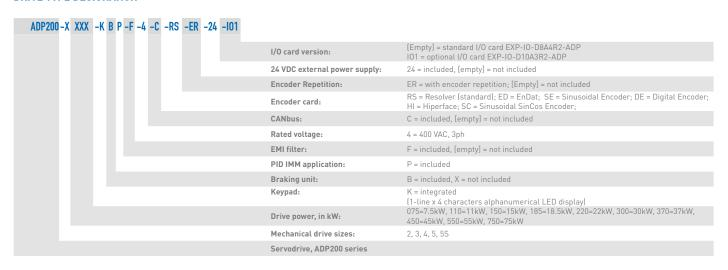
This new series has been engineered and developed to satisfy the real needs of plastics machine manufacturers and to provide them the best and most economically competitive innovations on international markets.

Based on full mechanical modularity, a powerful and "fully open" programming platform, and a specific PID algorithm for injection molding machine servo-pump control, the ADP200 offers completely flexible integration and high performance for plastics applications.

POWER RANGE

Models	Power (kW)								
	7.5	11	15	18.5	22	30	37	45	55
ADP200	Size 2		Size 3		Size 4		Sizes 5 and 5S		

DRIVE TYPE DESIGNATION



WEIGHTS AND DIMENSIONS

Sizes	Dimensions: Wid	th x Height x Depth	Weight		
	mm	inches	kg	lbs	
ADP200-2	162 x 396 x 159	6.38 x 15.59 x 6.26	7.8	17.2	
ADP200-3	235 x 401 x 179.4	9.25 x 15.79 x 7.06	10.5	23.5	
ADP200-4	267.6 x 616 x 276	10.53 x 24.25 x 10.87	32	70.6	
ADP200-5550	311 x 767 x 331.4	12.2 x 30.2 x 13.05	60	132.3	
ADP200-5750	311 x 784 x 332.8	12.2 x 30.8 x 13.1	60	132.3	
ADP200-5S	300 x 630 x 332	11.8 x 24.8 x 13.07	42	92.6	

GENERAL CHARACTERISTICS

Power supply	3 x 230-400 -480 VAC, -15% +10%, 50/60 Hz, ±5%
Motor type	Synchronous
Connection to TT and TN networks	yes
Power ratings	7.5 75kW (10100 Hp)
Maximum output voltage	0.98 x Vin
Max Switching frequency	8 kHz
Maximum output frequency f2	300Hz
Control mode	Vector control with feedback (Encoder expansion card mandatory) Precision Speed control accuracy ^[1] : ±0.01% motor speed rating Control Range: 1:1500
EMI Filter	Integrated in -F models (EN61800-3 category C2 and C3)
Choke [2]	DC side choke integrated in ADP200-43005750 models. AC side external choke mandatory in ADP200-5S550 and ADP200-5S750 models.
IGBT braking unit	Integrated with external resistor (except ADP200-5750 model), braking torque 150% max
Programming SW	GF-eXpress
PLC	PLC with advanced IEC61131-3 programming environment
Integrated keypad	1-line x 4-character alphanumerical LED display
Serial communication	RS485 serial line (Modbus RTU)
Fieldbus management	CANopen® (ADP200 version -C)

- [1] Speed control accuracy may vary depending on motor type and installation condition.
- (2) For use and connection of available AC and DC external optional choke, refer to the instruction manual.

	Motor protection	Compatibility with KTY, PTC or Klixon					
	'						
2	Ground leakage current	Setting via parameter					
tion	Overload Ability	170% x In (for 60 sec.), 200% x In (for 3 sec)					
Protections	Voltage protection	Overvoltage threshold: 820Vdc Undervoltage threshold: 225 Vdc (@ 230 Vac), 391 Vdc (@ 400 Vac), 450 Vdc (@ 460 Vac), 470 Vdc (@ 480 Vac)					
	Mains Input Over-Voltage	Varistor					
	Over-temperature	Built in temperature sensor					
	Port for SD card	yes					
Other	Functions	 Self-tuning rotational and stand still of speed-current-flux regulators and motor data identification Torque control Simplified Start-up menu Motor, Drive and Braking resistor I2t thermal protection Multispeed function (16 programmable preset) 4 independent programmable Multi-ramp with jerks Jog function Droop function Droop function Double motor parameters setting Variable switching frequency Motor temperature monitoring Advanced programming via MDPLC tool (IEC 61131-3 standard environment) PID function block for injection molding machine application Flow and pressure limit control Adaptive Feedforward Automatic switchover between closed-loop speed and pressure control Speed and pressure control loops tuning Pump Rotation direction identification Multipump convergent and divergent control 					
Je:	Immunity / emissions	In compliance with EN61800-3. Conducted emission C2 up to 11kW and C3 with "F" configuration. (External filter available for standard version, no filter inside).					
vironment conditions	Climatic conditions	EN60721-3-3					
on regit	Protection class	IP20					
Environmental conditions	Cooling system	Forced-air					
	Operating temperature	-1040°C (14°104°F), +40°C+50°C (+104 +122°F) with derating					
	Altitude	Max 2000 m (up to 1000 m without derating)					
Markings	C€	Complies with the EC Directive concerning low voltage equipment (Directives LVD 2014/35/EC, EMC 2014/30/EC)					

GENERAL CHARACTERISTICS

I/O CONFIGURATION

The ADP200 inverter features a new I/O card, as standard, specially developed to configure standard applications and to limit costs; optional card can be supplied on request for specific requirements:

> STANDARD: EXP-IO-D8A4R2-ADP

- 1 enable input (Enable);
- 6 digital inputs (DI);
- 2 digital outputs (DO);
- 3 differential analog inputs (AI):
 - 1 for pressure sensor:

Voltage: 0...10 V or 0.1...10.1 V (3 wires) Current: 0...20 mA or 4...20mA (2 wires)

- 2 for flow/pressure references or general purpose:

Voltage: +/- 10 V

Current: 0...20 mA or 4...20 mA

• 1 analog output (A0):

Voltage: 0...10 V

Current: 0...20 mA or 4...20mA

- 2 relay outputs (RO);
- 1 motor protection input (compatible with PTC, KTY, Klixon).

> OPTIONAL CARD: EXP-IO-D10A3R2-ADP

- 1 enable input (Enable);
- 8 digital inputs (DI):
- 3 differential analog inputs (AI);
- 2 digital outputs (DO);
- 2 relay outputs (RO);
- 1 motor protection input (compatible with PTC, KTY, Klixon).



ple to save and load data and configura-

ENCODER CONFIGURATION

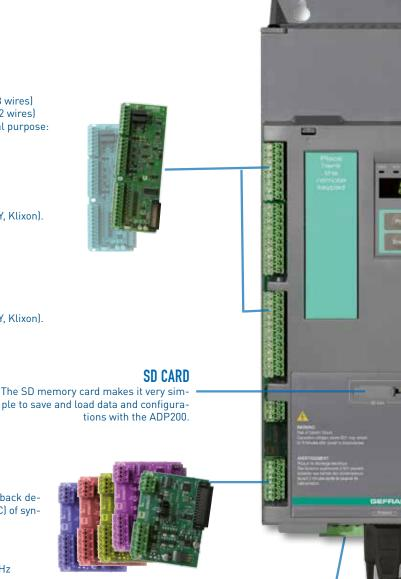
The ADP200 interfaces with all main feedback devices for field-oriented vector control (FOC) of synchronous motors:

> STANDARD: EXP-RES-I1-ADP

- Resolver
- Excitation Frequency: from 2.0 to 10 kHz
- Transformation ratio: from 0.1 to 1.0

> OPTIONAL CARDS*:

- EXP-RES-I1R1-ADP, Resolver + Repeat
- EXP-DE-I1R1F2-ADL, Incremental Digital encoder + Repeat + 2 Freeze
- EXP-SE-I1R1F2-ADL, Incremental Sinusoidal encoder + Repeat + 2 Freeze
- EXP-SESC-I1R1F2-ADL, Incremental Sinusoidal + SinCos encoder + Repeat + 2 Freeze.
- EXP-EN/SSI-I1R1F2-ADL, Incremental Sinusoidal + Abso¬lute EnDat/SSI encoder + Repeat + 2 Freeze
- EXP-HIP-I1R1F2-ADL, Incremental Sinusoidal + Hiperface encoder + Repeat + 2 Freeze.



OPTIONAL 24 VDC

External power supply

^{*} Specify desired drive configuration if it is different than standard drive configuration.



· · · · · · · · · · · · · · · · · · ·							
Size	Build-in EMI Filter	Choke	Internal BU				
2		External					
3		optional	Integrated from 7.5 to 55 kW (75 kW external)				
4	Integrated on -F models	Integrated DC					
5	-i illouets	choke					
5 S		External mandatory	Integrated				



Site 3: 15 to 11 km

.4

Site 1: 30 12 1/2 12 14

INTEGRATED KEYPAD

ADP200

The integrated programming keypad provide fast programming and immediate start-up.



The optional programming keypad with full display of parameters and variables in multiple languages, makes the ADP200 extremely intuitive and easy to use. $\frac{1}{2} \frac{1}{2} \frac{1}{2}$

It has a strip of magnetic material on the back for attachment to the front of the drive or other metal surface (e.g. door of the electrical panel).

The keypad can be used remotely. Up to 5 sets of parameters can be saved with the keypad and sent to other drives.

FIELDBUS

The ADP200 integrates CAN fieldbus communication (in –C version). This feature is particularly useful for multi-pump control for master-slave interaction.

CANopen

SERIAL COMMUNICATION

The ADP200 integrates a standard RS485 serial line with Modbus RTU protocol, for peer-to-peer or multidrop connections (with OPT-RS485-ADP).

Modbus

INPUT / OUTPUT DATA

The combinations of motor power ratings and inverters listed in the table shows the use of motors in which the voltage rating is equal to that of the mains power.

For motors with different voltage ratings the inverter must be chosen according to the current rating of the motor.

The combinations listed in the table thus show the current that can be delivered by the drive during continuous operation and overload conditions, according to the mains voltage.

The same engineering criteria apply for operations with additional derating factors (see drive instruction manual).

	Input data				Output data								
Sizes	In AC input current for continuous operation [Arms]		Inverter output		Pn mot nended Synd ating, fsw =			l2N d output cui nchronous i					
	@ 231	0 Vac	@ 40	0 Vac	@ 48	0 Vac		@ 230 Vac	@ 400 Vac	@ 460 Vac	@ 230 Vac	@ 400 Vac	@ 460 Vac
	Without input choke	With input choke ⁽¹⁾	Without input choke	With input choke ^[1]	Without input choke	With input choke ⁽¹⁾	[KVA]	[kW]	[kW]	[Hp]	[A]	[A]	[A]
2075	24	20	24	20	21	19	13	4	7.5	10	18.5	18.5	16.7
2110	28	24	28	25	25	24	15	5.5	11	15	22	22	19.8
3150	40	34	40	35	35	33	22	7.5	15	20	32	32	28.8
3185	48	42	48	44	43	41	27	9	18.5	25	39	39	35.1
3220	51	45	51	47	46	44	29	11	22	30	42	42	37.8
4300	64	-	65	-	61	-	42	15	30	40	60	60	54
4370	79	-	80	-	75	-	52	18.5	37	50	75	75	67.5
4450	96	-	99	-	93	-	62	22.0	45	60	90	90	81
5550	112	-	116	-	109	-	73	30	55	75	105	105	94
5750	158	-	161	-	148	-	104	37	75	100	150	150	135
5S550 (2)	-	113	-	120	-	114	73	30	55	75	105	105	94
5S570 ⁽²⁾	-	158	-	161	-	148	104	37	75	100	150	150	135

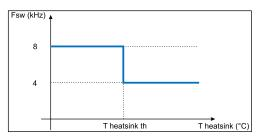
⁽¹⁾ ADP200-4300 ... 5750 models have DC side choke integrated. For use and connection of available external optional chokes, refer to the instruction manual. (2) ADP200-5S550 and 5S750 models: AC input external choke is mandatory.

Sizes	Switching frequency fsw (4)		Reduction factor			
	Max [kHz]	Default [kHz]	Kt ^[1]	Kalt ^[2]	Kv ⁽³⁾	
2075	8	4	0.9	1.2	0.9	
2110	8	4	0.9	1.2	0.9	
3150	8	4	0.9	1.2	0.9	
3185	8	4	0.9	1.2	0.9	
3220	8	4	0.9	1.2	0.9	
4300	8	4	0.9	1.2	0.9	
4370	8	4	0.9	1.2	0.9	
4450	8	4	0.9	1.2	0.9	
5550-58550	8	4	0.9	1.2	0.9	
5750-58570	8	4	0.9	1.2	0.9	

⁽¹⁾ Kt: Derating factor with an ambient temperature of 50°C (1% every °C above 40°C).

Derating values for switching frequency

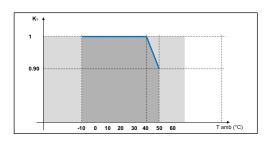
In dynamic mode, the switching frequency is modified according to the temperature of the drive (measured on the heat sink), as shown in the figure below.



Ambient temperature reduction factor

Function not allowed

Range of ambient temperatures allowed



⁽²⁾ Kalt: Derating factor for installation at altitudes above 1000 meters a.s.l. Value to be applied = 1.2% each 100 m increase above 1000 m (up to a maximum of 3000 m).

For example: Altitude 2000 m, Kalt = 1.2% * 10 = 12% derating; In derated = 100 - ((12*100)/100) = 88 % In.

⁽³⁾ Kv : Derating factor for mains voltage at 460Vac.

⁽⁴⁾The switching frequency is set by default to a fixed value. The dynamic switching frequency can be set by parameter.

DRIVE MODELS & CODES

SUPPLY 3 X 400VAC

- Internal led keypad
- Integrated CANBus
- Integrated Resolver card
- Optional programming Keypad
- Standards card on board:
- > I/O = 6DI + Enable)+ 2DO +3AI + 1AO + 2RO + 1 motor protection.
- > Transducer = Resolver



Cod.	Model	Pn@ 400 Vac Sync. motor	Configuration
S9ADP01	ADP200-2075-KBP-4-C-RS	7.5 kW	Internal Braking Unit – Without EMI filter
S9ADP02	ADP200-2110-KBP-4-C-RS	11 kW	Internal Braking Unit – Without EMI filter
S9ADP03	ADP200-3150-KBP-4-C-RS	15 kW	Internal Braking Unit – Without EMI filter
S9ADP04	ADP200-3185-KBP-4-C-RS	18.5 kW	Internal Braking Unit – Without EMI filter
S9ADP05	ADP200-3220-KBP-4-C-RS	22 kW	Internal Braking Unit – Without EMI filter
S9ADP06	ADP200-4300-KBP-4-C-RS	30 kW	Internal Braking Unit – Without EMI filter - Integrated DC choke
S9ADP07	ADP200-4370-KBP-4-C-RS	37 kW	Internal Braking Unit – Without EMI filter - Integrated DC choke
S9ADP08	ADP200-4450-KBP-4-C-RS	45 kW	Internal Braking Unit – Without EMI filter - Integrated DC choke
S9ADP09	ADP200-5550-KBP-4-C-RS	55 kW	Internal Braking Unit – Without EMI filter - Integrated DC choke
S9ADP10	ADP200-5750-KXP-4-C-RS	75 kW	Without EMI filter - Integrated DC choke
S9ADP22	ADP200-5S550-KBP-4-C-RS	55 kW	Internal Braking Unit – Without EMI filter - Compact size
S9ADP21	ADP200-5S750-KBP-4-C-RS	75 kW	Internal Braking Unit - Without EMI filter - Compact size
S9ADP11	ADP200-2075-KBP-F-4-C-RS	7.5 kW	Internal Braking Unit – EMI filter Integrated
S9ADP12	ADP200-2110-KBP-F-4-C-RS	11 kW	Internal Braking Unit – EMI filter Integrated
S9ADP13	ADP200-3150-KBP-F-4-C-RS	15 kW	Internal Braking Unit – EMI filter Integrated
S9ADP14	ADP200-3185-KBP-F-4-C-RS	18.5 kW	Internal Braking Unit – EMI filter Integrated
S9ADP15	ADP200-3220-KBP-F-4-C-RS	22 kW	Internal Braking Unit – EMI filter Integrated
S9ADP16	ADP200-4300-KBP-F-4-C-RS	30 kW	Internal Braking Unit – EMI filter Integrated - Integrated DC choke
S9ADP17	ADP200-4370-KBP-F-4-C-RS	37 kW	Internal Braking Unit – EMI filter Integrated - Integrated DC choke
S9ADP18	ADP200-4450-KBP-F-4-C-RS	45 kW	Internal Braking Unit – EMI filter Integrated - Integrated DC choke
S9ADP19	ADP200-5550-KBP-F-4-C-RS	55 kW	Internal Braking Unit – EMI filter Integrated - Integrated DC choke
S9ADP20	ADP200-5750-KXP-F-4-C-RS	75 kW	EMI filter Integrated - Integrated DC choke
S9ADP23	ADP200-5S550-KBP-F-4-C-RS	55 kW	Internal Braking Unit – EMI filter Integrated - Compact size
S9ADP24	ADP200-5S750-KBP-F-4-C-RS	75 kW	Internal Braking Unit – EMI filter Integrated - Compact size



OPTIONS AND ACCESSORIES

Models	Note	Dimensions: WxHxd mm [inches]	Weight kg [lbs]
--------	------	----------------------------------	--------------------

AC INPUT CHOKE *



LR3y-2075	AC input choke for 7.5kW	150 [5.9] x 155 [6.1] x 79 [3.1]	4.9 [10.8]
LR3y-3110	AC input choke for 11kW	150 [5.9] x 155 [6.1] x 79 [3.1]	5 [11]
LR3y-3150	AC input choke for 15kW	150 [5.9] x 169 [6.7] x 85 [3.3]	5.5 [12.1]
LR3-022	AC input choke for 18.5kW - 22kW	180 [7.1] x 182 [7.2] x 130 [5.1]	7.8 [17.2]
LR3-055	AC input choke for 5S550 model	180 [7.1] x 185 [7.3] x 180 [7.1]	12 [26.5]
LR3-090	AC input choke for 5S750 model	300 [11.8] x 265 [10.4] x 205 [8.1]	30 [66.1]

Note: ADP200-4300 ... 5750 have integrated DC choke.

BRAKING RESISTOR *



SRF 600 T 68R	Braking resistor for 7.5kW	320 [12.6] x 27 [1.06] x 36 [1.42]	0.65 [1.4]
SRF 600 T 40R	Braking resistor for 11kW	320 [12.6] x 27 [1.06] x 36 [1.42]	0.65 [1.4]
SRF 600 T 26R	Braking resistor for 15kW	300 [11.8] x 30 [1.18] x 35 [1.38]	0.65 [1.4]
SRF 600 T 18R	Braking resistor for 18.5kW - 22kW	320 [12.6] x 27 [1.06] x 35 [1.38]	0.65 [1.4]
SRF 1K0 T 12R	Braking resistor for 30kW - 37kW	320 [12.6] x 100 [3.93] x 30 [1.18]	2.35 [5.2]
SRF 1K0 T 10R	Braking resistor for 45kW	320 [12.6] x 100 [3.93] x 30 [1.18]	2.35 [5.2]
SRF 1K0 T 8R	Braking resistor for 55kW - 75kW	320 [12.6] x 100 [3.93] x 30 [1.18]	2.35 [5.2]

EXTERNAL EMI FILTER *



EMI FTF-480-16	External EMI filter for 7.5kW	250 [9.84] x 45 [1.77] x 70 [2.76]	0.8 [1.8]
EMI FTF 480-30	External EMI filter for 11kW - 15kW	270 [10.63] x 50 [1.97] x 85 [3.35]	1 [2.2]
EMI FTF 480-42	External EMI filter for 18.5kW - 22kW	310 [12.20] x 50 [1.97] x 85 [3.35]	1.3 [2.9]
EMI FTF-480-55	External EMI filter for 30kW	250 [9.84] x 90 [3.54] x 85 [3.35]	1.9 [4.2]
EMI FTF-480-75	External EMI filter for 37kW	270 [10.63] x 80 [3.15] x 135 [5.31]	2.6 [5.7]
EMI FTF-480-100	External EMI filter for 45kW - 55kW	270 [10.63] x 90 [3.54] x 150 [5.91]	3 [6.6]
EMI FTF-480-130	External EMI filter for 75kW	270 [10.63] x 90 [3.54] x 150 [5.91]	3.6 [7.9]

 $^{(*) \} These \ options \ are \ specific \ for \ Injection \ Molding \ Machine \ application, for \ other \ application \ refer \ to \ Gefran \ Commercial \ Department.$

Models	Note

I/O CARDS



EXP-IO-D10A3R2-ADP	8DI + Enable + 2DO + 3AI + 2RO + 1 motor protection
EXP-IO-D8A4R2-ADP	6DI + Enable + 2DO + 3AI + 1AO + 2RO + 1 motor protection

Models	Note
--------	------

ENCODER CARDS



EXP-RES-I1-ADP	Resolver
EXP-RES-I1R1-ADP	Resolver + Repeat
EXP-DE-I1R1F2-ADL	Incremental Digital encoder + Repeat + 2 Freeze
EXP-SE-I1R1F2-ADL	Incremental Sinusoidal encoder + Repeat + 2 Freeze
EXP-SESC-I1R1F2-ADL	Incremental Sinusoidal + SinCos encoder + Repeat + 2 Freeze.
EXP-EN/SSI-I1R1F2-AD	Incremental Sinusoidal + Abso-lute EnDat/SSI encoder + Repeat + 2 Freeze
EXP-HIP-I1R1F2-AD	Incremental Sinusoidal + Hiperface encoder + Repeat + 2 Freeze

Models	Note
--------	------

VARIOUS



Kit power shield size 2	Power cable shielding kit for size 2
Kit power shield size 3	Power cable shielding kit for size 3
Kit power shield size 4	Power cable shielding kit for size 4
Kit power shield size 5	Power cable shielding kit for size 5



Braking unit for 230Vac...480Vac lines. In= 50Arms, UL mark.

Dimensions WxHxd: 149 mm (5.87") x 318 mm (12.52") x 216 mm (8.50").

Weight: 6 kg [13.2 lbs]



PCI COM

USB-RS232 1.0M Cable Converter

Kit RS485 - PCI-COM
Universal kit for RS485 serial line (PCI COM + connection cables)

Shielded cable for PCI 485
RS-485 serial interface cable (L = 4.5 m)

OPT-RS485-ADP
Optoisolator for RS485 for Multidrop connections



KB-ADV100 Optional programming Alphanumeric keypad (5 line x 21 character display)

Universal RS-232 / RS-485 serial interface



KIT KEY SD-CARD Adapter for SD card (data loading memory)



Cable Converter USB-RS232 (L = 1.0 m)

SOFTWARE

GF-eXpress PROGRAMMING SOFTWARE

Applications

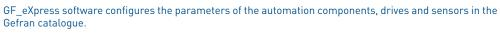
- > Configuring parameters of Gefran devices (Instruments, Drives, Sensors)
- > Tuning control parameters with on-line tests and trends
- > Managing parameter archive for multiple configuration.

Features

- > Guided product selection
- > Multiple languages
- > Creation and storage of recipes
- > Oscilloscope

- > Simplified settings
- > Parameter printout
- > Network autoscan



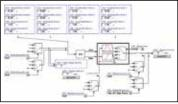


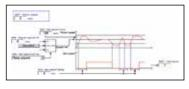
The graphic interface makes selecting and configuring parameters easy and intuitive. Devices are grouped according to product type and functions.

Products are searched by means of a context search and a display of product photos.

This provides a single device library for all Gefran products.

Complete configuration information for every device is given in XML format to facilitate expansion of the catalogue and parameters.



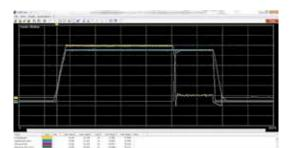


SOFTSCOPE

SoftScope is a software oscilloscope with synchronous sampling (buffered with a minimum sampling time of 1ms).

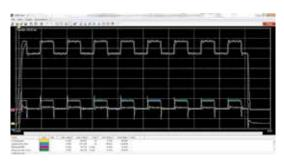
With SoftScope, the user can easily and quickly display a number of specific variables, such as commissioning variables, variables for testing performance levels achieved or for tuning control loops, etc.

SoftScope can be used to define the following parameters:



Softscope Acquisition during injection

- > Trigger conditions (e.g. climbing leading edge of a specific sig-
- > Recording quality (a multiple of the basic clock at 1ms)
- > Recording duration period
- > System sizes to be recorded.



Example of Pressure Tuning

APPLICATION PID FOR INJECTION MOLDING MACHINE

Applications

ADP200 has a Built-in PID function for both flow and pressure limit control. This SW has been especially optimized for the requirements of the injection molding machine with single and multi servopump.

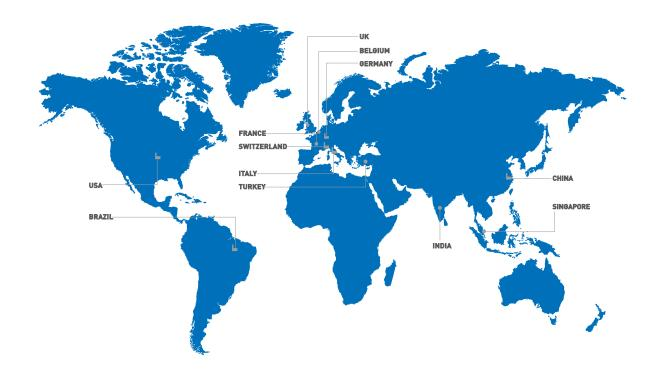
The control needs as input the Pressure feedback measured from external sensor, the pressure reference and the speed reference. These information are processed to meet typical pattern of the flow (speed) and pressure references during a complete machine cycle.

Features

- > Flow and pressure limit control
- > Single pump control
- > Multi pump convergent control
- > Multipump divergent/convergent control



NOTE	O	
O		



GEFRAN DEUTSCHLAND GmbH

Philipp-Reis-Straße 9a D-63500 Seligenstadt Ph. +49 (0) 61828090 Fax +49 (0) 6182809222 vertrieb@gefran.de

SIEI AREG - GERMANY

Gottlieb-Daimler Strasse 17/3 D-74385 Pleidelsheim Ph. +49 (0) 7144 897360 Fax +49 (0) 7144 8973697 info@sieiareg.de

SENSORMATE AG

Steigweg 8, CH-8355 Aadorf, Switzerland Ph. +41(0)52-2421818 Fax +41(0)52-3661884 http://www.sensormate.ch

GEFRAN FRANCE SA

4, rue Jean Desparmet BP 8237 69355 LYON Cedex 08 Ph. +33 (0) 478770300 Fax +33 (0) 478770320 commercial@gefran.fr

GEFRAN BENELUX NV

ENA 23 Zone 3, nr. 3910 Lammerdries-Zuid 14A B-2250 OLEN Ph. +32 (0) 14248181 Fax +32 (0) 14248180 info@gefran.be

GEFRAN UK Ltd

Unit 7 Brook Business Centre 54a Cowley Mill Road Uxbridge UB8 2FX Ph. +44 (0) 8452 604555 Fax +44 (0) 8452 604556 sales@gefran.co.uk

GEFRAN MIDDLE EAST ELEKTRIK VE ELEKTRONIK San. ve Tic. Ltd. Sti

Yesilkoy Mah. Ataturk Cad. No: 12/1 B1 Blok K:12 D: 389 Bakirkoy /Istanbul TURKIYE Ph. +90212 465 91 21 Fax +90212 465 91 22

GEFRAN SIEI Drives Technology Co., Ltd

No. 1285, Beihe Road, Jiading District, Shanghai, China 201807 Ph. +86 21 69169898 Fax +86 21 69169333 info@gefran.com.cn

GEFRAN SIEI - ASIA

31 Ubi Road 1 #02-07, Aztech Building, Singapore 408694 Ph. +65 6 8418300 Fax +65 6 7428300 info@gefran.com.sq

GEFRAN INDIA

Survey No. 191/A/1, Chinchwad Station Road, Chinchwad, Pune-411033, Maharashtra Ph. +91 20 6614 6500 Fax +91 20 6614 6501 gefran.india@gefran.in

GEFRAN Inc.

8 Lowell Avenue WINCHESTER - MA 01890 Toll Free 1-888-888-4474 Fax +1 (781) 7291468 info.us@gefran.com

GEFRAN BRASIL ELETROELETRÔNICA

Avenida Dr. Altino Arantes, 377 Vila Clementino 04042-032 SÂO PAULO - SP Ph. +55 (0) 1155851133 Fax +55 (0) 1132974012 comercial@gefran.com.br

GEFRAN HEADQUARTER

Via Sebina, 74 25050 PROVAGLIO D'ISEO (BS) ITALY Ph. +39 03098881 Fax +39 0309839063

Drive & Motion Control Unit

Via Carducci, 24 21040 GERENZANO (VA) ITALY Ph. +39 02967601 Fax +39 029682653 info.motion@gefran.com Technical Assistance: technohelp@gefran.com Customer Service

motioncustomer@gefran.com Ph. +39 02 96760500 Fax +39 02 96760278







www.gefran.com



You know we are there